

New Iranian Espionage Campaign By "Siamesekitten" - Lyceum





© All rights reserved to ClearSky Cyber Security ltd. 2021 www.clearskysec.com



Contents

Executive Summary
Attack Tools5
MITRE ATT&CK Categories6
Analyzing the Attack7
TTPs7
Social Engineering7
Lure Files10
Milan Backdoor14
Shark Backdoor
DanBot RAT23
Attack Infrastructure
Indicators of Compromise27
Hashes27
Domains

www.clearskysec.com

TLP:WHITE

Introduction

Executive Summary

At the beginning of May 2021, we detected the first attack by Siamesekitten on an IT company in Israel. Siamesekitten (also named Lyceum/Hexane) is an Iranian APT group active in the Middle east and in Africa that is active in launching supply chain attacks. To this end Siamesekitten established a large infrastructure that enabled them to impersonate the company and their HR personnel. We believe that this infrastructure was built to lure IT experts and penetrate their computers to gain accesses to the company's clients.

In July 2021, we detected a second wave of similar attacks against additional companies in Israel. In this wave, Siamesekitten upgraded their backdoor malware to a new version called "Shark" and it replaced the old version of their malware called "Milan". Details of both versions are included in our report.

This report summarizes our findings regarding the latest Siamesekitten attacks and reviews the attack patterns and malware used in this campaign.

We believe that during the past several months Siamesekitten APT has been trying to penetrate into many Israeli organizations, using supply chain tools.

The attack sequence of Siamesekitten's attacks that was uncovered by our researchers includes the following phases:

- 1. Identifying the potential victim (employee).
- 2. Identifying the human resources department employee who may be impersonated.
- 3. Establishing a phishing website that impersonates the targeted organization.
- 4. Creating lure files compatible with the impersonated organization.
- 5. Setting up a fraudulent profile on LinkedIn, impersonating the mentioned HR department employee.
- 6. Contacting potential victims with an "alluring" job offer, detailing a position in the impersonated organization
- 7. Sending the victim to a phishing website with a lure file.
- 8. The Milan backdoor malware infects the computer or server after one or more lure files are downloaded. As a result, a connection is established between the infected machine and the C&C server using DNS and HTTPS.
- 9. The DanBot RAT is downloaded to the infected system.



10. Through the infected machine, the group gathers data, conducts espionage, and attempts to spread within the network.

The Iranian attack group Siamesekitten (also named Lyceum/Hexane) has been active since 2018¹. In the past, the group has mainly targeted oil, gas, and telecom companies. In 2018, the group primarily attacked several African countries, and in 2019, they began attacking Middle Eastern ² countries as well. In the first quarter of 2021 the group focused on attacks in Tunisia³.

According to research conducted by Dragos researchers, the group establishes a foothold on the machines they infect to facilitate continued activities on the network. Additionally, Dragos stated that the group primarily employs lure documents as an initial attack vector. Several security companies were able to detect a partial resemblance between Siamesekitten's activities and activities conducted by two other Iranian groups – APT33 and APT34. After establishing persistence on the infected machine, the group uses DanBot, a Remote Access Trojan (RAT) that enables downloading and uploading files from and to the C&C server.

This campaign is similar to the North Korean "job seekers" campaign, employing what has become a widely used attack vector in recent years - impersonation. Many attack groups are executing this type of campaign, such as the North Korean Lazarus campaign we exposed in the summer of 2020 (Dream Job) and the Iranian OilRig campaign (APT34) that targeted Middle Eastern victims in the first quarter of 2021.

The group offers the potential victim an "alluring" job offer in a known company that they are impersonating. The victim will be referred to a website hosted on the impersonating server, where they will find details concerning jobs in Israel, France, and the UK. The website also presents two lure files – an Excel file that unloads the backdoor using a malicious Macro, and an executable that unloads the same backdoor onto the machine. After unloading the backdoor, a connection is established between the infected machine and the C&C server, which will eventually lead to the download of a RAT to the victim's computer. This dual infection is another development of the group's attack methods.

We believe that these attacks and their focus on IT and communication companies are intended to facilitate supply chain attacks on their clients. According to our assessment, the group's main goal is to conduct espionage and utilize the infected network to gain access to their clients' networks. As with other groups, it is possible that espionage and intelligence gathering are the first steps toward executing impersonation attacks targeting ransomware or wiper malware.

¹ dragos.com/threat/hexane/

² secureworks.com/blog/lyceum-takes-center-stage-in-middle-east-campaign

³ securelist.com/apt-trends-report-q1-2021/101967/

[©] All rights reserved to ClearSky Cyber Security ltd. 2021 info@clearskysec.com



Attack Tools

In the Siamesekitten campaign, we discovered several malicious files which the attackers used to gain initial access to infected computers. The tools and techniques are divided into three categories:

- 1. **Social engineering techniques** Siamesekitten used social engineering techniques to lure the potential victim into downloading malicious files:
 - a. Siamesekitten created fake profiles on social networks (mainly LinkedIn).
 - b. Siamesekitten created phishing sites impersonating the company that allegedly offers the alluring jobs.
- 2. Lure files Siamesekitten used two types of lure files that do the same thing download the group's malware to the machine:
 - a. **Excel file** that includes details concerning the various job offers that appeared on the impersonating website. A malicious, password protected Marco is embedded inside this excel, designed to download the malware onto the victim's machine.
 - b. A Portable Executable (PE) file that allegedly includes a 'catalog' of products used by the impersonated organization. After executing the file, the malware will be downloaded onto the machine.
- 3. Attack files and methods of communicating with the C&C server
 - a. Siamesekitten used a backdoor that was unloaded to the machine after the victim opened one of the lure files. Later, the DanBot RAT was downloaded to the machine, followed by the group's new "Shark" backdoor.
 - b. The malicious backdoor "Milan" that enables communications between the C&C server and the infected machine over DNS queries.
 - c. Communications over DNS Tunneling communications with the different C&C servers is conducted using DNS queries. We detected C&C server addresses hard coded to the files.

TLP:WHITE

d. RAT files – the DanBot RAT, used by the group for several years.



MITRE ATT&CK Categories

MITRE Phase	Techniques, Tools and Procedures	Title	MITRE ATT&CK			
Resource Development	Procedures	Siamesekitten establishes several servers for DNS Tunneling, and several servers for the fraudulent website	Acquire Infrastructure – T1583			
Initial Access	Techniques	Siamesekitten sends a spear phishing link to the victim via impersonated social media profile	Spear phishing Link – T1566.002			
	Tools	Siamesekitten uses a malicious office Macro written in Visual Basic to install the malware	Command and Scripting Interpreter: Visual Basic – T1059			
Execution	Tools	Siamesekitten uses CMD commands to gain a foothold	Command and Scripting Interpreter: Windows Command Shell – T1059.003			
	Tools	Siamesekitten uses malicious files (Excel and Portable Executable) to drop the malware	User Execution: Malicious File – T1204.002			
Persistence	Procedures	Scheduled Task	Scheduled Task - T1053.005			
Defense Evasion	Techniques	Siamesekitten encodes their data in Base64, and uses passwords for files and macros	Deobfuscate/Decode Files or Information – T1140			
Command and	Techniques	Siamesekitten uses DNS Tunneling to communicate with the malware	Application Layer Protocol: DNS – T107.004			
Control	Techniques	Siamesekitten encodes the data that is sent to the C2 based on their own protocol	Data Encoding: Non-Standard Encoding – T1132.002			

TLP:WHITE

The following table depicts the attack scenario using MITRE ATT&CK:



Analyzing the Attack

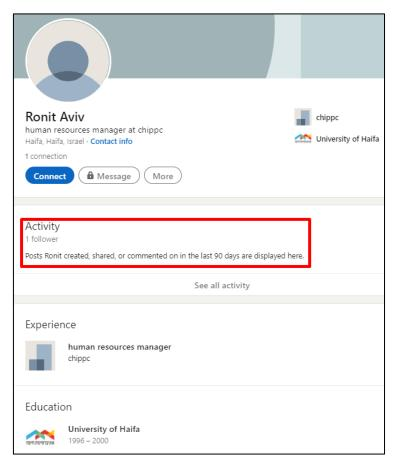
This chapter reviews the group's attack scenario in detail, beginning with initially contacting the victim through LinkedIn and ending with the final phase of the attack – unloading the RAT onto the victim's machine. Notably, this is a dual attack scenario, entailing two lure files that accompany the phishing website.

TTPs

Social Engineering

Approaching the Victim

The victim is contacted through social media. In this instance, the profile is impersonating a manager from ChipPc's HR department, an Israeli technology company. Conversing with the company corroborated that an HR manager with this name was employed in 2007. This indicates that the attackers thoroughly researched the subject of impersonation to generate a convincing social engineering array.



© All rights reserved to ClearSky Cyber Security ltd. 2021 info@clearskysec.com

TLP:WHITE



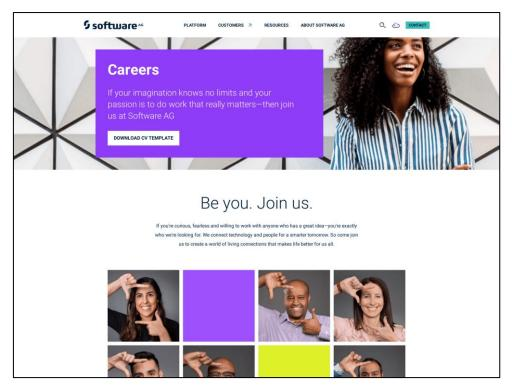
When the group contacts the victim, they use a fake profile to offer a significant position in the company's IT and technology fields. The victim is then directed to a website that is embedded with malware and is designed to impersonate the company's legitimate website.

Impersonating Websites

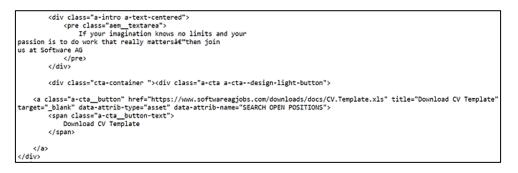
We estimate that the group is employing a focused social engineering format. We have detected two prominent websites over the past six months that we associate with this infrastructure:

Softwareagjob[.]com

The company Software AG is a large-scale German technology company. A website impersonating this company was continuously active during February. Throughout this attack, the group used the fake website to offer a position in the company.



The impersonating webpage included a link to an XLS lure document that allegedly provides a resume format:



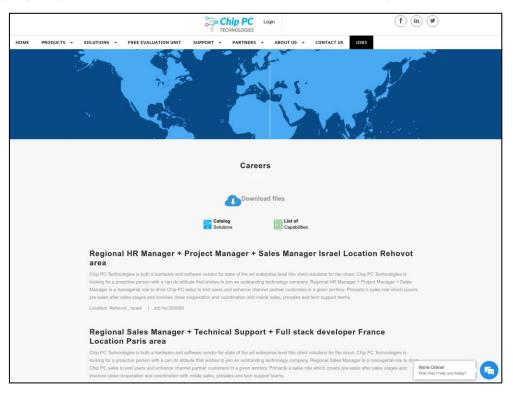




Jobschippc[.]com

This is the group's primary website as of the end of May 2021. The website impersonates ChipPc, the previously mentioned Israeli IT company, and exhibits the group's new dual attack scenario – using two lure documents simultaneously.

When the victim visits the website, they arrive at a page detailing three positions in the company: one position in Rehovot (a city in Israel), concerning project management, HR, and sales, and two additional positions in France and the United Kingdom (Paris and London respectively) concerning sales and development. In addition to reading the wording, the victim is requested to download two files that each refer to a different aspect of the job offer. The first file is an XLS that details the requirements for each of the offered positions, and the second is an executable that allegedly details the company's capabilities in various fields. The files will be elaborated upon below.



The website also seemingly offers a .docx file for download that is named "invitation.docx", but this segment is not operational at this point.



© All rights reserved to ClearSky Cyber Security ltd. 2021 info@clearskysec.com

TLP:WHITE



When examining the fake website's file server, it appears that the files were uploaded on May 18th, a day after they were generated. The website itself was already prepared on May 6th, several days before it went "live" on May 11th:

← → C		
Index of /chippc_files/		
Name	Last modified	<u>Siz</u>
Parent Directory	18-May-2021 11:51	
1234.jpg	06-May-2021 12:01	172
444497182412398	06-May-2021 17:25	256
Apr_02_2021_3_wmsliteapi.js.download	06-May-2021 17:25	20
Capabilities.xls	18-May-2021 10:46	1856
LXD2reflet.jpg	06-May-2021 17:25	156
MINIXS_slide.jpg	06-May-2021 17:25	372
MiniPCreflet.jpg	06-May-2021 17:25	204
Solutions.zip	18-May-2021 11:51	2320
ZEDPCreflet.jpg	06-May-2021 17:25	156
ad_status.js.download	06-May-2021 17:25	4
all_chippc_products2.jpg	06-May-2021 17:25	568
analytics.js.download	06-May-2021 17:25	52
banner hdpc_plus.jpg	06-May-2021 17:25	84

Lure Files

XLS File

The Excel file, named "Capabilities.xls", contains information concerning the different positions and their requirements. For example:

X 🛃 🤊	× (°± × -							Capabilit	ies.xls [Com;	atibility	Mode] - M	licrosoft E	xcel							
File	Home Inse	rt Page	Layout	Formulas	Data	Revie	w Vie	w Deve	loper											
Paste In	Cut Copy * Format Painter oard 5	Calibri B I I	• : U • :::: • Font	.1 • A	≡ A ≡	• = <mark>-</mark>	≫⊷ 建健		Text e & Center *	Gene S	ral % •	• •.0 .00 •.0 +.0	Condition	al Format • as Table Styles	t Cell • Styles •	Insert T	Delete Cells	Format	Σ Au Fill Q Cle	50
.4									А											В
1 Job Re	sponsibilitie	s																		
	c closely with								gline mana	gers to	understa	and and	implement	t policies	and proc	edures				
	note equality																			
	e with a range	and an address of the local division of the		and the second se			-													
	uit staff, which								, preparing	job ad	lverts, che	ecking ap	oplication	forms, sh	ortlisting	, interv	iewing	and sele	ecting	andidates
and the second s	e sure that pr	and the second second second					•												_	
	elop and impl		licies on is	sues like v	working	gconditio	ns, perf	ormance n	nanagemer	it, equ	al opportu	unities, o	disciplinary	/ procedu	ires and a	absence	mana	gement	_	
	are staff hand																		_	
	se on pay and			rissues, in	ncludin	gpromoti	on and I	penefits											_	
	ertake regular										100.00								_	
	age redundar										11-5-1								0	
	otiate with sta					nple, tra	te union	officials)	on issues r	elating	to pay an	a condit	tions, conti	racts and	redunda	ncy pac	ages		-	
	inister payrol rpret and advi				iras														-	
Contraction of the second second	elop HR plann				Increase	liata and	long tor	m staff ray											-	
15 • deve	200 HK plann	ing strate)	gies, which	consider	mmet	nate anu	iong-ter	m stan ret	quirements										-	
17																			-	
18																				
19																				
20																				
21																				
22																				
23																				
24																				
H 4 P H	Sheet1 Sale	s Manager	HR Te	chnical Supp	iort 🦯								•			1	1			

TLP:WHITE



X → 1) × (u × =				atibility Mode] - Microsoft E	ixcel	
File Home Inse Cut Paste Opy * Paste Format Painter Clipboard Fa	ert Page Layout Formulas Calibri \cdot 11 \cdot $A^* A^*$ B I $\underline{U} \cdot$ $\underline{H} \cdot$ $\underline{A} \cdot$ Font	ata Review Vie 三日日 彩· 王王王王 定章	금 Wrap Text 교 Merge & Center ~	General • \$ • % • 58 +38	Conditional Format Cell Formatting + as Table + Styles + Styles	E Autos Insert Delete Format Cells Σ Autos Celar
4			A			
1 Job Responsibilitie	5					
2 Description	พระที่สาวที่สาวที่มีครองสี่จะเป็นและเสียที่ได	ร้างและเกิดการแก่สำ	สุดเสียีถึงสู่ไหนองหมู	แรงสีมากเป็นไปการให้เราไ	ร้องมีและเสียงให้และเสียงจ	สมันธรรม
3 Provide pre-sales/a	after-sales technical support to cus	tomers				
4 Manage the end-to	end technical component of the	ale cycle, including p	product presentations	, demonstrations, evalu	uations, pilot deployments a	nd production implementations
5 Work with the Sale	s Manager and Inside Sales Manag	er to identify, train a	nd mentor customers	and channel partners	สารที่สารทุกการสารที่สารที่สารที่สารที่สารที่สารที่สารที่สารที่สารที่สารที่สารที่สารที่สารที่สารที่สารที่สารที่	Series and the state of the Series
6 Attend trade shows	s, conferences and marketing ever	ts as needed	120			
7 Develop strategic o	opportunities with customers and p	artners	and instandibushing and	szan (en witsene en	มีตระนั้น เป็น เป็น เป็น เป็น เป็น เป็น เป็น เป็	Strate and strate and the
8 Analyze and techni	cally support response to tenders					
9 Have in-depth know	wledge and experience with serve	r-based environmen	ts, virtualization and (loud, including Citrix, \	/Mware and Microsoft	
10 Have in-depth know	wledge and experience with Micro	soft Active Directory				
11						
12 Required Qualificat	tions					10000000000
13 Technical backgrou	nd in server-based environments,	virtualization and clo	oud and in managing o	omputer networks, inc	luding	
14 Network Infrastruct	ture – All TCP/IP network services	DNS, WINS, TCP/IP,	Routers, Switches)			
15 Experienced with A	Active Directory administration	กล่ายราชบาร์สามาจากก	Read All All And All All All All All All All All All Al			
16 Experienced with N	AS SQL Server Administration					
17 Terminal Servers -	ICA, RDP/RDS, VMView, VDI.					
18 MSCE or equal know	wledge					
19 At least 3 years exp	erience in IT administration/Train	ng/Tech Support				
20 Experience in work	ing with distributors and channel p	artners				
21 Team player						
22						
23						
24		-			141	

The Excel file was generated on May 17th, approximately six days after the fake website was created. The file is embedded with a malicious, password protected macro that provides a layer of defense from researchers, and its OLE data indicates editors named Fred and Jonathon. We were able to overcome the encryption and encoding. Once editing is enabled and the malicious macro is executed, a malicious backdoor named MsNpENg is extracted to several folders with the same name:



As seen in the source code, a scheduled task is generated to establish persistence on the targeted server. This is the familiar Siamesekitten scenario that they have been employing since 2018.

© All rights reserved to ClearSky Cyber Security ltd. 2021 info@clearskysec.com

TLP:WHITE



Executable File

This file is a new addition to the group's methods. The website contains a password protected ZIP archive (the password is the domain impersonating the legitimate company) as well as the Excel file. The archive contains three additional files:

- An executable named "companycatalog".
- A configuration file named "companycatalog.exe.config".
- A dynamic library that generates a scheduled task to execute the malware.

Solutions.zip					
File Commands Tools	Favorites Opti	ons Help			
		ا ش ا			8 🗐 🛄
Add Extract To	Test Vie	w Delete	Find Wizard	Info Vi	rusScan Comment SFX
↑ Solutions.zi	ip - ZIP archive, u	npacked size 2	2,901,067 bytes		
Name 🔺	Size	Packed	Туре	Modified	Password : www.jobschippc.com
Name 🔺	Size	Packed	Type File folder	Modified	Password : www.jobschippc.com
Name • · · · · · · · · · · · · · · · · · ·	Size	Packed 2,321,212		Modified 5/18/2021 12	Password : www.jobschippc.com
Name • · · · · · · · · · · · · · · · · · ·			File folder		

Notably, all three files must be extracted to successfully run the malware, as evident from the executable:

	<project sdk="Microsoft.NET.Sdk.WindowsDesktop"></project>
	<propertygroup></propertygroup>
	<assemblyname>CompanyCatalog</assemblyname>
	<generateassemblyinfo>False</generateassemblyinfo>
	<outputtype>WinExe</outputtype>
	<usewindowsforms>True</usewindowsforms>
	<targetframework>net20</targetframework>
	<propertygroup></propertygroup>
	<langversion>Preview</langversion>
	<allowunsafeblocks>True</allowunsafeblocks>
	<itemāroup></itemāroup>
	<reference include="Microsoft.Win32.TaskScheduler"></reference>
<1	Project>

Even though the malware seems like it was written in .NET, a closer inspection reveals that it was written in C++:

property	value
md5	E2919DEA773EB0796E46E126DBCE17B1
sha1	V94AA7417F388C61A2D63DDCBA6EFEC80C55F8555
sha256	846949FEEDA8726C0FB86D3CD32D3F3F53F6D2E6E3FCD6F893A76B882632B249
md5-without-overlay	wait
sha1-without-overlay	wait
sha256-without-overlay	wait
first-bytes-hex	4D 5A 90 00 03 00 00 00 04 00 00 0FF FF 00 00 B8 00 00 00 00 00 00 40 00 00 00 00 00 00
first-bytes-text	M Z @
file-size	987136 (bytes)
size-without-overlay	wait
entropy	6.667
imphash	wait
signature	Microsoft Visual C++ 8
entry-point	E8 C2 07 00 00 E9 5C FE FF FF 55 8B EC FF 75 08 E8 B7 F2 FF FF 59 5D C3 FF 25 CC B2 4B 00 8B
file-version	n/a
description	n/a
file-type	executable
cpu	32-bit
subsystem	GUI
compiler-stamp	0x60A371BA (Tue May 18 08:50:18 2021)
debugger-stamp	wait

© All rights reserved to ClearSky Cyber Security ltd. 2021 info@clearskysec.com





The configuration file's contents:

1	<pre><?xml version="1.0" encoding="utf-8"?></pre>
2	<pre>configuration></pre>
3	<pre><startup></startup></pre>
4	
5	<supportedruntime version="v2.0.50727"></supportedruntime>
6	<supportedruntime sku=".NETFramework,Version=v4.0" version="v4.0"></supportedruntime>
7	<supportedruntime sku=".NETFramework,Version=v4.5" version="v4.5"></supportedruntime>
8	<pre><supportedruntime sku=".NETFramework,Version=v3.5" version="v3.5"></supportedruntime></pre>
9	<supportedruntime version="v4.5"></supportedruntime>
10	<supportedruntime version="v3.5"></supportedruntime>
11	<supportedruntime version="v4.7"></supportedruntime>
12	<pre><supportedruntime sku=".NETFramework,Version=v4.7" version="v4.7"></supportedruntime></pre>
13	-
14	
15	L

The executable allegedly provides details concerning the products ChipPc specializes in, emphasizing three primary products: Citrix, Microsoft, and VMware. A link leading to the product's legitimate developer is added alongside the provided details:



When executing the aforementioned file, while extracting the rest of the archived files, the backdoor is extracted again. This time, the backdoor is extracted with the name "ChipPc.exe", though it still uses the COM component to generate a scheduled task.

Processes Services Network Disk	1					
Name	PID	CPU	I/O total	Private b	User name	Description
🖃 🎫 sychost.exe	876	0.70	2.57 MB/s	15.73 MB		Host Process for Windows Services
🖃 💷 taskeng.exe	2016			1.19 MB	USER-PC\admin	Task Scheduler Engine
📝 ctfmon.exe	1036			1.55 MB	USER-PC\admin	CTF Loader
ChipPC.exe	4032	0.02	912 B/s	4.2 MB	USER-PC\admin	Milan

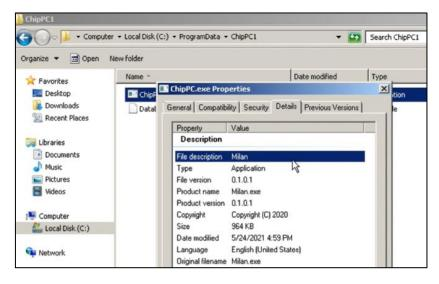
TLP:WHITE



Milan Backdoor

Malware Analysis

Despite the previously presented names (ChipPc for example) the original file was named Milan.exe, as can be seen in the file's properties:



This may also be learned from the malware's PDB path:

C:\Users\kernel\Desktop\milan\Release\Milan.pdb

The malware's Debugger Stamp date is May 18th, indicating that the malware was newly created a day after the Excel file:

property	value
md5	9A8D7567CCCC5C57DFC1F915664A850C
sha1	CA778240A6D8FA1A39802A10C085E3731D2C087E
sha256	55F828B65CFD51E238150EC4080C282540614F26FDE96C27E499446091E682B1
age	1
size	72 (bytes)
format	RSD5
debugger-stamp	0x60A3718A (Tue May 18 08:50:18 2021)
path	c:\users\kernel\desktop\milan\release\milan.pdb
guid	5EC5D0AB-4498-420F-ADAB-27949F4077D6

The malware executes several CMD commands that are hard coded to the malware's source code:

- C:\Windows\system32\cmd.exe /c cmd /c ipconfig /all 2>&1
- C:\Windows\system32\cmd.exe /c cmd /c dir c:\users\ /s 2>&1
- C:\Windows\system32\cmd.exe /c ping 1.1.1.1 -n 1 -w 3000 > Nul & rmdir /s /q "%s" & schtasks /delete /tn Optimize Machine Analysis /f





C:\Windows\system32\ cmd.exe /c ping 4.2.2.4 -n 1 -w 4000 > Nul & del /f /q "%s" & waitfor a 4
 & copy "%s" "%s" & schtasks /Run /TN "SystemTask"

As mentioned previously, when one of the lure documents is executed, a folder is generated in "Program Data" containing the malware. Another folder named "log" is generated in this folder, alongside a text file named "current" and files with the suffix MDF (disk).

The text file contains a short string – "config:1251". After the malware is executed, this file will be deleted. The malware gathers information concerning the machine, such as the machine's name, what users are registered on it, and more. The contents are encoded and saved in files with the suffix MDF.

ChipPC1				_			
🌀 🔾 🥆 Comp	uter 🔹 Local Disk (C:) 🔹 ProgramData 👻 ChipPC1	👻 🌠 🛛 Search ChipPC1					
Organize 👻 Include in	library 👻 Share with 👻 New folder			800 🕶 🗖			
🚖 Favorites	Name *	Date modified	Туре	Size			
📃 Desktop	ChipPC.exe	5/24/2021 4:59 PM	Application	964 KB			
Downloads	Database.MDF	5/24/2021 5:02 PM	MDF File	1 KB			

In accordance with Siamesekitten's familiar attack scenario, folders meant to receive or upload files are generated in the "log" folder. Each folder's name begins with the character sequence "a9850d2f" and ends with a single different character that signifies the folder's function. For example, the folder named "a9850d2fd" is used to receive files sent from the C&C server through DNS Tunneling. The letters d, f, g, and s are used to differentiate the folders:

🔊 🕤 🗢 🚺 🗕 Compu	ter + Local Disk (C:) + ProgramData + MsNpENg + Lo	g • 🛛 👻 🔛	Search Lo
Organize 👻 🍃 Open	Include in library Share with New folder		
🔆 Favorites	Name *	Date modified	Туре
🧮 Desktop	a9850d2fd	5/26/2021 8:54 AM	File folde
bownloads	👃 a9850d2ff	5/26/2021 8:54 AM	File folder
Recent Places	🐌 a9850d2fg	5/26/2021 8:54 AM	File folde
🔚 Libraries	a9850d2fs	5/26/2021 8:54 AM	File folder

The servers the malware contacts are hard coded to its code:

Startup	Ms	NpEN	ig X														
	0	1	2	3	4	5	6	7	8	9	A	В	č	D	E	F	0123456789ABCDEF
C:AFE0h:	2E	25	64	00	54	58	54	00	64	6E	73	73	74	61	74	75	.%d.TXT.dnsstatu
C:AFF0h:	73	2E	бF	72	67	00	00	00	64	65	66	65	6E	64	65	72	s.orgdefender
C:B000h:	6C	69	76	65	2E	63	6F	6D	00	00	00	00	33	30	00	00	live.com30
																	%%%%0{
C:B020h:	7D	00	00	00	73	00	00	00	5C	4C	6F	67	5C	00	00	00	}s\Log\
C:B030h:	64	00	00	00	61	6B	61	73	74	61	74	75	73	2E	63	6F	dakastatus.co
C:B040h:	6D	00	00	00	31	00	00	00	36	30	00	00	66	00	00	00	m160f
C:B050h:	67	00	00	00	77	73	75	73	6C	69	6E	6B	2E	63	6F	6D	gwsuslink.com
C:B060h:	00	00	00	00	2A	62	74	00	2A	64	31	00	2A	64	32	00	*bt.*d1.*d2.

TLP:WHITE





Communication with the Server

Communications are performed using two methods. Initially, HTTP requests are sent to the C&C domain to download a malicious payload. The requests are sent with a pre-defined user agent:

WebCl	<pre>ient val = new WebClient();</pre>
try	
ι.	<pre>((NameValueCollection)val.get_Headers()).Add("user-agent", "Mozilla/5.0 (compatible; MSIE 10.0; Windows Phone 8.0; Trident ((NameValueCollection)val.get_Headers()).Add("Accept", "text/html,application/xhtml+xml,application/xml;q=0.9,*/*;q=0.8"); ((NameValueCollection)val.get_Headers()).Add("Accept-Enconding", "gzip,deflate,br"); ((NameValueCollection)val.get_Headers()).Add("Accept-Language", "en-US,en;q=0.5");</pre>
}	((Form)this).Close();

The requests' contents are the following:

Mozilla/5.0 (Windows NT 6.1; Win64; x64) AppleWebKit/537.36 (KHTML, like Gecko) Chrome/89.0.4389.114 Safari/537.36

Mozilla/4.0 (compatible; MSIE 6.0; Windows NT 5.1; SV1; .NET CLR 1.0.3705; .NET CLR 1.1.4322; Media Center PC 4.0; .NET CLR 2.0.50727)

The C&C server contacted by the malware was previously used by other Iranian attack groups, such as APT39:

Processes Service	s Network Disk					
Name 🔶	Local address 场	Local	Remote address	Rem	Prot	State
ChipPC.exe	User-PC	56217	51.79.62.98	443	TCP	Established

Following this, the malware attempts to send DNS queries. If the queries are successful, they are directed to C&C servers operated by the group. In the following example, communications over DNS were successful, and were directed to C&C servers situated in Russia, the Ukraine, or Nigeria as a result. These are apparently either compromised servers used by the group or VPN\VPS servers.

Source	Destination	Protocol	Length Info
192.168.100.157	192.168.100.2	DNS	98 Standard query Øxbe76 A yciwfbrle61jetpwstnjd.defenderlive.com
192.168.100.2	192.168.100.157	DNS	114 Standard query response Øxbe76 A yciwfbrle61jetpwstnjd.defenderlive.com A 95.31.139.8
192.168.100.157	192.168.100.2	DNS	109 Standard guery 0x24a7 A yciwftnlempwsgajet5sgtahecnuecpl.defenderlive.com
	192.100.100.2	DNS	109 Standard query 0x24a7 A yciwitniempwsgajet5sqtanechuecpi.detenderiive.com
	102 168 100 157	DMC	125 Standard guory normance 0x2427 A usinftalemousgaigtEcatabergueral defendenting com A 46 0.0
192.168.100.2	192.168.100.157	DNS	125 Standard query response 0x24a7 A yciwftnlempwsgajet5sqtahecnuecpl.defenderlive.com A 46.0.0.
192.168.100.2 192.168.100.157	192.168.100.157 192.168.100.2	DNS DNS	125 Standard query response 0x24a7 A yciwftnlempwsgajet5sqtahecnuecpl.defenderlive.com A 46.0.0. 98 Standard query 0x55dd A yciwftnlempwqtpwstnjd.defenderlive.com A 102.53.99.102 114 Standard query response 0x55d A yciwftnlempwatpustnjd.defenderlive.com A 102.53.99.102

If the communications fail, the digit "0" is returned in response. If they are successful, a signal containing four characters alongside some additional content is returned in response.





0000	12	Ø3	33	4a	Ø4	af	52	54	00	36	3e	ff	Ø8	00	45	00	· · 33 · · RT	·6>··E·
0010	00	64	Зa	0e	40	00	40	11	b6	8a	сØ	að	64	02	c0	að	·d:-@-@-	••••d••••
0020	64	9d	00	35	c1	40	00	50	c5	2d	55	dd	81	80	00	Ø1	d 5 - @ - P	
0030	00	Ø1	00	00	00	00	15	79	63	69	77	66	74	бe	6с	65	· · · · · · y	ciwftnle
0040	6d	70	77	71	74	70	77	73	74	6e	6a	64	Øc	64	65	66	mpwqtpws	
0050	65	6e	64	65	72	6 c	69	76	65	Ø3	63	6f	6d	00	00	Ø1	enderliv	
0060	00	Ø1	cØ	0c	00	Ø1	00	Ø1	00	00	00	00	00	04	66	35		••••f5
0070	63	66															cf	

After eight characters, a .bin suffix is received as a signal:

1						int:												
								Idres	55)	(1)								
1		- C		s:	IN	(0>	000	1)										
	Ansu					÷										1		
1	E y																class IN,	addr 46.98.105.11
1												lefe	ende	rli	ve.	com		
1		T	уре	: A	4 (H	lost	Ad	Idres	55)	(1)	E							
1		- C	las	s:	IN	(0)	000	11)	20	3.03								
1								(0 :	seco	onds	:)							
						h:					· /							
								05.1	110									
					10 million (1990)		0.1											
	[Rec	ues	t]	(n:	19	1												
		ues	t]	(n:	19	1		ond										
		ues	t]	(n:	19	1												
4	[Tin	ne:	t 1 0.1	(n: 1280	19 2420	1	sec	ond	s]	36	3e	ff	08	00	45	00	· · 3J · · RT	·6>···E·
4	[Tin 12	ne: Ø3	t 1 0.1 33	(n: 1280 4a	19 0420 04] 000 af	sec 52	ond:	s] 00									
↓ 0000	[Tin 12 00	03 64	t 1 0.1 33 3e	(n: 1280 4a 17	19 0420 04 40] 300 af 00	sec 52 40	ond 54 11	s] 00 b2	81	cØ	a8	64	02	cØ	a8	·d> ·@ ·@ ·	· · · · d · · ·
↓ 0000 0010	[Tin 12 00 64	03 64 9d	t 1 0.1 33 3e 00	(n: 1280 4a 17 35	19 0420 04 40 d5	af 00 5a	sec 52 40 00	ond 54 11	s] 00 b2 f5	81 7d	c0 4e	a8 74	64 81	02 80	c0 00	a8 Ø1	·d> ·@ ·@ · d · ·5 · Z ·P	····d··· ·}Nt····
↓ 0000 0010 0020	[Tin 12 00 64 00	03 64 9d 01	t 1 0.1 33 3e 00 00	4a 17 35 00	19 0420 04 40 d5 00	af 00 5a 00	sec 52 40 00 15	54 11 50 79	s] 00 b2 f5 63	81 7d 69	c0 4e 77	a8 74 66	64 81 67	02 80 70	c0 00 6c	a8 Ø1 65	·d> ·@ ·@ · d · ·5 ·Z ·P ·····y	····d··· ·}Nt···· ciwfgple
● 0000 0010 0020 0030 0040	[Tin 12 00 64 00 6f	03 64 9d 01 36	t 1 0.1 33 3e 00 00 77	4a 17 35 00 73	19 0420 04 40 d5 00 74	af 00 5a 00 70	sec 52 40 00 15 77	54 11 50 79 73	s] 00 b2 f5 63 74	81 7d 69 6e	c0 4e 77 6a	a8 74 66 64	64 81 67 Øc	02 80 70 64	c0 00 6c 65	a8 01 65 66	·d> @.@. d. 5.Z.P y o6wstpws	····d··· ·}Nt···· ciwfgple tnjd·def
0000 0010 0020 0030 0040 0050	[Tin 12 00 64 00 6f 65	03 64 9d 01 36 6e	t 1 0.1 33 3e 00 00 77 64	4a 17 35 00 73 65	19 0420 04 40 d5 00 74 72	af 00 5a 00 70 6c	52 40 00 15 77 69	54 11 50 79 73 76	s] 00 b2 f5 63 74 65	81 7d 69 6e 03	c0 4e 77 6a 63	a8 74 66 64 6f	64 81 67 0c 6d	02 80 70 64 00	c0 00 6c 65 00	a8 01 65 66 01	·d>·@·@· d··5·Z·P ····y o6wstpws enderliv	····d··· ·}Nt···· ciwfgple tnjd·def e·com····
● 0000 0010 0020 0030 0040	[Tin 12 00 64 00 6f 65	03 64 9d 01 36 6e 01	t 1 0.1 33 3e 00 00 77 64	4a 17 35 00 73 65	19 0420 04 40 d5 00 74 72	af 00 5a 00 70 6c	52 40 00 15 77 69	54 11 50 79 73	s] 00 b2 f5 63 74 65	81 7d 69 6e 03	c0 4e 77 6a 63	a8 74 66 64 6f	64 81 67 0c 6d	02 80 70 64 00	c0 00 6c 65 00	a8 01 65 66 01	·d>·@·@· d··5·Z·P ····y o6wstpws enderliv	····d··· ·}Nt···· ciwfgple tnjd·def

The responses are eventually united to a single payload – f5cf9869.bin. This file is saved in the relevant folder (specified by the letter "d"):

C:\ProgramData\MsNpENg\Log\a9850d2fd\f5cf9869.bin

Alternatively, the server may respond with complete words, such as "yes":

	User Datagram Protocol, Src Port: 53, Dst Port: 65072																	
	Destination Port: 65072																	
-Length: 83																		
···· Checksum: 0x1723 [unverified]																		
[Checksum Status: Unverified]																		
	[Stream index: 24]																	
÷.	[Tin	nest	tam	os]														
					(75	byt	tes)										
	└─ UDP payload (75 bytes) ∃ Domain Name System (response)																	
	Tran								<i>′</i>									
÷.	Flag	25:	Øx	818	0 S1	tan	dar	d qu	ery	re	spo	nse	, No	o e	rro	-		
I /	<u></u>	+ 4 /		. 1								_						
0000	12	Ø3	33	4a	Ø4	af	52	54	00	36	3e	ff	08	00	45	00	••33••RT	·6>···E·
0010	00	67	48	Ø1	40	00	40	11	að	94	сØ	aδ	64	02	с0	að	·вн.@-@-	••••d•••
0020	64	9d	00	35	fe	30	00	53	17	23	48	2c	81	80	00	Ø1	d 5 - 0 - S	•#H,••••
0030	00	Ø1	00	00	00	00	18	79	63	69	77	7a	67	70	6f	65	· · · · · · · y	ciwzgpoe
0040	74	70	6d	63	70	76	74	64	71	6e	75	65	63	70	6c	Øc	tpmcpvtd	qnuecpl ·
0050	64	65	66	65	6e	64	65	72	6c	69	76	65	Ø3	63	6f	6d	defender	live com
0050 64 65 66 65 6e 64 65 72 6c 69 76 65 03 63 6f 6d defender live.com									Ø1	00	Ø1	00	00	00	00	00		
0000	00	00																

It appears that communications are directed at several different C&C servers, specifically defenderlive[.]com and dnsstatus[.]org in the following instance:

Source	Destination	Protocol	Length	Info
192.168.100.157	192.168.100.2	DNS	109	Standard query 0x8baf A yciwqtpldq6wsgajet5sqtahecnuecpl.defenderlive.com
192.168.100.2	192.168.100.157	DNS	125	Standard query response 0x8baf A yciwqtpldq6wsgajet5sqtahecnuecpl.defenderlive.com A 46.0.0.0
192.168.100.157	192.168.100.2	DNS	98	Standard query 0x3f4f A yciwqtpldq6wftpwstnjd.defenderlive.com
192.168.100.2	192.168.100.157	DNS	114	Standard query response 0x3f4f A yciwqtpldq6wftpwstnjd.defenderlive.com A 0.4.0.115
RealtekU 36:3e:ff	Broadcast	ARP	60	Who has 192.168.100.184? Tell 192.168.100.2
RealtekU_36:3e:ff	Broadcast	ARP	60	Who has 192.168.100.184? Tell 192.168.100.2
fe:54:00:60:a1:ba	Spanning-tree-(for	STP	60	Conf. Root = 32768/0/9 54:00:2f:9f:43
192.168.100.157	192.168.100.2	DNS	106	Standard query 0xda96 A yciwqgrlds1wsgajet5sqtahecnuecpl.dnsstatus.org
192.168.100.2	192.168.100.157	DNS	122	Standard query response 0xda96 A yciwqgrlds1wsgajet5sqtahecnuecpl.dnsstatus.org A 46.0.0.0
192.168.100.157	192.168.100.2	DNS	95	Standard query 0x0a3e A yciwqgnlds5jttpwstnjd.dnsstatus.org
192.168.100.2	192.168.100.157	DNS	111	Standard query response 0x0a3e A yciwqgnlds5jttpwstnjd.dnsstatus.org A 137.245.115.114

We have identified various communication formats. The preliminary communications that generate the connection are characterized as the following:

Query	Domain	IP
yciw-fbrleh1-ezbroemoectjecqmz6frgxqlzutrxsmuux	dnsstatus / defender	35.35.35[.]35
yciw-fbrleh1w-s-g-a-jet1-s-qtahecnuecpl	dnsstatus	48.32.32[.]32
yciw-sgpoet5w-s-g-a-ueh5-s-qtahecnuecpl	dnsstatus	48.32.32[.]32
yciw-fgapec1w-s-g-a-nem1-s-qtahecnuecpl	dnsstatus	48.32.32[.]32
yciw-strkdqoj-s-g-a-heo5-s-qtahecnuecpl	defedner	48.32.32[.]32
yciw-qgroem6j-s-b-a-hem5-s-qtahecnuecpl	defedner	48.32.32[.]32

Shark Backdoor

Malware Analysis

In July 2021, indicators associated with this attack were shared with us by colleague researchers. Through cross-referencing findings from the campaign, we identified this malware as a substitute for DanBot. According to one of the files' PDB path, the malware is named "Shark", a name we adopted (like in Milan's case):

C:\Projects\Shark\Shark\obj\Debug\Shark.pdb

In addition, we were able to detect other PDB paths containing the name" Shark", but the file name was changed to appear more legitimate. Here are the two additional paths:

D:\source\repos\Shark\Shark\obj\Release\audioddg.pdb

C:\Users\David\Desktop\sharkkkkk\Shark\obj\Release\Winlangdb.pdb

Unlike the Milan malware, these files were written in .NET instead of C ++. The malware requires the use of a parameter that contains part of the executed file's name. The malware will generate a Mutex with the file's name as its value to make sure that the malware does not run on the infected machine more than once. Executing the malware is also conditioned by the screen width being more than 600 pixels.

© All rights reserved to ClearSky Cyber Security ltd. 2021 info@clearskysec.com



Next, the malware will activate a function called **'redus'**. This function produces an encrypted G-ZIP file with a preset configuration which is encoded within the malware. This configuration file contains two C&C servers and various malware functions, which will be detailed below.

The following is the relevant code snippet:

<pre>bool flag = !File.Exists(Form1.filename); if (flag)</pre>
<pre>{ string text = "S1:defenderstatus.com" + Environment.NewLine;</pre>
<pre>text = text + "S2:defenderstatus.com" + Environment.NewLine; text = text + "T1:30" + Environment.NewLine;</pre>
<pre>text = text + "T2:30" + Environment.NewLine; text = text + "D1:" + Environment.NewLine;</pre>
<pre>text = text + "U1:" + Environment.NewLine;</pre>
<pre>text = text + "D2:" + Environment.NewLine; text = text + "U2:" + Environment.NewLine;</pre>
<pre>text = text + "ID:" + Environment.NewLine;</pre>
<pre>text = text + "SH:" + Environment.NewLine; text = text + "di:5" + Environment.NewLine;</pre>
<pre>text = text + "hi:5" + Environment.NewLine;</pre>
<pre>text = text + "HS:1" + Environment.NewLine; File.WriteAllBytes(Form1.filename, CMP.CMPRS(Encoding.UTF8.GetBytes(text), true)); }</pre>

The configuration file will be encoded using a 0x2a XOR key. The malware will generate four folders according to the relevant functions named 'D1', 'U1', 'D2' and 'U2' - like the folders created when the Milan backdoor is installed. Random numbers between 0 and 1,000,000 will be added before and after the predefined folder names.

```
Directory.CreateDirectory(text2);
Random random = new Random();
string text3 = random.Next(0, 1000000).ToString() + "d1" + random.Next(0, 1000000).ToString();
text3 = text2 + "\\" + text3;
Form1.save("d1", text3);
string text4 = random.Next(0, 1000000).ToString() + "u1" + random.Next(0, 1000000).ToString();
text4 = text2 + "\\" + text4;
Form1.save("u1", text4);
string text5 = random.Next(0, 1000000).ToString() + "d2" + random.Next(0, 1000000).ToString();
text5 = text2 + "\\" + text5;
Form1.save("d2", text5);
string text6 = random.Next(0, 1000000).ToString() + "u2" + random.Next(0, 1000000).ToString();
text6 = text2 + "\\" + text6;
Form1.save("u2", text6);
```

www.clearskysec.com

TLP:WHITE

Field	Purpose
S1	C&C server 1
S2	C&C server 2
T1	DNS traffic pause intervals
T2	HTTP traffic pause intervals
D1	Determines the path that will store files downloaded through DNS
	communication
D2	Determines the path that will store files downloaded through
	HTTP communication
U1	Determines the path that will store files to be uploaded to the C&C
	through DNS communication
U2	Determines the path that will store files to be uploaded to the C&C
	through HTTP communication
ID	Defines a unique identifier for the infected machine
SH	If empty - receive information via DNS queries
	If not empty - send information through HTTP requests
HS	If 0 - send information through DNS queries
	If 1 - receive information via HTTP requests
Di / Hi	Unknown (apparently, these are communication parameters)

The following is an analysis of the parameters we detected in the configuration:

To establish a foothold on the machine, the malware will save the infected machine's GUID and paste it into the configuration ID. In addition, the machine creates four main functions that indicate communications with the C&C server (over HTTP and DNS). DNS communications are sent using a unique Domain Generation Algorithm. Alongside another function called **'E'**, the functions run as an infinite thread, allowing the malware to continue running as long as the machine is turned on.

The five distinct functions are 'HT', 'HT_SEND', 'DN', 'DN_SEND', and 'E'.

The **E function** is responsible for managing files in the **D1** and **D2** folders. These folders contain data downloaded to the infected machine from the C&C server. The malware initially searches for ZIP files, saving their content to the memory and deleting the files.

If the file's suffix is TMP.ZIP, it is assumed to contain commands and is extracted and decrypted using the **Reject** function, like the configuration file. The results of executing the commands will be stored in the folders U1 or U2 to be uploaded to the C&C, matching the D1 or D2 folders in which they originated.

Notably, some of the commands require CMD to activate. The malware constructs CMD commands from the file downloaded from the C&C and transfers them to a file named dmp.bat. The malware then searches for dmp.bat and attempts to execute it through CMD.

The following is a processing of the 'Reject' function:

© All rights reserved to ClearSky Cyber Security ltd. 2021 info@clearskysec.com

TLP:WHITE

Command	Purpose	
s1: <server></server>	Update the configuration of the new C&C server S1	
s2: <server></server>	Update the configuration of the new C&C server S1	
t1: <time></time>	Update DNS traffic pause intervals	
t2: <time></time>	Update HTTP traffic pause intervals	
D1	Export path D1 as an encoded text file to folder U1 or U2	
D2	Export path D2 as an encoded text file to folder U1 or U2	
U1	Export path U1 as an encoded text file to folder U1 or U2	
U2	Export path U2 as an encoded text file to folder U1 or U2	
sh	Export the flag Sh as an encoded text file to folder U1 or U2	
vr	Export the flag Vr as an encoded text file to folder U1 or U2	
id	Export the ID identifier as an encoded text file to folder U1 or U2	
exe	Export the name of the file from which the malware is executed as an encoded	
	text file to folder U1 or U2	
proc	Export the malware's process number to folder U1 or U2	
kl	Halt activity and delete the malware and its containing folder's contents	
hs	Update the Hs field and signal success or failure by writing to the U1 or U2	
	folders	
up	Update the malware	

If the file extension is changed, the file will be decoded and extracted to a folder that appears in the file name.

Communication with the Server

DN function: this function is responsible for downloading information from the C&C using DNS Tunneling. The function generates unique subdomains and resolves them to send or receive information. The function responsible for generating the domains is the **d-gen** function, which receives four different parameters:

- 1. D (data) the requested information.
- 2. Id the message's identifier.
- 3. Op the type of information.
- 4. D2 the information meant to be sent.

The following is the relevant code snippet:

private string d_gen(string d, string id, string op, byte[] d2 = null)

[©] All rights reserved to ClearSky Cyber Security ltd. 2021 <u>info@clearskysec.com</u> **TLP:WHITE**



The **DN function** can process several different types of information which will be sent to the server or downloaded from it. The following is a list of the various OP IDs:

OP ID	Purpose
1	Detects the current C&C's address using the subdomain unique to the machine
	and saves it to the Sh field
0	Checks whether the C&C's IP address has changed. If it was, the Sh field is reset
k	Requests a file from the C&C server
t	As long as this file is received, the malware has not finished downloading the file
	from the C&C server
S	Receiving this flag indicates that the file download has finished
Х	Delete the original downloaded file in case the download failed

The DN_SEND function is activated once the DN function concludes its activity. Like the DN function, DN_SEND is responsible for sending information through DNS using d_gen.

This function has 2 additional OP identifiers:

OP ID	Meaning
j	Prepares the C&C server to receive information
n	This flag is sent while sending information to the C&C. The replies received from
	the server determine whether to continue sending information or to delete the
	sent file (in case it was successfully sent or was failed to be sent)

The sub-domain created for communications with the C&C server contains the following parameters which will be encoded to hex accordingly:

<ID> <OP> <Time in Seconds> <Data> <Random> .c2.tld

HT function: like the DN function, the various HT functions are also responsible for communications with the C&C server over the HTTPS protocol. The **'HT'** function in the malware is responsible for downloading information from the C&C server. Like the **'DN'** function, various OP parameters will be collected information such as: the GUID, ID of the infected machine (computer or server), the machine's name, version, and HTTP time out.

The following are the various parameters sent to the server during initial communications:

http://maliciousdomain.com/?q=GUID&q1=MachineId&q2=MachineName&q3=vr&q4=HttpTimeOut(t 2)





The **'HT_Send'** function is responsible for sending information to the command-and-control server. The information will be stored in the 'U2' folder which will contain encoded ZIP files. The file and its information will be sent to the C&C using a POST request. After it is sent, the file is deleted.

```
webClient.Headers[HttpRequestHeader.ContentType] = "application/json";
webClient.UploadString(text8, "POST", text6);
File.Delete(text);
```

DanBot RAT

In a campaign we detected during May-June, we identified a file uploaded to Virus Total that originated in Tunisia and included two versions of the DanBot malware the group has been using for a long time. The first file was named 'UltraVNC.exe' and the second file was named 'WINVNC.exe'. These two files are two versions of a remote control (fundamentally legitimate) technique called Virtual Network Computing, a remote access software which has been converted to RAT (trojan).

The first version is the UltraVNC tool that may be downloaded from the following site:

uvnc.com/

The second version is the WinVNC tool which is an NT VNC Server that may be downloaded from the following site:

Umsl[.]edu/~eckerta/vnc_docs/winvnc.html#:~:text=WinVNC%20is%20a%20VNC%20server,desktop %20from%20any%20VNC%20viewer.&text=It%20is% 20only% 20fair% 20to, software% 2C% 20for% 20example% 2C% 20does

These files allow the attacker to remotely access the victim's desktop. However, it is only possible to establish a connection when no one is using the system. The tool allows for remote control of another computer's screen, including controlling the mouse and keyboard, internet access, transferring files and managing the computer.

According to the PDB path it can be seen similarities between this file and other group files:

C:\Users\kernel\Desktop\final20201202\Files\BackDor Last\Release\WINVNC.pdb

The file was generated in 2020. This may be learned from the folder's name: 'Final-2020-01-20'. However, the signature for these files is Copyright 2019 (apparently a fake figure) while the compilation time is June 9th, 2021. The file appears to be an advanced version of the group's previous tools but was recently created in its current format and implemented after the start of the ChipPc campaign.

The compilation time:

compiler-stamp	0x60C09622 (Wed Jun 09 11:21:22 2021)
debugger-stamp	0x60C09622 (Wed Jun 09 11:21:22 2021)

© All rights reserved to ClearSky Cyber Security ltd. 2021 info@clearskysec.com

TLP:WHITE



The following are the file's properties:

CompanyName	WINVNC
FileDescription	File Compress Utility
FileVersion	0.1.11.412
InternalName	WINVNC.exe
LegalCopyright	Copyright (C) 2019
OriginalFilename	WINVNC.exe
ProductName	WINVNC.exe
ProductVersion	0.1.11.412

Like the backdoor, both types of this VNC file unload a TXT file containing configuration data (config: 1251) that will be deleted after the file is installed, like in Milan's case. Another similarity we found is in the CMD commands used by the group, presented above, as well as the User Agent embedded in the file. Two of the group's new C&C servers are embedded in the files.

Attack Infrastructure

The attack infrastructure includes fake websites and C&C servers capable of processing both HTTP requests and DNS queries. The lure websites' infrastructure is completely different to the C&C servers' infrastructure. In resemblance to past attacks conducted by the group, the C&C server infrastructure impersonates IT services such as a DNS-checking website named DNS-status, or various anti-virus services, such as Defender-Live.

Utilizing our past familiarity with these methods, we were able to identify C&C servers with the address 185.243.112[.]120 and 23.94.22[.]145. As of May, two new domains were registered by the group. Please note the domain ending with .ru is not part of this array:

•	ጊ 18 5	.243.112.120	0		
nizatio		08258 - Access2IT ss2.IT Group B.V.	letblock 185.243.112	.0/24 1 NL	Routable
	RESOL	UTIONS 🚯 ≦ 1 - 14 of 14 ∽	Sort : Last Seen D	escending v 25 / Page	×
		Resolve		First	Last
		ns2.dnsstatus.org		2021-04-18	2021-05-05
		ns1.dnsstatus.org		2021-04-18	2021-05-05
		dnsstatus.org		2021-04-18	2021-05-05
		technocet.ru		2020-12-10	2021-04-28
		ns1.defenderlive.com	I	2021-04-12	2021-04-14
		ns2.defenderlive.com	I	2021-04-12	2021-04-14

TLP:WHITE



≡ ©RISKIQ	Q 23.94.22.145	5 0						
First Seen 2018-11-02 ASN Last Seen 2021-08-15 Organization	AS36352 - AS-COLO ion ColoCrossing	OCROSSING	Netblock	23.94.22.0/24	US	Hosting Provi Operating Sys		ssing
Query Results								
▼ ANALYST INSIGHTS								
Not Blocklisted Not a Tor Exit Node	Open Port Last Detecte	d a day ago	Not a Proxy	Host Last Obser	ved a month ago	Infrastructure	Routable	Hosts a W
► НЕАТМАР								
DATA		6	2	3	3	15	0	0
		Resolutions	Whois	Certificates	Trackers	Components	Host Pairs	OSI
FILTERS 🚯	RESOLUTIONS 🚯							
▶ SYSTEM TAG	🗌 🔻 🖪 1 - 6 of 6	× ▹ Sort	: Last Seen	I Descending ∨	25 / Page 🗸			
▶ TAG	Resolve							
	defenderst	atus.com						
ASN ASN	ns2.defend	lerstatus.com						
NETWORK	ns1.defend	lerstatus.com						

This server's Name Server points to the displayed IP address, while the domain points to other addresses:

	ζd	efenderlive.co	m	9			
jistrar jistrant		Ltd. d/b/a PublicD t Escobedo	+ Cate	gorize			
	RES	OLUTIONS (1)	► Sort	: Last Seen Descending	j∽ 25/	′Page ∽	
		Resolve	Location	Network	ASN	First	Last
		185.244.213.73	FR	185.244.213.0/24	9009	2021-04-18	2021-05-06
		5.5.5.5	DE	5.4.0.0/14	6805	2021-04-14	2021-04-16
		193.239.84.207	GB	193.239.84.0/24	9009	2021-04-11	2021-04-12
		208.91.197.91	VG	208.91.197.0/24	40034	2021-04-11	2021-04-11

© All rights reserved to ClearSky Cyber Security ltd. 2021 info@clearskysec.com



	Q defenderstatus.	com 23.94.22.	145 0	
First Seen 2021-01-30 Regination Last Seen 2021-08-15 Regination	strar PDR Ltd. d/b/a PublicD strant Shannon Crawford	+ Categorize		
Query Results				
▼ ANALYST INSIGHTS				
Not Blocklisted Resolving IPs N	ot Blocklisted Registered 7 mor	ths ago Updated 5 mon	ths ago 3 IPs for s	subdomains New sub
Not an International Domain				
► HEATMAP				
DATA				
		1 2	0	9
		Resolutions Whois	Certificates	Subdomains Trac
FILTERS ()	RESOLUTIONS ()			
▼ SYSTEM TAG (2 / 2)	□ 🔻 🔺 1-1of1 ¥	Sort : Last Seen D	escending ~ 25	5/Page ~
✓ X routable 1	Resolve	Location	Network	ASN
✓ X ColoCrossing 1	23.94.22.145	US	23.94.22.0/24	36352
▶ TAG	 1 - 1 of 1 ~ 			

The use of the address 5.5.5.5 indicates DNS queries as well. The domain impersonating Defender and its Name Servers were registered using the following email address:

shannon.crawford@protonmail[.]com scottescobedo@protonmail[.]com

josephpritchett50@outlook[.]com

jackbezos@protonmail[.]com





Indicators of Compromise

Hashes

Hash	File Name	Туре
Decoy		
a90ae3747764127decae5a0d7856ef95		
254e134490a0b74b3a66626fc0d62ff972cfc1a2	Capabilities[.]xls	Xls decoy
08261ed40e21140eb438f16af0233217c701d9b022dce0a45b6e3e1ee2467739		
a5aecb5b2c495a4a9631fca9b36aaf44		
c2e48c8e697ec88bf8057a5c0f1dc3005773956c	Solutions[.]zip	ZIP
586b25053bd98c8f8e50ff01d35aaa438e10458a36c56e75f0e803d3e97a6012		
ce243f6a09daca21486b1f6f7a6fc403		
7a463341e5de49afef99bcfdc59e1cb69bd898f0	CompanyCatalog[.]ex e	Exe
5208cca3c4a8c42d590de4cfed4abfd37e99247bc06cba529dec55b836a55e74	e	
Additional Files		
d30bcd249fc066e341997e2abc0878da		
022abfd7b63e3feac77bbada610d1de0931b68bb	Asset[.]dat	Dat
8a1aba0de3f00c04dbaa8ebb905f7398a2b532619a1b0f5a715e0ad04de0d06b		
fd3e147521114d6ebc8924ce6cd5e253		
3ce71f269f191dad1c9ed137a5f439788d10cd5a	Driver[.]rar	Rar
99a8d8bb87070458c0c007205418e7a209f0b97914045ff4121b4df4b54ce554		
e80c5a18c5a3a5cf2764535f8795bb81		
9e3c2030a4bc9b89727346bc447701bd43c841e4	Current[.]txt	javascript
74c331cfacbe57f3c92a4bddce237253cab52755f2149625eff18e0ecdbcdda2		
Milan		
e2919dea773eb0796e46e126dbce17b1	Milan[.]exe	
94aa7417f388c61a2d63ddcba6efec80c55f8555	ChipPC[.]exe	exe
b46949feeda8726c0fb86d3cd32d3f3f53f6d2e6e3fcd6f893a76b8b2632b249	MsNpENg[.]exe	
Shark		
a4185f95c61076590ca2eb96e4697c73		
1b990280fd7f13143bddb1cfd69265650aecf49f	Audioddg[.]exe	exe
89ab99f5721b691e5513f4192e7c96eb0981ddb6c2d2b94c1a32e2df896397b8		
49b002fc6729f346f8114770ea991510		
ee98f9fb8050d7232466da064637e8afc285f2c4	Winlangdb[.]exe	exe
f6ae4f4373510c4e096fab84383b547c8997ccf3673c00660df8a3dc9ed1f3ca		
3a3d600ad9c9615f18003620a1bf5f28	Shark[.]exe	exe

© All rights reserved to ClearSky Cyber Security ltd. 2021 info@clearskysec.com

TLP:WHITE



Hash	File Name	Туре	
7b3b3b8aa37ca78c46ec2774784cf51d190733e8			
44faf11719b3a679e7a6dd5db40033ec4dd6e1b0361c145b81586cb735a64112			
1d94961261c5da63ff5faa7616cec579			
41ad24e9ca3e36d9e55d574248482bf81e263c12	Vmware[.]exe	exe	
2f2ef9e3f6db2146bd277d3c4e94c002ecaf7deaabafe6195fddabc81a8ee76c			
DanBot			
3e993dfe5ce90dadb0cf0707d260febd			
69d58a5ff2c0343119816d34ce9da8d9bc6f47c9			
21ab4357262993a042c28c1cdb52b2dab7195a6c30fa8be723631604dd330b29			
	WINVNC[.]exe	exe	
52c6326af893e3baa1c43c59827f61eb			
3b31bbfee1dd606e40e17759f79c12b423f2cf6f			
4f1b8c9209fa2684aa3777353222ad1c7716910dbb615d96ffc7882eb81dd248			
e8d3aeea7617982bb6e484a9f8307e6b			
09bd833782a6b2cccdd3285ad12f23bedb1dbb77	UltraVNC[.]exe	exe	
d3606e2e36db0a0cb1b8168423188ee66332cae24fe59d63f93f5f53ab7c3029			

Domains

Domain	IP if relevant	ASN
	Phishing	
softwareagjobs[.]com	-	-
Jobschippc[.]com	23.95.218[.]240	AS 36352 (AS-COLOCROSSING)
defenderstatus[.]com	23.94.22[.]145	
dnsstatus[.]org	23.95.9[.]100 185.243.112[.]120	
defenderlive[.]com	185.243.112[.]120 185.244.213[.]73 98.117.103[.]32	AS 9009 (M247 Ltd)
wsuslink[.]com		
Akastatus[.]com	51.79.62[.]98	AS 16276 (OVH SAS)
Zonestatistic[.]com	198.23.239[.]140	AS 36352 (AS-COLOCROSSING)

www.clearskysec.com

TLP:WHITE

Email: Website: info@clearskysec.com clearskysec.com

CLE IRSKY Cyber Security

Ahead of the Threat Curve

ClearSky Cyber Security Intelligence Report

2021 (C)All rights reserved to ClearSky Security Ltd.

TLP: WHITE - Subject to standard copyright rules, information may be distributed freely, without restriction. Photo by Miguel Á. Padriñán from Pexels