
Has The Sun Set On The Necurs Botnet?

 shadowserver.org/news/has-the-sun-set-on-the-necurs-botnet/

March 15, 2020



On **March 10th 2020**, while many people around the world were increasingly focused on the spreading COVID-19 pandemic, **Microsoft's Digital Crime Unit (DCU)** <u>announced</u> a disruption action against a long-lived and very damaging virtual threat — the **Necurs** botnet. Microsoft DCU described Necurs as "the world's largest online criminal network" responsible for "infecting over 9 million users globally since 2012". The Necurs botnet has historically been used to deliver a torrent of other high profile cyber threats to the world, including the <u>GameOver Zeus</u> and <u>Dridex</u> banking trojans, **Locky** ransomware and, more recently, the banking trojan turned all purpose cybercrime-as-a-service, **Trickbot**. It has also been used to promote pump-and-dump stock scams, fake pharmaceutical spam emails and "Russian dating" scams.

Shadowserver has previously collaborated with Microsoft DCU on successful botnet takedowns, such as the <u>Waledec</u> spambot and the <u>Andromeda</u> malware dropper (part of <u>Avalanche</u>). It has also assisted with the take down of other historic spambots by collaborating with private partners (**Grum**) and with Law Enforcement, such as against various versions of <u>Kelihos</u> with the FBI, DoJ and other private sector partners. <u>Microsoft DCU</u> and <u>Bitsight</u> had conducted a multi-year investigation into Necurs, and Shadowserver was asked to support their disruption efforts once an action plan had been agreed.

We would usually provide in-depth details here about the technical functionality of the Necurs malware, reverse engineering information, the use of multiple layers of Domain Generation Algorithms (DGAs) – including .bit for blockchain based name to IP address resolution, the tiered command and control (C2) infrastructure, the structure of the multiple sub-botnets or the disruption strategies employed, but we recommend you read <u>Bitsight's already published series of excellent Necurs articles</u>. We will instead focus on some other interesting aspects of the Necurs disruption operation.

Registry Actions

Some botnet takedowns are purely criminal cases, performed by Law Enforcement Agencies using criminal laws – although, not every country has developed such legislation. In some countries, particularly the USA, LEAs can use civil legal orders in the fight against cybercrime. This avenue is also open to private sector organizations; indeed, Microsoft has previously used civil court orders to tackle large botnets. Where the name of a suspect behind the botnet is **not** known, but damages can be demonstrated, it is still possible for a plaintiff (in this case Microsoft) to make an "ex parte" (meaning in the interests of one side, when the other side is not present) "John Doe" complaint through a civil court. If successful, a judge can issue a Temporary Restraining Order (TRO) that grants injunctive relief to the plaintiff. This is the legal approach that was adopted by Microsoft in regards to Necurs. You can view the Eastern District of New York court documents here and read the wording of its TRO application here.

FILED
IN CLERK'S OFFICE
U.S. DISTRICT COURT E.D.N.Y.

★ MAR - 5 2020



UNITED STATES DISTRICT COURT EASTERN DISTRICT OF NEW YORK

MICROSOFT CORP.,

Plaintiff,

v.

JOHN DOES 1-2, CONTROLLING COMPUTER BOTNETS AND THEREBY INJURING PLAINTIFF AND ITS CUSTOMERS,

Defendants.

BROOKLYN OFFICE
CV 20 - 1217

FILED UNDER SEAL

DeARCY HALL, J.

REYES, M.J.

[PROPOSED] EX PARTE TEMPORARY RESTRAINING ORDER AND ORDER TO SHOW CAUSE RE PRELIMINARY INJUNCTION

Plaintiff Microsoft Corporation ("Microsoft") has filed a complaint for injunctive and

Microsoft Necurs Ex Parte Temporary Restraining Order (TRO)

Shadowserver were on site with Bitsight and Microsoft at its Digital Crime Center in Redmond, WA, USA to support the Necurs disruption effort. Our contribution to the operation was primarily in two areas:

- Coordinating with our extensive, international network of country-code, top-level, domain (ccTLD) Registry operators who
 trust us to report malware to them that uses millions of unregistered DGA domains, as in previous large botnet takedown
 operations such as <u>Avalanche</u>.
- 2. Using Shadowserver's proven <u>victim remediation network</u>, of <u>107 National CERTs/CSIRTs in 136 countries</u> and over 4,600 vetted network owners (covering 90% of the Internet by IP space/ASN/CIDR), to ensure that the collected sinkhole data was quickly distributed to as many <u>constituents</u> as possible, in order to maximize world-wide victim remediation. Data is also available through Microsoft CTIP and Bitsight's commercial services.

Our special purpose **The Registrar of Last Resort Foundation** (RoLR), another Dutch Stichting non-profit, public-benefit organization, created specifically by Shadowserver to quarantine toxic domain names, provided crucial support to the Necurs disruption activities. Voluntary action was successfully secured across **22 ccTLD registries**, complementing Microsoft's US civil court orders, which had been executed on 5 US-based registries.

The Necurs botnet makes use of hardcoded domains and multiple layers of DGAs to attempt to guarantee reliable command and control (C2) capabilities. Since the Necurs DGAs and seed values had been reverse engineered by security researchers and reimplemented in code, 25 months of future domains could be forward calculated (a total of **6.1 million** potential botnet C2 domains across **42 TLDs**).

Under the wording of Microsoft's <u>civil court ordered TRO</u>, all existing Necurs botnet C2 domain names (except those determined to belong to legitimate security researchers) within US-operated TLDs should be seized and sinkholed by the Registry. Any unregistered DGA domain names would be blocked so that they could not be registered in the future – except by "Microsoft or its security industry partners Stichting The Registrar of Last Resort Foundation and The Shadowserver Foundation for the purposes of analyzing the botnet".

third party. "Dynamically generated domains" shall mean the discrete list of domains automatically generated by the botnet software running on test machines in a laboratory environment and which is not subject to discretion. Nothing in the foregoing shall prevent registration or activation of the domains by Microsoft or its security industry partners Stichting Registrar of Last Resort Foundation and The Shadowserver Foundation for purposes of analysis of the botnet.

Microsoft Necurs Ex Parte Temporary Restraining Order (TRO) Wording

Shortly before the operation took place, a subset of the pre-calculated domains for all of the **Necurs 5,7,9,11,13 and 15 sub-botnets** was registered and pointed to Microsoft's and Bitsight's sinkhole servers, to ensure that all infected victims would attempt to resolve at least one sinkholed botnet C2 domain and communicate with at least one sinkhole server every day; hopefully, without being able to communicate with the criminals operating the botnet. This approach allows the victim population to be identified and hopefully remediated, while minimizing the number of potential DGA C2 domains that actually have to be registered (around a thousand C2 domains per year, rather than the potentially millions of C2 domains).

RoLR was used to register Necurs C2 domains for sinkholing purposes and to manage the ongoing maintenance and renewal of the domains. The actions of breaking the DNS resolution of criminal controlled C2 domains, and instead delivering infected victim computers to the Microsoft and Bitsight sinkhole servers, attempts to protect victims from further criminal abuse, and allows National CERTs/CSIRTs and responsible network owners to be notified to remediate those infections. The Necurs disruption sinkhole data is available through Microsoft's CTIP service, Bitsight's commercial service and Shadowserver's <u>free daily network reports</u>. If you or your organization do not already subscribe to this **free public benefit service**, then <u>please do sign up</u>.

The TLDs used by the Necurs botnet for C2 communications were:

ccTLDs: .ac, .bz, .cc, .cm, .co, .cx, .de, .eu, .ga, .im, .in, .ir, .jp, .ki, .kz, .la, .me, .mn, .ms, .mu, .mx, .nf, .nu, .pw, .ru, .sc, .sh, .so, .su, .sx, .to, .tv, .tw, .ug, .us, .tj

gTLDs / nTLDs: .biz, .com, .net, .org, .pro, .xxx

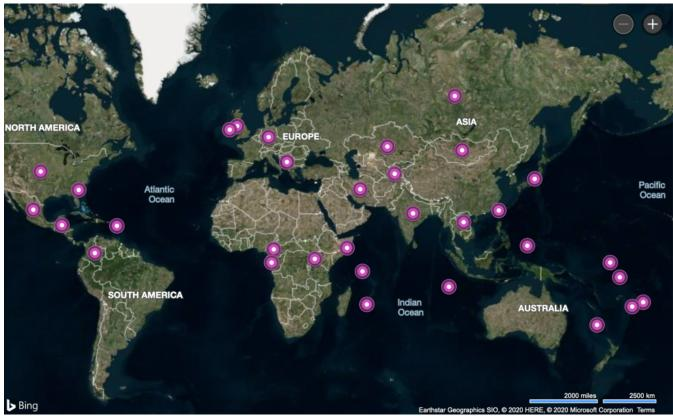
Other: .bit

The number of C2 domains per TLD over the calculated period were:

TLD	Domains
ac	186,399
bit	85,887
biz	86,136
bz	164,375
СС	185,819
cm	186,274
со	165,067
com	85,993
СХ	185,314
de	164,369

eu	164,837
ga	85,512
im	186,611
in	185,952
ir	85,767
jp	186,266
ki	185,968
kz	86,148
la	185,341
me	164,255
mn	185,988
ms	186,076
mu	186,152
mx	85,579
net	85,446
nf	185,738
nu	185,807
org	86,240
pro	85,292
pw	85,979
ru	164,611
sc	185,811
sh	186,049
so	186,200
su	85,734
sx	85,681
tj	186,089
to	85,665
tv	163,823
tw	186,388
ug	85,766
us	85,576
xxx	86,020

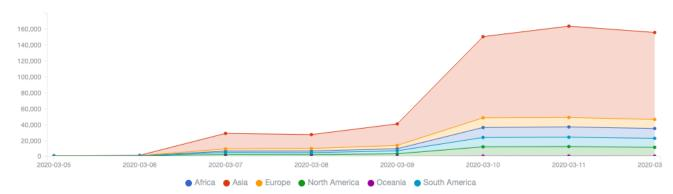
This map showing the distribution of global and country TLDs helps to demonstrate the size and breadth of the effort that was required to gain legal and voluntary action for coverage in all the TLDs used by for Necurs DGA C2 domains:



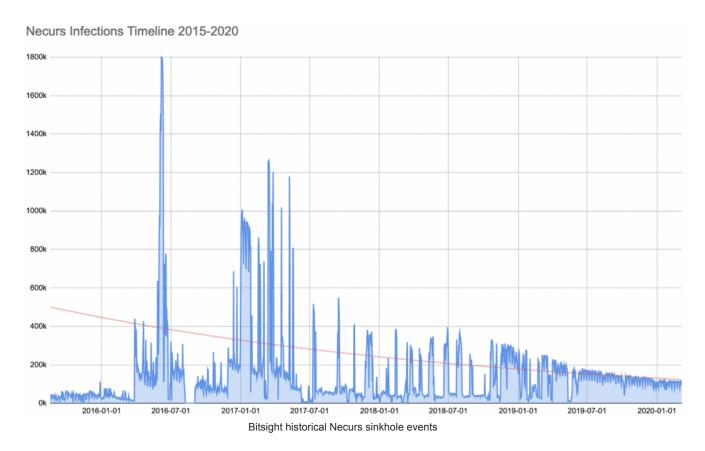
Global and Country level TLDs involved in Necurs botnet C2 communications

Sinkhole Data Analysis

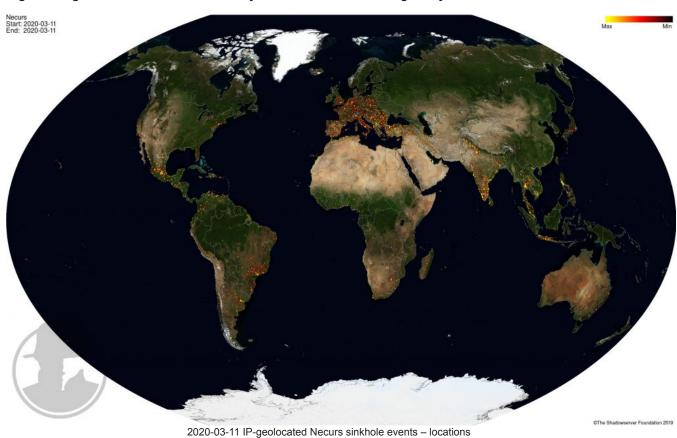
Although Necurs may have been eclipsed by **Emotet** as the main dropper of current top threats such as **Trickbot** and **Dridex**, now that we have <u>reported out</u> the initial few days of sinkhole data, we can see that around **155,000 Necurs infected unique IP addresses per day** are being observed by the sinkholes. In operations where we have accurate bot IDs, we typically see about a one-to-one ratio of bots to IP addresses when taking into account DHCP lease churn and multiple bots behind a single NAT gateway. That number aligns well with Bitsight's own published historical analysis, which shows a gradual decline in the number of detected unique Necurs victim IP address per day since the peak botnet populations that were observed in 2016 and 2017.

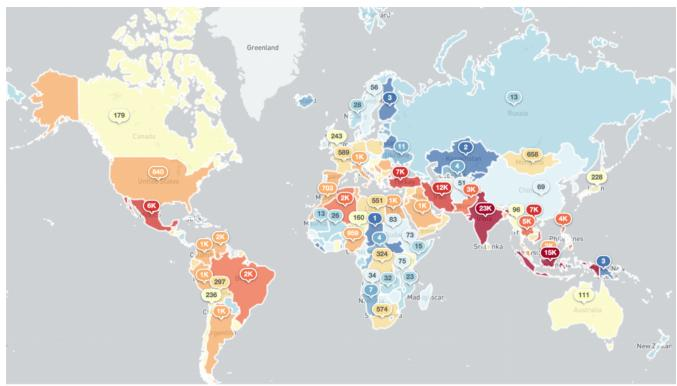


Microsoft Necurs sinkhole event feed provided via Shadowserver reporting

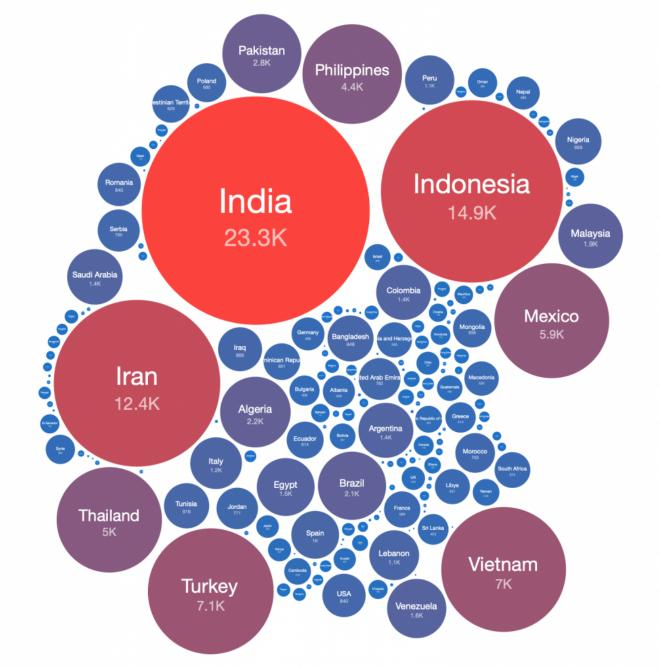


The global IP-geolocations of the current daily Necurs victim infections globally is shown below:





2020-03-11 IP-geolocated Necurs sinkhole events – victims per country



2020-03-11 IP-geolocated Necurs sinkhole events - top countries

Analaysis

When blogging about specific botnet takedowns, we try to provide analysis that is unique to our own perspective on that operation. Ideally, we also present that analysis in the context of the wider and historical threat ecosystem, using Shadowserver's own unique and extensive datasets.

For Necurs, we thought that it would be interesting to compare the IP-geolocated country level victim distributions of victims during the peak 24 hours after sinkholing data collection began.

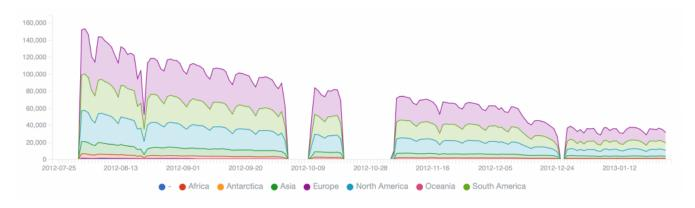
Selected spam botnet subjects are:

- 1. **Grum** (2012/2013)
- 2. Pushdo/Cutwail (2013/2014), multiple datasets

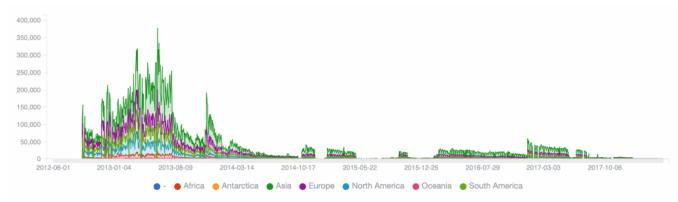
- 3. Kelihos.C spambot (2014/2015)
- 4. Kelihos.E spambot (2017-2018)
- 5. Necurs spambot (2020)
- 6. Andromeda malware dropper, for comparison (2017 to 2020)

We will start by comparing relative victim population sizes (number of unique IP addresses observed at each sinkhole per day), to provide the historical activity timelines and demonstrate each botnet's remediation decay curve (either due to reporting and victim remediation, or through background bot atrophy/die off).

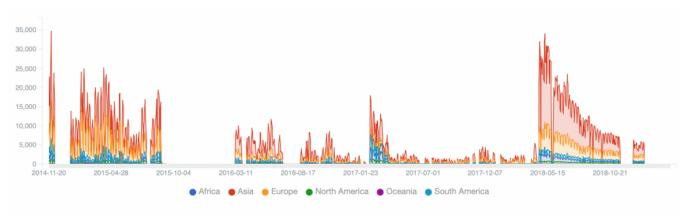
Grum (2012/2013) - peak of 153,186 on 2012-08-12, reduced to 73,910 by 2012-11-06, 50% remediation in about 3 months



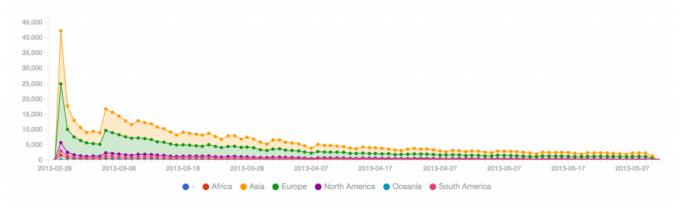
Pushdo (2013/2014) - peak of 375,898 on 2013-06-05, reduced to 180,242 on 2013-07-08, 50% remediation in about a month



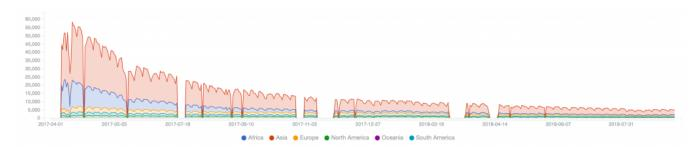
Cutwail (2014/2015) – peak of 36,662 on 2014-11-25, reduced to 16,591 on 2015-08-28, 50% remediation in about 9 months (but had repeated rebuilds/takedowns)



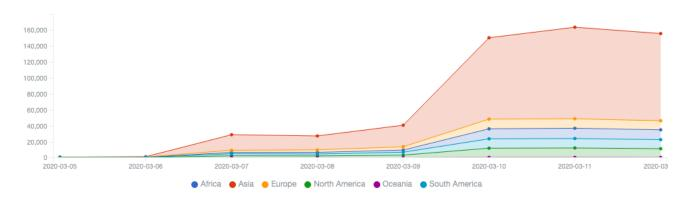
Kelihos.C (2013) - peak of 43, 124 on 2013-02-27, reduced to 17,622 by 2013-02-28, 50% remediation in first 24 hours



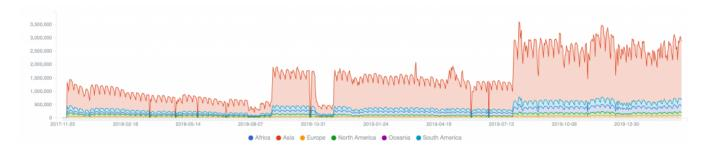
Kelihos.E (2017-2018) – peak of 58,318 on 2017-04-10, reduced to 27,836 on 2017-06-17, 50% remediation in about 2 months



Necurs (2020) - peak of 162,953 on 2020-03-11, just sinkholed, so initial days of remediation



Andromeda (2017-2020) – peak of 1,443,705 on 2017-12-05, then 1,904,451 on 2018-09-12, then 3,584,470 on 2019-09-06, with long, slow cycles towards 50% remediation



Each of these selected botnets was fairly prolific during their prime time. They have all been used to deliver much of the spam, phishing lures and malware that was received globally. Andromeda in particular continues to to resist large scale clean up.

We can use treemaps to easily visualize the relative ratios of sizes of botnet populations in different countries. Interestingly, when these treemaps are viewed side by side, there are some obvious observations that can be made about which countries the bulk of the infected victim systems of each of these botnets are located:

Mexico 20.9K	Spain 11.7K	Romania Serbia 5.6K 5K			a Italy 4.1K		mb K	Chile 3.9K
		and Herze	Greece 2.3K	Croatia 2.2K	u di .		Peru 2.1K	Cuado 1.7K
Argentina	nited State	Turkey	Egypt 1.6K	Polandr 1.2K	ugua 1.1K	akista 1K	a Julgar i 975	orocacedo 926 862
13.5K	11.11	3.31	France 1.5K	809	nican Re 535 iuatema	384	Solivintene 384 381	sta Rortugunga 377 349 333
		Venezuela 3.1K	Canada 1.4K		471 I Salvad	Belgiu	225 217	Ovenrelanuth Afiglad 200 189 188 167 Jbanikrair) Larligeroldd
Brazil	Germany	Indonesia	Algeria 1.4K	Australia	Iran 435 Paragua 416	Jordar 262	zerbaija 108	udarlepe Reuwobatemer 97 93 93 60 83 73 rilondarles e e e e e e 18 janeag
12.6K	8.2K	2.9K	ited Kingd 1.3K	597 Malaysia 558	hilippine 409 Israel 396	etherlar 253 Panam 243	Lebanon wake 100 Finland Omi 122 Arab 123 Arab Denmark Yem	Maurita of Carlos of Carlo

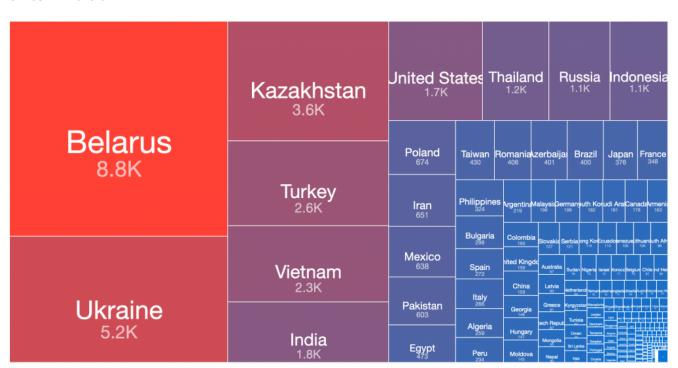
Pushdo - 2013-06-05

Mexico 30.5K	Turkey 22.4K	Thailand 12.6K	8.5K	8K	7.9K	6.3K	6K T
India	Peru 21.7K	hilippine ^{12.4K} ndonesia	5K	Serbia atem	4.4K 4.4 ustraith AB	4K 4.4K	4.3K
28.9K	Vietnam	11.9K Argentin a	Russia 3.7K	udi Aral 2.2K Cana Israel	on China rugu da Syria h Re	ner apaunis .2K 1.2K 1.2K 1.2K 1.2K 1.2K 1.2K 1.2K 1.2K 1.2K 1.2K 1.2K 1.2K 1.2K	1.2K 1K
Iran 26.9K	15K nited State	11.6K Spain 10.1K	Germany 3.2K	ed King	Belarus 534 Aija 901 Kuwa Albania 0000	ar w Zeal mas ela sur la sur l	Data Larsta Pzer 278 276 273 356 Dvenekléhio, atviag 280 277 286 276 276 Harmor Fijespanan 201 177 206 475 475 475 475 Disser Fijespanan 201 177 206 475 475 475 475 Disser Fijespanan 201 177 206 475 475 475 475 Disser Fijespanan 201 177 206 475 475 475 475 Disser Fijespanan 201 177 206 475 475 475 475 Disser Fijespanan 201 177 206 475 475 475 475 475 475 475 475 475 475

Cutwail – 2014-11-25

India	Russia 1.5K	Thailand	Ukraine 931	e Turkey 896	Pakistar 869	Iran 708	
4.3K	Azerbaijan 1.4K	Algeria 664	Georgia 539		arusNigeria 86 483	aArmenia 446	
Vietnam	Kazakhstan		419	270 269	oli lalaysieband	183 175	
3.3K	Bulgaria	China 617	Egypt 394 Mexico	Spain 162 Maced	nian Ticuadogen 134 133 128 Dnii rab Boliviahanis 83 80 70	110 1114	
Japan		Bangladesl 584	356	Poland Cambo 158 Jorda Colombia 156 Lao:	an Greece	teorocerma Nepsihan 46 45 43 41 gaptungstroattambChili 23 23 23 23 23	
Japan 2.6K	Italy 1.1K	Philippines	Drozil	Venezuela 103 154 Tunis Romania Serb	France ong Kor I Lani	1	

Kelihos.C - 2013-02-27



Kelihos.E – 2017-04-19



Necurs - 2020-03-11

India 23.3K	Iran 12.4K	Thaila 5K	nd F	Philippine: 4.4K		Pakistar 2.8K		Algeria 2.2K
	12.410	Brazil 2.1K	Colomb 1.4K	oia Italy 1.2K	_ebanoı 1.1K	Peru 1.1K	Spai 1K	in Nigeria 959
	Turkey 7.1K	Malaysia 1.9K	Banglad ⁹⁴⁹ Tunisi	771	NoroccF 703			an Tecuado 629 614
	\ r .	Venezuela 1.6K	916 Iraq 866	inican F 601 Franc	Nepali 489	486 459	9 423	Greeceulgari 414 406
Indonesia 14.9K	Vietnam 7K	Egypt 1.5K	Jnited St 840	574	382	Kuwait lau	emad Kin K 12 243 uriti Bahrai Ce	enye Chille Japar 237 236 228 041 244 236 238 041 244 245 245 245 245 245 245 245 245 245
	Mayina	Saudi Arabia	Romar 840 Serbia	553	Yemen	Canada usi 179 Usi 1 Ta	tradiungaryan 11 108 % Dwan trunny Cr tzania 65 65	
	Mexico 5.9K	Argentina 1.4K	795	551 EmirMacedo	Cambod	Urugusy So Salvado Niger Po	negal under the part of the pa	

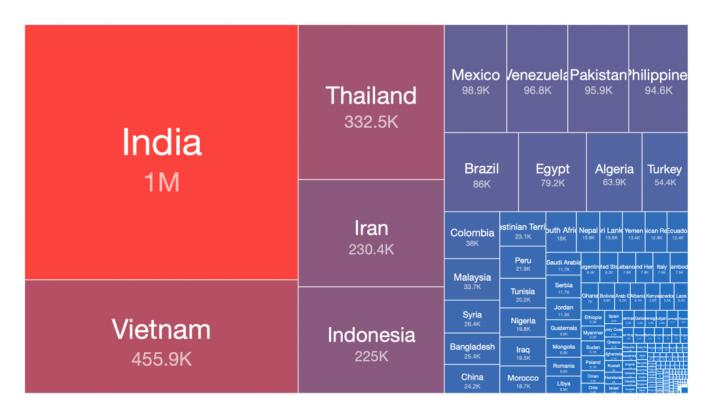
Andromeda – 2017-12-05

India	Mexico 101.9K	Thailanc 62.3K	l Brazil 56.1K	Peru 30.6K	'akista ^{29.3K}
297K	Iran	Venezuela E	EcuadorArab Eudi A		glade Iraq 9.8K 8.4K
	85.6K	Egypt 23.8K		nisiainian Tel 7.6K	Nepal lorocc 7.1K 6.9K
Vietnam 123.5K	Indonesia 79.1K	Colombia 23.3K	Serbia 6.6K rgentin Nigeria 5.3K Sri Lanka 6.6K and Herz Abania 4.2K	5.3K 5.2K	Sambodiatem 5K 4.2K Qatarondurulgar 2.5K 2.2K 2.2K
		Malaysia 22.1K	Poland 6.5K Lebanon 3.8K China 2.2K Spain 3.7K Ghana 3.7K Kuwak	Costa Rici 1.7% anam Creati 1.5% 1.5% Laos 1.7% Tanzania thiog Israel 1.7% Myanma 1.2% Acad	d Kingshrai anad Lity 1.8K 1.4K 12K 12K Fara and tagain and ban ray and tagain and ban tagain and tagain and ban tagain and tagain
Turkey 106.3K	Philippines 66.6K	Algeria -	Macedonia 5.5K	Uruguay Singapon 1.7% Sudan Australio mono 1.8% Senegal 1.8% Ozambiq France Nicaregu	

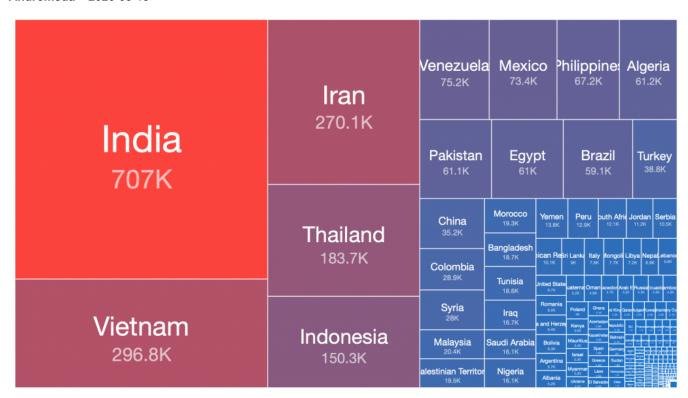
Andromeda – 2018-09-12

India 370.5K	Thailand 197.3K	Mexico 77.5K	Turkey 72.5K	hilippine ³ akistar 62.5K ^{54.6K}
		Venezuela 51.7K		ombiaudi Ara Peru inian Te 11.6K 16.2K 15.8K 15.2K
	Iran		Syria licar	n ReArab EEcuado ri Lankuth AfrSerbia 5K 8.4K 8.1K 7.4K 7.4K 6.9K
	140K	Brazil 49.5K	Iraq Mong 13.5K 6.8	goli Jordanited Sta Nepal Romani Yemen K 6.7K 6.7K 6.5K 6.5K 6.1K
Vietnam 254.4K		-	12.6K	ambod Oman ebanoind Her Ghana Kenya 4.4K 4.3K 4.3K 4.2K 4K 3.7K
	Indonesia 115.8K	Egypt 36.2K	Tunisia Lit	Sudan Suda
		Algeria 34.8K	11.4K Arge	email Abonia Coneco aprael Antonia Coneco ap

Andromeda – 2019-08-06



Andromeda – 2020-03-15



From our range of historical and current sinkhole datasets, if we take the peak 24 hours of each botnet's observed victim population, there are a number of countries where the largest victim distributions are typically found. This pattern has repeated in many of the spamming botnet networks built up and then disrupted or taken down over the past decade. Similar distributions occur in the still very large Andromeda malware dropper victim pools, which have experienced very slow remediation rates over the past three years, despite significant attention being drawn to this at industry conferences, in blog posts, through events in victim remediation feeds such as Shadowserver's <u>free daily network reports</u>, etc.

Below is a simple ordered count of which countries appear in the top 50% of victim populations for each of the above botnets:

Country	Grum 2012- 08-02	Kelihos.C 2013-02- 27	Pushdo 2013- 06-05	Cutwail 2018- 05-08	Kelihos.E 2017-04- 19	Necurs 2020- 03-14	Andromeda 2017-12-05	Andromeda 2018-09-12	Andromeda 2019-08-06	Times Features in Top 50% of Infections
India		1	1	1	1	1	1	1	1	8
Vietnam		1	1	1	1	1	1	1	1	8
Indonesia	1			1	1	1	1	1	1	7
Iran			1			1	1	1	1	5
Turkey	1		1	1		1	1			5
Mexico	1		1			1	1			4
Thailand			1	1				1	1	4
Spain	1		1	1						3
Argentina	1		1							2
Philipines			1				1			2
Ukraine		1		1						2
United States	1		1							2
Allied Arab Emirates				1						1
Belarus		1								1
Bosnia & Herzegovina	1									1
Brazil	1									1
Chile				1						1
China					1					1
Egypt					1					1
Germany	1									1
Italy				1						1
Kazakhstan		1								1
Peru			1							1
Romania	1									1
Russia				1						1
Saudi Arabia				1						1
South Korea				1						1
Turkey		1								1
Venezuela	1									1

The purpose of this comparison analysis is not to disparage any particular country, or to blame anyone for this situation (other than the cyber criminals who have been victimizing these populations for years). We have deliberately chosen to focus at a country level, rather than the individual ASN or IP level (although we do have that data available). The Shadowserver Foundation is a **public benefit** non-profit organization which gives data away for **free** each day to any vetted network owner and National CERT/CSIRT, and we have strived to help remediate these victim populations for many years now. We merely want to highlight the observed trends across a decade of spam and malware dropping botnets, to better assist defenders in protecting **all** networks, in every country.

From a global Internet security hygiene perspective, you might ask the question "After the next big takedown or disruption of the next big spamming botnet (perhaps Emotet?) – where would the victim population likely be located?" Every botnet is obviously different, as are the owner's goals and the circumstances on the Internet at that time. But 15 years of historic sinkhole data would suggest that it would likely be many of the same areas again.

These repeated botnet population patterns could be due to limited infosec budgets in certain countries, ignorance of the available (free) remediation data sources (such as Shadowserver), a lack of public awareness and good security practice guidance, larger populations of older, more vulnerable operating systems and computer hardware, perhaps a higher chance of software licensing compliance problems, or it could just be simple economic realities. Given that spamming botnets and malware droppers have proven to be highly effective, are often long lived, and are one of the primary attack vectors against the entire online world, it seems likely that countries with fewer infections will continue to be bombarded with spam and malware from similar locations in the future.

This is a obviously a complex topic, requiring more than a single blog post to do the subject justice. At a time when the physical world is dealing with the current COVID-19 pandemic and isolation is being considered, at both national and personal level, it is obviously difficult for many people to worry too much about malware and Internet-borne viruses. That is understandable, and protecting human lives needs to come first. However, we should all also think about some of the difficult challenges in maintaining good global internet hygiene, and how best the various members of the National CERT/CSIRT, network owner, Law Enforcement Agency, private sector business and ordinary members of the public can work together to help minimize the risk of another major spambot outbreak soon.

Conclusion

It has been good to work again with Microsoft and Bitsight on another major cybercrime disruption operation. We appreciate being offered the opportunity to support the final phase of their Necurs disruption effort, and to assist in what will hopefully be a rapid, effective, global remediation effort.

Thanks to the way Microsoft have managed this investigation and the civil court orders that they obtained, along with the use of RoLR for non-US TLDs, hundreds of thousands of unique daily victim IP addresses observed by the Necurs sinkholes will not only be made available to Microsoft and Bitsight's customers, but will also be available through Shadowserver's <u>free daily network reports</u> (in the Shadowserver drone feed, tagged as **type=necurs**). Some ISPs will also be blocking outbound connections to the known C2 infrastructure to further protect their end users.

This is a truly laudable effort from two private sector companies collectively trying to clean up this persistent, highly effective and impactful botnet. Regardless of whether the Necurs botnet will eventually be rebuilt, notifying – and hopefully remediating – so many victims of cybercrime is always a positive result for the good guys, and hopefully a bad day for the criminals.

If you receive an infection notification from your ISP, network owner or National CERT/CSIRT, please use anti-virus software to disinfect your computer and reduce the risk to yourself and others who might be impacted as a consequence of further malware attacks launched from your infected system. At this time in particular, we should all be aware that not only do we need to look after our own health, but we also have to think about our social responsibility towards others.

- Botnets
- Bots
- Malware
- Takedowns

« Back to News & Insights