symantec. Security Response

The Downadup Codex A comprehensive guide to the threat's mechanics.

Edition 2.0

Contents

Introduction	1
Editor's Note	5
Increase in exploit attempts against MS08-067.	6
W32.Downadup infection statistics	8
New variants of W32.Downadup.B find	
new ways to propagate	10
W32.Downadup and W32.Downadup.B	
statistics	12
Peer-to-peerpayloaddistribution	15
Geo-location, fingerprinting, and piracy	17
A lock with no key	19
Small improvements yield big returns	21
Attempts at smart network scanning	
Playing with Universal Plug and Play	
Locking itself out	27
A new Downadup variant?	29
Advanced crypto protection	30
Propagation by AutoPlay	34
W32.Downadup.C digs in deeper	37
W32.Downadup.C bolsters P2P	38
Downadup motivations	40
Downadup-related search indexes poisoned	42
W32.Downadup.C pseudo-random domain	
name generation	.43
Downadup+Waledac?	45
W32.Downadup.E-back to basics	
Connecting the dots:	
Downadup/Conficker variants	47
W32.Downadup P2P scanner script for Nmap	49
Conclusion	
Appendix A: Comparison of variant features	51
Appendix B: How do I know if I have Downadup?	

Introduction

Since its appearance in late-2008, the Downadup worm has become one of the most wide-spread threats to hit the Internet for a number of years. A complex piece of malicious code, this threat was able to jump certain network hurdles, hide in the shadows of network traffic, and defend itself against attack with a deftness not often seen in today's threat landscape. Yet it contained few previously unseen features. What set it apart was the sheer number of tricks it held up its sleeve.

It all started in late-October of 2008, we began to receive reports of targeted attacks taking advantage of an as-yet unknown vulnerability in Window's remote procedure call (RPC) service. Microsoft quickly released an out-of-band security patch (MS08-067), going so far as to classify the update as "critical" for some operating systems—the highest designation for a Microsoft Security Bulletin.

It didn't take long for malware authors to utilize this vulnerability in their malicious code. In early November, W32.Kernelbot.A and W32.Wecorl appeared, demonstrating limited success in exploiting MS08-067. Still much of the talk at the time focused on the potential havoc that could be caused by this vulnerability, as opposed to damage caused by these threats.

It wasn't until late November that W32.Downadup appeared (also called Conficker by some news agencies and antivirus vendors). This threat achieved modest propagation success, partly due to its borrowing from the work of the Metasploit Project, which had been actively developing more reliable proof-of-concept methods to take advantage of the vulnerability. The infection numbers for W32.Downadup began to steadily rise. But a limiting factor to its success was that its propagation routine depended on a publicly available GeoIP data file used to determine IP location. When the GeoIP authors decided to remove it from the location called by the worm, the absence of this file made it difficult for the worm to spread as rapidly, reducing its propagation to local networks already infected.

Not to be outmaneuvered, the Downadup authors packaged this GeoIP file within a new variant—W32. Downadup.B—along with a Swiss Army-like collection of secondary tricks in the hopes that this would help the threat spread far and wide.

This was one thing that set the Downadup worm apart from its counterparts of the last few years—its technical versatility. These secondary tricks weren't new; there were just so many of them. It scanned the network for vulnerable hosts, but didn't flood it with traffic, selectively querying various computers in an attempt at masking its traffic instead. It attempted to bruteforce commonly used network passwords. It took advantage of Universal Plug and Play to pass through routers and gateways. And when the network proved too secure, it used a rather clever AutoPlay trick to get users to execute it from removable drives.

The threat even protected itself from takeover. Transferred payload files were encrypted, as well as digitally signed, and only the Downadup authors had the key. A "hotpatching" routine for MS08-067 prevented further exploitation by other attackers or threats. The threat's authors went to great lengths to prevent buffer overflow exploitation of their own code. No one was going to hijack this worm's network of potential bots.

But the hidden danger behind all of this was the potential payload—Downadup contained the ability to update itself or receive additional files for execution. Again, not a new technique, but in this case the threat was generating a list of 250 new domains to connect to—every day. Any one of these domains could potentially contain an update that, if downloaded, would allow the threat to perform further malicious actions. What sort of actions? Anything the authors wanted really. Not only that, but the threat contained its own peer-to-peer (P2P) updating mechanism, allowing one infected computer to update another. Blocking access to the domains might protect you from one vector, but blocking a P2P update is a different matter.

Infection rates began to decline in mid-February, as news of the threat spread and network administrators that had not applied MS08-067 scrambled to protect their networks. This could be in part due to the fact that, with propagation success, the threat garnered a significant amount of attention. The domains meant to update the threat were being closely watched by security vendors, researchers, and the media.

This attention isn't surprising given the threat's complexity and the way it has utilized so many time-tested malicious code tricks, reinventing a few along the way. There is no doubt that Downadup has been the hot topic for 2009 thus far, and this attention has generated a considerable amount of research.

All was quiet on the Downadup front, that is until early March, when W32.Downadup.C began to appear on previously infected Downadup computers. More of an update than a new worm, this version didn't include a propagation technique. New to this version was a function to end a variety of security-related processes. And where previous versions generated a list of 250 daily domains, this one created 50,000.

To date, Symantec Security Response published 14 blog entries detailing the various features of Downadup between November 2008 and February 2009. This included a multi-part analysis of the features of the worm, where each entry in the series focused on a particular function. This paper brings these entries together into one source.

As information on our blog was released on a day-by-day basis, this paper is organized chronologically, not only covering the technical aspects, but also providing the historical context on the emergence and growth of the Downadup worm. And to provide a view of the whole picture, this paper also includes new, as-yet unpublished entries from our researchers.

As a comprehensive collection of our analysis of the worm, we present The Downadup Codex.

Introduction to Edition 2.0

The first edition of The Downadup Codex was written and published shortly after W32.Downadup.C was discovered in the wild. Gone were the exploit mechanisms that so successfully spread the previous variants and caught the attention of the mainstream media. However, this variant would go on to generate even more attention than its predecessor, garnering the family an almost certain cult-like status in the history of malicious code.

It seems that the purpose of W32.Downadup.C wasn't to cast a larger net, but rather bolster the strength of its botnet. This Downadup variant focused more on the security mechanisms of the computers it compromised, ending processes and services and modifying registry entries. W32.Downadup.B had hampered attempts to contact security-related websites, and this new variant also carried on the tradition.

The release of W32.Downadup.C also saw an expansion of its peer-to-peer (P2P) capabilities. Since the MS08-067 exploit code was removed from this variant, and the previous P2P functionality relied upon it, the feature had to be rewritten from the ground-up. With enhancements to the bootstrapping techniques, the digital signing of files transferred, and a custom P2P protocol, this rewrite resulted in a more robust and reliable method for updating the botnet.

But the feature in W32.Downadup.C that raised this threat family's prominence in the public's eye more than anything was a date appearing in the threat's code—April 1, 2009. Yet the reaction to this date was much more interesting than the actual, expected behavior. As the date approached, more and more attention was given to the threat, along with a king's ransom in speculation. What would it do? Would it download updates? Would it in-

stall other threats? Would it bring about an end to the Internet as we know it?

In the end the threat did exactly what it said it would do on April 1st— it began generating 50,000 domain names a day, then checked a selection of 500 of them for updates. And that was it. There were plenty of signs of this as well. For example, much of the code in Downadup is encrypted, packed, and heavily obfuscat-

Figure 1 The infamous April 1, 2009 date in W32.Downadup.C

checkTriggerDate_2009_0	34_01:
стр	<pre>[ebp+12Ch+varSystemTime.wYear], 2009</pre>
ja	short checkSomeFlag
jnz	<pre>short randomizeSleepTime_and_loop</pre>
стр	<pre>[ebp+12Ch+varSystemTime.wMonth], 4</pre>
ja	short checkSomeFlag
jnz	<pre>short randomizeSleepTime_and_loop</pre>
стр	<pre>[ebp+12Ch+varSystemTime.wDay], 1</pre>
jb	<pre>short randomizeSleepTime_and_loop</pre>

ed, making deconstruction and analysis of the threat difficult. However, none of these techniques were used on the part of the code that contained the April 1st date. If this was the doomsday it was made out to be, why would this date appear so conspicuously in the code? There was also plenty of circumstantial evidence that Downadup was being set up to distribute security risks such as misleading applications and adware, rather than for any sort of movie-plot scenario. But the true purpose of Downadup didn't begin to become clearer until April 8, 2009.

In many ways, April 8th was what many thought April 1st was supposed to be. Not only did a new variant emerge (W32.Downadup.E), but two other risks (W32.Waledac and SpywareProtect2009) appeared on Downadup-infected computers as well.

While confusing at first how all these risks interrelate, there is indeed a common theme tying them all together—the P2P network of W32.Downadup.C. W32.Downadup.E was initially seeded into this P2P network, by an attacker linked to Downadup, and then spread to other W32.Downadup.C-infected computers through the network. Similarly, instructions were seeded into the P2P network, telling the compromised computers to download W32.Waledac from a predetermined location. Once W32.Waledac was installed, it in turn downloaded a copy of SpywareProtect2009.

The W32.Downadup.E variant didn't usher in a new era of Downadup-related mayhem either. As was the case with W32.Downadup.C, this version's goal seemed to be to strengthen its hold on computers already compromised by previous variants, instead of focusing on locating and recruiting new computers into its botnet. W32. Downadup.E included a minor update for W32.Downadup.C, and bizarrely enough, it contained a feature to delete itself on May 3, 2009. W32.Downadup.E's most likely purpose was to actively seek out W32.Downadup.B-infected computers and update them. It did this by utilizing a feature included in W32.Downadup.B's hotpatching function. When a hotpatched computer is pinged by another Downadup exploit attempt, it has the ability to recognize the shell code coming in as another Downadup. It responds back to the exploiting computer, telling it that it is W32. Downadup.B and asks if it has any updates that it can send. A W32.Downadup.E-infected computer responds by sending a copy of itself, which the W32.Downadup.B computer will install.

Since April 8th, the Downadup authors have been relatively quiet. But that's not to say that the threat has lost its hold in the wild. In many ways it has sunk its teeth in, making it that much more challenging to eradicate once it has taken hold. To combat this, we've consistently updated our removal tools, and even worked with the development team behind NMap to develop a script to detect the activity of the W32.Downadup.C P2P network, making it easier to locate and then remove infections.

Still confused by the alphabet soup that is the Downadup family? Along with eight new blog entries, this edition of The Downadup Codex now includes a series of appendices to help with the detection and classification of Downadup.

We present to you The Downadup Codex, Edition 2.0.

Editor's Note

This paper is a collection of all current Downadup research published through June 2, 2009. As with any constantly evolving threat, new variants could present themselves at any time and may render portions of this report out-of-date. Since Downadup appears to be one such threat, we will attempt to release updated editions of this report periodically, as new information presents itself.

Edition 1.0

Originally published March 13, 2009.

Edition 2.0

Originally published June 2, 2009.

Expanded introduction for new edition.

Added eight new blog entries.

Added Appendix A, "Downadup features", and Appendix B, "How to know if you have Downadup?"

Corrected minor typos and improved quality of some images.

Increase in exploit attempts against MS08-067

Originally published November 22, 2008 by the Security Intel Analysis Team

Microsoft Security bulletin MS08-067 was an out-of-band security update that was released on October 23, 2008, to address a critical remotely exploitable vulnerability that was being exploited in the wild. The Microsoft Windows Server Service RPC Handling Remote Code Execution Vulnerability that was addressed by the patch affects Windows 2000, XP, Server 2003, Vista, and Server 2008 to varying degrees. Ultimately the issue can be exploited by a remote attacker to install malicious applications on a target computer without the victim's knowledge.

Microsoft released a detailed matrix describing the risk that this vulnerability presents to different versions of Microsoft Windows. When reading this matrix it becomes clear that this issue is exploitable by an unauthenticated attacker on Windows 2000, Windows XP, and Windows 2003. But, it is not exploitable on default configurations of Windows XP because the Windows Firewall blocks connect attempts to the required RPC interface. However, if the firewall is disabled, or the firewall is enabled but file/printer sharing is also enabled, then the issue is remotely exploitable on Windows XP. An attacker would need to authenticate to Windows Vista and Windows Server 2008 in order to exploit this issue.

Several public exploits are currently available that leverage this issue. Typically an exploit needs to be reliable for a worm to incorporate the exploit into its propagation routines. The nature of this vulnerability made it difficult for exploit authors to construct a single exploit that would successfully leverage the issue for all versions of Microsoft Windows at once. So, exploits were released that targeted specific versions of Microsoft Windows first, and the first public exploit to surface that wasn't a simple crash proof-of-concept leveraged the issue on Microsoft Windows platforms that were localized for traditional Chinese markets. Over the past month, exploit authors have discovered far more reliable methods to exploit this vulnerability and have released more stable exploits. The most reliable public exploit is incorporated into the Metasploit Framework—it contains many configurations that can be used to leverage this issue for a large array of Windows versions.

When we first noticed worm-like malicious applications exploiting this vulnerability they were using the primitive exploits that were available at the time. In other words, exploits that targeted Chinese Windows systems. However, over the last 24 hours we are observing a new worm. It exploits MS08-067, but it uses the routines from the Metasploit Framework to exploit the following platforms:

- Windows 2000 Universal
- Windows 2003 SP1 English
- Windows 2003 SP2 English
- Windows XP SP2 English
- Windows XP SP2 Arabic
- Windows XP SP2 Portuguese
- Windows XP SP2 Russian
- Windows XP SP2 Danish
- Windows XP SP2 Dutch
- Windows XP SP2 Finnish
- Windows XP SP2 French
- Windows XP SP2 Greek
- Windows XP SP2 Hungarian
- Windows XP SP2 Hebrew
- Windows XP SP2 Italian
- Windows XF SF2 Norwegian
- Windows XF SF2 Norwegia
 Windows XD SD2 Dolish
- Windows XP SP2 Polish
 Windows XP SP2 Italian
- Windows XP SP2 Italian
- Windows XP SP2 Spanish
 Windows XP SP2 Spanish

The routine to attack Windows 2000 systems is very reliable; however, at the moment, the reliability of the routines that attack other platforms is not known.

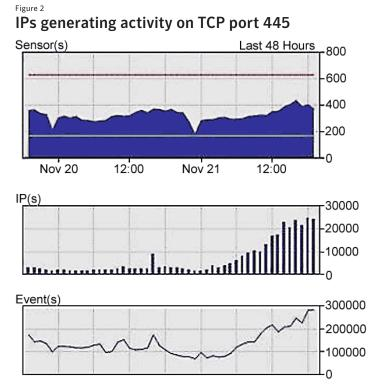
The worm targets TCP port 445 to exploit the issue, and if it successfully exploits the issue, the worm then creates an HTTP server on the compromised computer on a random port, for example:

http://[EXTERNAL IP ADDRESS OF INFECTED MACHINE]:[RANDOM PORT]/[RANDOM STRING]

The worm then sends this URL as part of its payload to remote computers. Upon successful exploitation, the remote computer will then connect back to this URL and download the worm.

We are currently observing an increase in IPs generating activity over TCP port 445 and we believe that this activity is at least in part related to the propagation of this malicious code, as shown in figure 2.

SANs are also reporting a spike in activity on TCP port 445. However, this was not the main reason behind our ThreatCon update. The aggressive propagation of this malicious threat in our honeypot network was the main reason behind the update. We decided that the activity was significant enough to remind our customers of the importance of installing the MS08-067 updates. Symantec antivirus currently detects this threat as W32.Downadup, so please make sure that your antivirus software is up to date.



We also recommend that the following mitigating strategies are applied:

- Block access to TCP port 139 and 445 at network perimeters.
- Ensure that computers that are connected to the network have host-based firewall software installed.
- Ensure that antivirus software is installed on all clients connected to the network and that the software is up to date.

And, please install the update from MS08-067 as soon as possible. Microsoft has suggested a number of additional workarounds in the security bulletin, such as disabling the browser service. We advise customers to review their suggestions as well.

Symantec IPS will detect and block this attack with the following signatures:

- MSRPC Server Service Buffer Overflow
- RPC Server Service BO2

W32.Downadup infection statistics

Originally published January 6, 2009 by the Security Intel Analysis Team

The W32.Downadup worm was the first worm discovered in the wild that was successfully leveraging MS08-067 in a widespread fashion. Symantec carried out an in-depth analysis of this threat and discovered that infected hosts will generate 250 pseudo-random domain addresses each day, in preparation of attempting to contact them later on to download and execute an update binary.

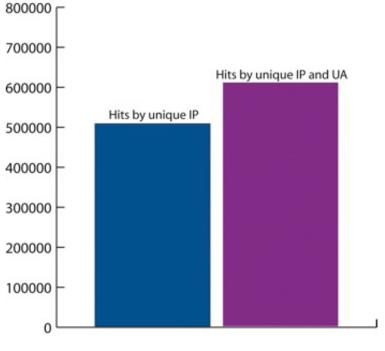
This is an interesting and increasingly popular technique that malicious code authors have been deploying. It allows them to more easily evade domain and server takedowns, because until they choose to register a domain associated with a given day, the security industry is unable to know for sure which domain will be used and therefore has little to target. Fortunately, by reverse engineering the domain-generation algorithms, we are able to proactively identify and blacklist the domains.

What's also interesting about this method of obtaining binary updates is that it does allow for the number of infections to be approximated by monitoring contact attempts against generated domains. By pre-calculating and registering future domains, the Symantec Intelligence Analysis Team was able to observe contact attempts made by numerous infections. Over the course of a week, we observed over three million unique IP addresses attempting to obtain a download file from our server. However, we believe that the number of infections is higher than this estimate due to multiple internal infections that may be using network address translation (NAT) behind a single external IP address. Also, it's possible that an infected computer does not contact all 250 generated domains each day. If this latter possibility is the case, then we may only be seeing a subset of the actual total number of infected computers in this bot network.

For instance, we have been able to show that multiple infections are coming from a single IP address by identifying unique user-agent strings coming from the same IP. The following graph shows the statistics, over a 72-hour period, of unique IP addresses versus unique IP address and user-agent pairs, as shown in figure 3.

While on the topic of user-agents, when contacting one of the generated domains to obtain a binary, an infected computer sends a specific user-agent string as part of the HTTP request. User-agent strings contain version information about the associated operating system (OS) and Web browser, and can be used to collect interesting statistics. For example, Windows XP SP1 can be identified by a user-agent containing Windows NT 5.1. Systems running Windows XP SP2 and later can be identified by Windows NT 5.1; SV1. By analyzing the user-agent strings associated with each unique request, we are able to approximate the distribution of infected operating system types. The following graphic shows the OS distribution observed over a 72-hour period, as shown in figure 4.

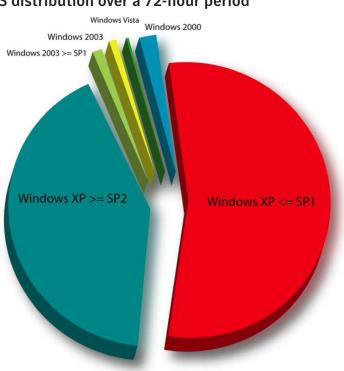
Figure 3 Unique IP addresses vs. Unique IP address and user-agent pairs



As can be seen, the most commonly infected systems appear to be Windows XP SP1 and earlier. Over 500,000 of the infected computers that contacted our server were running these operating system versions. Close behind was Windows XP SP2 and later systems. Windows 2000 and Windows 2003 had smaller shares.

We believe that the W32.Downadup propagation routine has been very aggressive. It will continue to infect computers in the near future and receive updates via the aforementioned mechanism. Symantec discovered a new variant of this worm on December 30, 2008, dubbed W32.Downadup.B. This updated version contains additional propagation routines and what appears to be an altered domain generation routine. It's not currently known if this new version was seeded to W32. Downadup infections or has independently spread through its own propagation routines.

We strongly encourage all users to ensure that the patches available in MS08-067 have been applied and that antivirus products are fully up-to-date to ensure that this threat does not find its way onto computers.



Infected operating system distribution

OS distribution over a 72-hour period

Figure 4

New variants of W32.Downadup.B find new ways to propagate

Originally published January 9, 2009 by Symantec Security Response

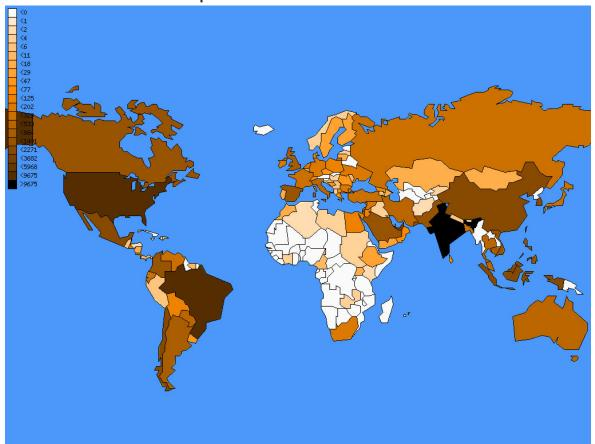
Symantec has observed an increase in infections relating to W32.Downadup over the holiday period and is urging organizations to apply the patch for Microsoft Windows Server Service RPC Handling Remote Code Execution Vulnerability as soon as possible.

A new variant of this threat, called W32.Downadup.B, appeared on December 30th and can not only propagate by exploiting the Microsoft Windows Server Service RPC Handling Remote Code Execution Vulnerability, but can also spread through corporate networks by infecting USB sticks and accessing weak passwords. These propagation methods are nothing new; W32.Spybot, W32.Randex, and W32.Mytob variants all use almost identical methods to spread, but this variant requires more effort to protect corporate networks.

W32.Downadup.B creates an autorun.inf file on all mapped drives so that the threat automatically executes when the drive is accessed. The threat then monitors for drives that are connected to the compromised computer in order to create an autorun.inf file as soon as the drive becomes accessible. The worm also monitors DNS requests to domains containing certain strings and blocks access to those domains so that it will appear that the network request timed out. This means infected users may not be able to update their security software from those Web sites. This can be problematic as worm authors generally dish out new variants constantly.

Symantec researchers are seeing considerable detections of both variants of W32.Downadup and W32. Downadup.B. As illustrated by the following infection maps based on data from the past 60 days, the infections are geographically quite widespread. The highest infection rates typically correspond to countries with high rates of computer/Internet usage.

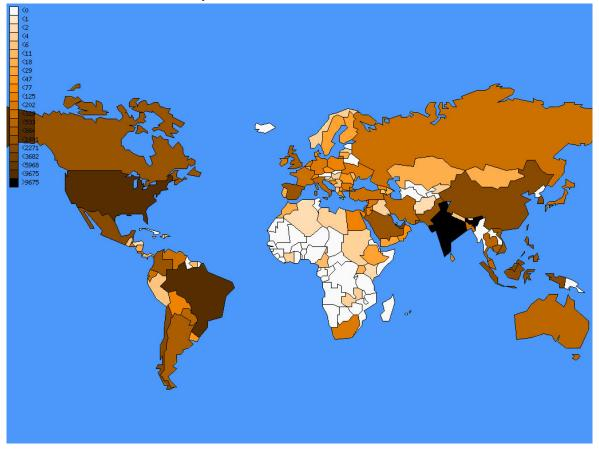
Figure 5



Infections of W32.Downadup

Figure 6

Infections of W32.Downadup.B



Symantec strongly encourages users to patch their system against the Microsoft Windows Server Service RPC Handling Remote Code Execution Vulnerability, take steps to control the execution of applications referenced in the autorun.inf files that may be located on removable and network drives, and enforce a strong password policy on all computers within their networks. Particularly during holiday periods patch updates can be missed and is an opportune time for malware to spread. Consider implementing an automated patch management solution to help mitigate risk.

Click here to obtain more information about how to prevent a threat from spreading using the AutoPlay feature.

W32.Downadup and W32.Downadup.B statistics

Originally published January 16, 2009 by the Security Intel Analysis Team

As regular readers of the Symantec Security Response Blog know, we've been monitoring W32.Downadup statistics for some time. We've previously published two blog entries regarding infection statistics for both the .A and .B variants. The Symantec Intelligence Analysis Team has been monitoring infections since mid-December. We recommend that readers familiarize themselves with the information in the previous blogs, as well as the Symantec Security Response writeups for the worm, before reading the rest of this article.

W32.Downadup is an extremely interesting piece of malicious code and one of the most prolific worms we've seen in years. This is largely attributed to the fact that it is capable of trivially exploiting users who are running unpatched Windows XP SP2 and Windows 2003 SP1 systems. Other worms released over the past few years have largely targeted older system versions, which have an ever decreasing distribution.

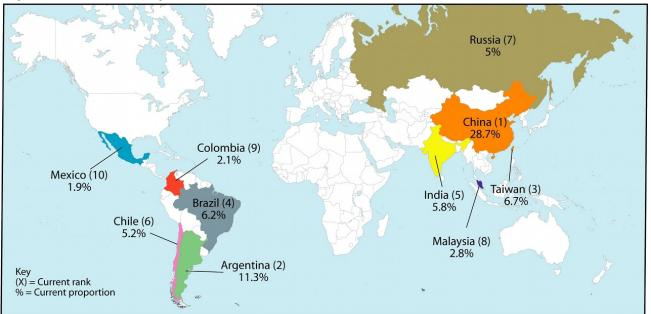
The Symantec Intelligence Analysis Team has recently begun monitoring W32.Downadup.B infections using the same method used to monitor W32.Downadup. Basically, both worms use custom date-based algorithms to generate 250 domain names per day. These domains are then contacted by each infection in an attempt to obtain an update binary. By reverse engineering the algorithms and generating tools to mimic the domain generation routine, we are able to predict domains that will be contacted by infected systems on future dates. We take advantage of this knowledge by preemptively registering domains that will be queried in the future and on the associated day, logging all of the results.

The logs can then be used to tell us a number of interesting things. The string below is an example of what one of the log entries looks like:

x.x.x.x [16/Jan/2009:09:45:09 -0700] "GET /search?q=0 HTTP/1.0" 404 282 "-" "Mozilla/4.0 (compatible; MSIE 6.0; Windows NT 5.1; SV1)"

First, we get the connecting IP. This could be an externally facing infected system or an Internet gateway used by multiple systems using network address translation (NAT). Access to the IP addresses allows us to roughly approximate (although conservatively) the number of infections and also geographically map out infection density. For instance, the following image illustrates the top 10 countries by W32.Downadup infection count.

Figure 7



Top ten W32.Downadup countries

The IP data shows us that China and Argentina are by far the most infected areas. Both East Asia and South America are the main areas of infection. In total we've observed over three million unique IP addresses infected with W32.Downadup.

The logs also tell us other valuable information. In our previous blog entry, we showed the operating system distribution of infected systems. These can be obtained using the User-Agent string sent to the server when querying for the update. The User-Agents also allow us to more accurately approximate the total number of infections. By creating unique pairs of IP addresses and User-Agent strings, we can identify additional systems that are using NAT behind a gateway. This still does not give us the total picture; however, it does reveal a significant number of additional infections. For instance, as mentioned previously, we observed three million unique IPs, but we also observed 3.7 million unique IP / User-Agent pairs.

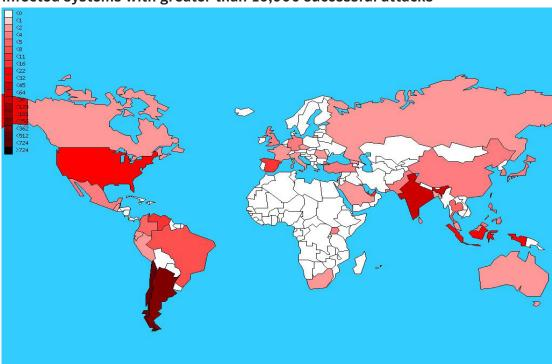
There is one more piece of interesting information that can be obtained from the logs. That's the infection count reported by the infected system, using the q= parameter. The value used to populate this field is updated by the infected and attacking system every time an incoming connection is made to the infected system over HTTP for downloading a copy of the W32.Downadup binary. Connections are triggered through successful exploitation of the MS08-067 vulnerability.

The q= value is most interesting to us for the purposes of identifying aggressive and potentially longer term infections. The former allows us to identify possibly large and vulnerable internal networks. The latter allows us to speculate (although tentatively) on possible infection starting points. Originally we believed that this field may be valuable for calculating total infection counts, however we believe that this is inaccurate and our reasoning for this be will explained shortly.

Of the approximately three million W32.Downadup infections observed, we chose to map out those that appeared to be very successful in their exploitation efforts. We isolated all infected systems that reported a total number of successful attacks greater than 10,000. This allowed us to isolate just over 1,100 infected systems. Most ranged between 10,000 and 50,000 reported attacks. Two systems, located in Argentina, reported over 100,000 successful attacks. The following map shows geographic density of the infections reporting these attacks:

Figure 8

Infected systems with greater than 10,000 successful attacks



The map shows that Chile and Argentina have the highest density of infections, reporting high quantities of attacks. This corresponds to the previously shown image of top infection areas, with Argentina in second place and Chile in sixth. Although we can't say conclusively, the higher infection counts of these systems may be indicative of the longevity of infection and could therefore be an indicator as to the starting point of infection. There is no real way to know for sure at the moment, but it is an interesting possibility nonetheless.

As noted earlier, we feel that using the q= parameter to approximate a total infection count is inaccurate. It does indicate the total number of successful exploitation attempts and subsequent malware uploads; however, this may in fact not be an indicator of successful infection. Consider, for instance, a system that has antivirus software running with up-to-date definitions, but is not patched against the MS08-067 vulnerability. An infected system could successfully exploit this host and upload a copy of the worm; however, due to the antivirus technology on the system this would not represent an infection. Now, given the system was not infected and therefore did not have the vulnerable code hot-patched (a feature of the worm), it is still open to attack by other infected systems. As such, a single vulnerable system with up-to-date antivirus could result in many infections misreporting their infection count. Then, realistically assume that numerous systems on the net are vulnerable to MS08-067 but may be impervious to infection and you start to see a large amount of skewing.

As further consideration, take the previous example of aggressive infections. We observed approximately 1,100 systems contacting our server, which reported over 10,000 infections (in fact many were 200-500% more than this). If these numbers were to be believed, these 1,100 systems would be responsible for 11 million infections. If we were to accumulate the observed q= values for all 3.7 million uniquely identifiable W32.Downadup infections we've observed, we feel that this value would be extremely large and would likely be very inaccurate.

The last major point of interest related to the statistics we've collected are the W32.Downadup.B numbers. We recently began monitoring these infections and used a list of 600,000 unique IP addresses known to be infected with this variant. We compared these IP addresses with the 3 million unique W32.Downadup IPs and came up with a surprising result. Only approximately 68,000 IPs are duplicates. First of all, this tells us that W32. Downadup infected systems were not used to seed the W32.Downadup.B binary. It would seem that the pseudo-random domain-based update mechanism has not yet been utilized. Second, it tells us that, given the large number of systems already infected with the .B variant, it is likely seeing large success over the new propagation vector that involves brute-forcing file shares. Because W32.Downadup will patch the system against further exploitation of MS08-067, it makes sense that there would not be as much cross-over of IP addresses.

Some of the cross-over can be written off as systems that were infected with W32.Downadup having been disinfected. Others may be that a system infected with W32.Downadup, which is no longer vulnerable to the MS08-067 vector, may still be vulnerable to file share brute-forcing. Additionally, some of the cross-over is likely coming from systems being infected through USB key transfer (another propagation vector leveraged by the .B variant) that are behind a shared gateway, and thus the same IP address, as systems infected with the original variant.

We're continuing to collect and analyze data related to infections, documenting how this worm family evolves, and watching to see if the domain-base update mechanism used. This is by far one of the most prolific worms in many years and has an extremely large infection base that could do a lot of damage.

Peer-to-peer payload distribution

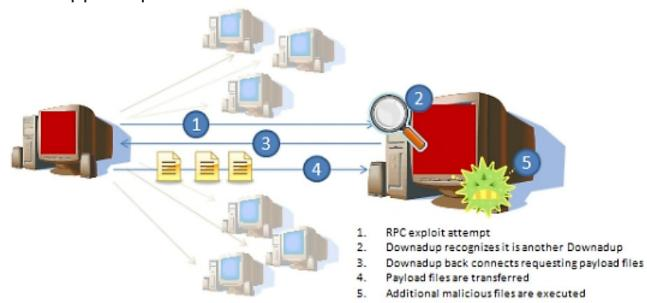
Originally published January 19, 2009 by Eric Chien

While many researchers, including us, are speculating on the magnitude of infections from Downadup (a.k.a. Conficker), we are also all waiting for the other shoe to drop. At this point, Downadup has replicated to potentially millions of machines but there has been no additional payload—yet. Ten years ago, just replicating was enough motivation in creating malicious code, while today the vast majority of malware has a monetary motivation. Based on previous variants and characteristics of the code, we believe the worm is associated with a well-known malware gang that has previously distributed a variety of adware, and more recently misleading applications (a.k.a. rogue antispyware products).

The worm actually has two mechanisms to receive additional payload files. One has been reported on widely, in which a list of domain names is generated every day and contacted for updates. Eventually, one of these domains is likely to be registered by the malicious code authors where they will host the additional payload file. However, security vendors such as Symantec are also watching these domains, which make them less than ideal for the malware authors, especially if they are quickly shut down.

So, another mechanism exists to distribute the payload files and it is more difficult to track and equally more difficult to shut down. The worm uses a (potentially inefficient) peer-to-peer (P2P) mechanism that allows it to share files between infections.

Figure 9



During the process shown above, Downadup not only patches the RPC vulnerability in memory, but uses this patch to recognize incoming exploit attempts from other Downadup-infected machines. The worm is able to analyze the incoming shellcode and checks if it matches its own exploit shellcode. If the shellcode matches, information is extracted from the shellcode that allows the worm to connect back to the other infected machine. This "back connect" uses the HTTP protocol, but on a randomly selected port. The other infected machine then responds with a packet of data consisting of the payload files.

Downadup can transfer multiple payload files using this mechanism. Each is possibly encrypted (or at least digitally signed) and contains a header containing a file identifier and a date timestamp. The file identifier allows the worm to check if it already knows about this file and determine if it needs to be updated. The date timestamp is used as an expiration date and if the file is past its expiration date, it is discarded. The payload files are continually reviewed and those that are past their expiration are culled. These payload files are then saved in the registry and provided when other peers request them and allows the payload files to be maintained across reboots.

Downadup peer-to-peer mechanism

These payload files can then either be saved to disk and executed or loaded directly to memory. Thus, additional payload files can end up being executed with no files hitting the disk.

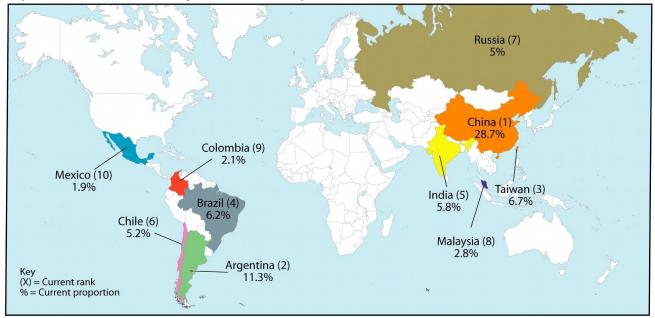
So, while we know Downadup's method of operation, we still await its motive.

Geo-location, fingerprinting, and piracy

Originally published January 20, 2009 by Patrick Fitzgerald

Downadup has been the most prolific worm that we have seen for some time. While as a part of this series we are documenting some of the more interesting, technical sides of this threat, other non-technical aspects of this threat also present noteworthy issues. The map below shows the top 10 countries rated by infection prevalence.

Top 10 countries ranked by W32.Downadup infections



As shown in figure 10, China has almost three times as many infections as the second-most infected country, Argentina. Even more notably, some of the nations with higher computer usage such as the United States or Korea are trailing considerably. So, what is causing this skew?

Downadup uses an remote procedure call (RPC) exploit as its main vector for propagation. This exploit is only effective against machines that have not applied the MS08-067 patch. In addition, the ability to exploit the vulnerability effectively requires knowledge of both the operating system (OS) version (e.g. Windows XP vs. Windows 2003) and the language of the targeted machine. Figure 11 is a snippet of a larger list in Downadup of configuration values needed for different versions and languages.

```
Figure 11
```

Downdup configuration values: snapshot

```
<5, 9, 780E1FCBh, 0, 0, 0> ; Windows 2003 SP0
<6, 9, 7C90568Ch, 7C027CFAh, 7C86FED3h, 7C83E413h> ; Windows 2003 SP1
<7, 9, 7C86BEB8h, 7C01E84Eh, 7C86A01Bh, 7C83F517h> ; Windows 2003 SP2
<2, 9, 7801C824h, 0, 0, 0> ; Windows XP
<3, 9, 6F88F727h, 6F8916E2h, 0, 0> ; Windows XP English
<3, 1, 6F08F727h, 6F0916E2h, 0, 0> ; Windows XP SP2 Arabic
<3, 416h, 596FF727h, 597016E2h, 0, 0> ; Windows XP SP2 Portuguese
<3, 804h, 58F8F727h, 58FC16E2h, 0, 0> ; Windows XP SP2 Chinese (Simplified)
```

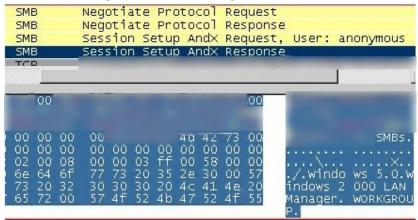
First, to attempt to determine which version of Windows the remote host is running, Downadup fingerprints the remote host by sending an SMB Session Setup Request. The remote machine provides the OS version and service pack as part of its response. For example, figure 12 below shows a remote host responding with Windows 2000 as its OS version.

The second, and more difficult step, is determining the remote machine's language version. Downadup guesses at the language version by using IP geo-location. Recent versions of Downadup contain RC4 encrypted IP geo-location information. By looking up the remote machine's IP address in the geo-location information, Downadup

is able to match the IP address to a country and then maps that country to a particular language. Downadup's geo-location data appears more effective for certain countries such as China and Argentina.

It should be noted that these techniques are far from 100% reliable and in some cases cannot even be utilized (for instance, private IP addresses in a NAT setup). In these cases, Downadup guesses at the version of the remote host and uses a set of mostly ineffective defaults for the language, except for Chinese and Brazilian Portuguese. If the existing

Figure 12 W32.Downadup remote host response



host is Chinese or Brazilian Portuguese, Downadup will assume the remote host is Chinese or Brazilian Portuguese. This likely provides increased efficacy in countries such as China and Brazil.

A second possible explanation for the skew is that on October 20, 2008, Microsoft rolled out an updated Windows Genuine Advantage (WGA) system to help combat the high rate of piracy of its Windows platform. One of the side effects of this policy is that people using illegal copies of Windows will be more likely to disable automatic updates from Microsoft. The fear is that a subsequent update may adversely affect their experience with Windows in a similar way the "black screen" that affected many users in China operating illegal copies of Windows. Without automatic updates, it is highly unlikely that many of these users are manually installing critical updates such as MS08-067.

Figure 13 shows the rate of software piracy in 2006.

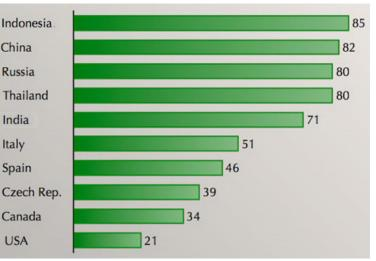
What is interesting about the data shown in figure 13 is that China, India, and Russia all have a high percentage of pirated software in use and these countries also feature in the top 10 countries ranked by W32.Downadup infections, as shown in figure 10 above. The lack of patching due to piracy may be a contributory factor to high infection rates in those countries. People with illegal copies of Windows who choose to disable automatic updates can create an ideal breeding ground for malicious code authors to proliferate their wares.

So, the bottom line is that while Downadup has been highlighted in the press due to extremely high infection numbers, not all countries are affected equally. Some residents of certain countries may be wondering what all the hype is about, while others can't understand why they haven't heard more about it.

Figure 13

Software piracy in selected countries, by percentage (2006)

Source: http://arstechnica.com/news.ars/post/20080122-bsa-piracy-economic-impact-is-tens-of-billions-of-dollars.html



A lock with no key

Originally published January 21, 2009 by Ka Chun Leung

Figure 14

We know that W32.Downadup.B is aggressive when it comes to infecting computers. So, let's talk about some of the tricks it uses to stay on a computer once an infection is successful. One of our test computers was infected with W32.Downadup.B. I scanned it with an old, original shipping version of Norton Antivirus 2006 and the following error message appeared:

Error message from old version of Norton AntiVirus 2006 Norton AntiVirus Error symantec. Unable to open the file C:\WINDOWS\system32\rkabg.dll. The file is in use by another program or you don't have permission to open the file. Close the file before scanning. If you are still unsuccessful, restart Windows in safe mode and scan again. Click here to go to Symantec Technical Support Knowledge Base... 3019,2 OK

A process on the computer has "locked" the file, which prevents anybody else from accessing it. Now, antivirus software has many ways of getting around this sort of lock. Why isn't it working here?

When W32.Downadup.B infected this computer, we saw it drop the file C:\WINDOWS\system32\rkabg.dll and then watched it install itself as a service (in this case as "bmumwkvn") in the netsvcs service group. So, I should be able to unlock the file by stopping this service.

humwkyn Prop	erties (Local Computer)
General Log On	Recovery Dependencies
Service name:	bmumwkyn
Display <u>n</u> ame:	bmumwkvn
Description:	A
Path to executat C:\WINDOWS\	ole: System32\svchost.exe -k netsvcs
Startup typ <u>e</u> :	Automatic
Service status:	Stopped
<u>S</u> tart	Stop <u>P</u> ause <u>R</u> esume
You can specify from here.	the start parameters that apply when you start the service

However, the service was already stopped. A closer look at the running services and processes on my computer reveals nothing suspicious, but something must be maintaining that lock. Process Explorer from Sysinternals (now a part of Microsoft) has a useful feature to find which process is accessing a file.

Process Ex	plorer S	earch	31 B B B		
Invalia er DLL	aubatring	g: rkabo	ıdil	Search	Cancel
landle or DLL	subsung	a. Incope	,		-
Process		Type	Handle or DLL		

Svchost.exe—the process that hosts the service created by W32.Downadup.B—is holding the lock and running, even though the W32.Downadup.B specific service isn't stopped. Some further analysis reveals that the W32. Downadup.B service runs when the computer boots. It then injects code into the service host before unloading itself. This trick works against a surprising array of different antivirus software.

After closing the file handle in Process Explorer, the scan works as expected.

Figure 17 Working scan aft	er closing	g file handle		
😢 Norton Anti¥irus - Sc	an			
Manual Repair	- Risks			more inf
1 Remaining Risk				
These risks have not be to take the recommende			he Symanitec website, se	lect a risk name. Click OK
Name	Risk	Warning	Details	Action
W32.Downadup.B	High		Virus	Repair*

So, while this may have been an issue in 2006, up-to-date versions of Symantec's products no longer have this issue. Unfortunately for this and other threats, those users with unpatched older products are alerted anyway (even without the signature detecting the threat) due to the fact the file is locked.

Don't forget—if you believe your computer may be infected with Downadup and are having trouble detecting and removing it, you can always download our free fixtool.

Small improvements yield big returns

Originally published January 22, 2009 by Elia Florio

Back in November 2008, Symantec raised the ThreatCon level in response to a significant increase of exploitation activity of MS08-067, even when other vendors were still downplaying or ignoring this large increase of network attacks. This was just the beginning of Downadup saga.

W32.Downadup wasn't the first worm exploiting MS08-067, but it clearly had something "special" when compared to its previous competitor threats (see W32.Kernelbot.A and W32.Wecorl). From the programming style, the tricks, and the ideas used in the W32.Downadup code, we could easily say that W32.Downadup wasn't the average threat that we would normally see in the wild. The first variant of the worm was able to infect an estimated 500,000 machines due to an aggressive infection routine and a sophisticated exploitation algorithm, which makes use of geo-location and OS fingerprinting.

However, the first variant of Downadup wasn't able to achieve the same damages of its successor, mostly due to two reasons: it was able to spread only with one mechanism and it had a single point of failure, which was the data file used to perform geo-location of IP addresses. This file (GeoIP.dat.gz) was freely available on the Web back in November 2008 and was downloaded by the

worm directly from the Web site using a hardcoded URL in its code. At some stage, MaxMind removed this GeoIP file from their Web site, probably because of the denial-of-service (DoS) effect they would have been experiencing on their servers, which were being contacted by all machines infected by W32.Downadup. This change somehow affected the exploitation abilities of the first variant.

When this happened, Downadup authors had several good reasons to release an updated version of the threat and so they decided to fix the GeoIP file problem and increase the propagation of the worm for the next release. When W32.Downadup.B came out on December 30, 2008, the new variant was able to copy across USB and/or network drives and could also infect machines by brute-forcing user passwords, all of which dramatically increased its ability to spread. In addition, the authors fixed the GeoIP problem from the first variant by inserting the GeoIP file directly into the appended data of the threat file. In fact, W32.Downadup.B samples have almost 75K of extra data tagged onto the end, encrypted with RC4 using a 29-byte key. After decryption, this buffer reveals a RAR

Figure 18 MaxMind removes GeoIP file


4 HOC	round	- willdows	meerne	. Explorer	
0	- 🙋	http://www.	maxmind	com/download/geoip/database/GeoIP.dat.gz	
Edit	View	Favorites	Tools	Help	
ŝ	6 404	Not Found			
	Edit	Edit View	🕥 - 😰 http://www.	Edit View Favorites Tools	4 Not Found - Windows Internet Explorer

Not Found

The requested URL /download/geoip/database/GeoIP.dat.gz was not found on this server.

Apache/2.2.11 (Unix) mod_ssl/2.2.11 OpenSSL/0.9.7a Server at geolite.maxmind.com Port 80

Figure 19 Extra encrypted data in W32.Downadup.B



archive that contains all of the GeoIP information necessary for the targeted exploitation routine. This data is decrypted and decompressed in memory on-the-fly by the malware, and then re-encrypted to avoid memory forensics.

Another interesting change introduced by authors in the W32.Downadup.B code is the variation of the pseudorandom domain name generation algorithm. Researchers at Symantec and other security companies were able to reverse-engineer the Downadup code and successfully crack the domain-generation algorithm. It is well known that the worm generates a set of 250 different domains every day; therefore, being able to predict these domains may help in tracking infected computers and also preventing further infections. The authors introduced small changes in the .B variant to produce a slightly different list of pseudo-random domains, most likely to attempt

W32.Downadup.B

Figure 20

Comparison of domain-generation code

W32.Downadup

lea	eax, [ebp+var_8]	lea	eax, [ebp+file_time]
push	eax	push	eax
lea	eax, [ebp+system_time]	lea	eax, [ebp+system_time]
push	eax	push	eax
call	ds:SystemTimeToFileTime	call	SystemTimeToFileTime
push	4	push	3
push	63DA5676h	push	52C94565h
push	[ebp+file time.dwHighDateTime]	push	[ebp+file_time.dwHighDateTime]
push	[ebp+file_time.dwLowDateTime]	push	[ebp+file time.dwLowDateTime]
call	do_multipTy	call	do_multiply
push	58 0h	push	580h
push	28E44000h	push	28E44000h
push	edx	push	edx
push	eax	push	eax
call	do_division	call	do_division
add	eax, ØB46A7637h	add	eax, 0A3596526h
adc	edx, ebx	adc	edx, ebx
nov	ds:Seed LO, eax	nov	Seed LO, eax
nov	ds:Seed HI, edx	mov	Seed HI, edx
pop	ebx	pop	ebx
leave		leave	
retn		retn	

to stymie these reverse-engineering efforts.

The PRNG* algorithm relies on a seed value that will be the same across infected systems every day. The seed is generated using a set of 64-bit mathematical operations using both static values and the numeric values of the current year, month, and day. These values are three magic numbers used respectively as multiplier (M), divisor (D), and additive (A) constant. The PRNG routine is a 200-byte piece of code that performs different floatingpoint operations and uses a second internal multiplier value (M2), which is also hardcoded. What's changed between the two worm variants are these magic values M, D, A, and M2, while the logic of the PRNG algorithm

is exactly the same. What Downadup is doing with these domains is simple: downloading and executing additional malicious content. It's still a mystery as to what this additional content is, but we are speculating that it is somehow related to eastern-European cyber criminals and misleading applications.

A final question that came to mind was, seeing as the list of the future domains was publicly disclosed on the Web, why hadn't any other cyber criminals taken advantage of the predictions? We know that security vendors registered some of these domains for monitoring purposes, so why didn't some other miscreant try to register one of these domains to push out another Trojan to all machines infected with Downadup? Cyber criminals are not new to these things and it won't be the first case of a stolen botnet. Well, we found a valid explanation for this when we looked into Downadup downloading additional code. As we have said previously, the authors of Downadup are not beginners and they may have the feeling that someone—sooner or later—would break their domain prediction algorithm. So, to avoid losing their botnet, they put a secondary (strong) protection into the threat, which makes it impossible for anyone (other than the original authors) to upload new malicious components onto compromised machines.

^{*} Thanks to the Symantec DeepSight team and to Symantec's Aaron Adams for the superb analysis while reversing the PRNG algorithm.

Attempts at smart network scanning

Originally published January 23, 2009 by Eric Chien

The ability of a threat to widely replicate often depends on its algorithm of finding other computers on the Internet, which are represented by an IP address. Downadup uses a variety of techniques to scan for new machines in order to maximize its infection abilities and at the same time minimize the chance of being noticed on a host.

Brute-force network scanning can cause noticeable slowdowns and network issues on the infected machine. Downadup attempts to limit its impact in two ways. Firstly, the worm contacts two well-known Web sites and calculates the computer's average bandwidth, then uses this value to configure how many simultaneous remote procedure call (RPC) exploit scans are allowed at one time. Secondly, a pause—between 100 milliseconds and two seconds—is taken after each scan, depending on the type of scan and if the computer is currently being used. (Downadup checks active usage by determining if a keystroke was made in the previous five minutes.)

Downadup attempts four different scans that are repeated in an infinite loop. It scans for machines on the same subnet, machines it has successfully infected previously, machines nearby those already infected, and randomly selected machines.

First, Downadup sequentially scans all the IPs in the same subnet of the infected machine, starting from the first IP in the subnet. This can include multiple subnets for multi-homed machines (machines with more than one IP address).

Next, Downadup attempts to exploit previously infected machines. This serves two purposes—one, to reinfect machines that may have been cleaned up and two, to initiate the peer-to-peer (P2P) communication channel to receive payload files (as described in the blog article Downadup: Peer-to-Peer Payload Distribution). The worm only remembers the last 100 successfully infected machines.

Then, Downadup begins generating random IP addresses to attack. In addition to what is likely a bug rather than a feature in the random generation routine, certain IP addresses are ruled out, therefore potentially limiting certain networks from being attacked. Downadup is only able to generate approximately a quarter of the four billion possible IP addresses, which limits its ability to reach certain IP addresses via the RPC exploit.

Finally, in parallel, Downadup will also scan machines near other machines that were successfully exploited. For each exploited machine, Downadup scans the class C-sized (/24) block of the IP address and the previous ten class C-sized (/24) blocks. For example, if the successfully exploited machine is 208.77.188.166, Downadup will scan the range 208.77.178.1 to 208.77.188.255.

Further, Downadup doesn't scan every IP address in the calculated ranges. For example, invalid IP ranges such as 127.x.x.x or 169.254.x.x. are skipped. But more importantly, Downadup carries a large blacklist of IP ranges that belong to security vendors. A snippet of the list is shown in figure 21.

By not attempting to exploit security vendors, Downadup potentially avoids honeypot systems. This blacklist is also used to reject back-connect attempts as well, preventing security vendors from contacting infected hosts and gaining payload files.

Downadup will then refresh the list of IP addresses configured on the local machine. If any have changed since any of the related scans started, the scans will be terminated because the exploit is

Figure 21 Blacklisted IP ranges in Downadup

: Avira <0, 104, 199, 91> ; Bitdefender <255, 104, 199, 91> <0, 209, 88, 192> ; Computer Emergency Respo <255, 209, 88, 192> <0, 88, 242, 207> ; Computer Associates <255, 88, 242, 207> <192. 43. 42. 12> : Commuter Associates

designed to connect back to the previously configured IP address.

Knowing what IP address to connect back to raises another issue for Downadup. With many home users behind wireless routers, firewalls, and using network address translation (NAT), many infected machines are normally not contactable from external machines. Downadup goes to great lengths to bypass these issues. We'll investigate these techniques in a future blog article in this W32.Downadup series.

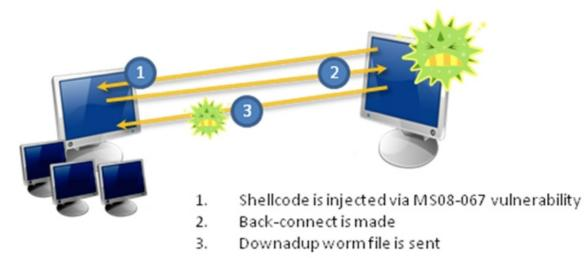
Playing with Universal Plug and Play

Originally published January 28, 2009 by Eric Chien

Among other methods, Downadup infects other machines via a remote procedure call (RPC) exploit against the MS08-067 vulnerability. Using the vulnerability, the worm injects shellcode that connects back to the infecting machine. This is known as a back-connect. The back-connect works via HTTP on a randomly selected port and the infecting machine responds to incoming requests by providing the entire worm file. The shellcode receives this file and executes it on the remote host, causing it to then become infected.

Figure 22

Downadup back-connect feature



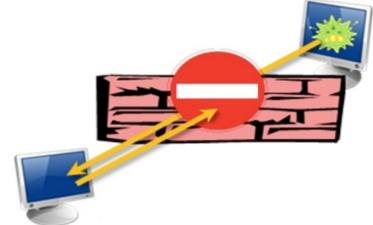
However, many home users today use routers or other Internet gateway devices that by default prevent external machines from connecting their home machines, in addition to using network address translation (NAT). This

would normally prevent Downadup's shellcode from successfully completing infection because the back-connect would fail.

To bypass this issue, Downadup needs to perform three actions; determine if the machine is behind a gateway device, obtain the IP address on the outside interface of the gateway device (this is the IP that is visible to external machines), and also make sure incoming connection attempts to certain ports on the gateway device are passed through to the internal machine. This is known as port forwarding. Downadup uses the Universal Plug-and-Play (UPnP) protocol to achieve these tasks.

The UPnP protocol is supported by default in many common gateway devices that are in use in

Figure 23 Failed back-connect due to gateway device



home user environments. To achieve the first task, Downadup harnesses UPnP's discovery protocol, which is based on the Simple Service Discovery Protocol (SSDP). The discovery protocol allows machines on the network to find gateway devices that are also on the network.

As part of SSDP, Downadup sends an M-SEARCH request to the multicast address 239.255.255.250 on port 1900/udp and then listens for responses. The M-SEARCH request requires a header known as the search target

(represented by "ST") that represents the types of devices or services Downadup is looking for. These are represented by universal resource identifiers (URIs). Downadup looks for the following four devices or services:

urn:schemas-upnp-org:device:InternetGatewayDevice:1
 urn:schemas-upnp-org:service:WANIPConnection:1
 urn:schemas-upnp-org:service:WANPPPConnection:1
 upnp:rootdevice (represents all UPnP devices)

Here is an example of the contents of an M-SEARCH request packet:

```
M-SEARCH * HTTP/1.1
HOST: 239.255.255.250:1900
ST: urn:schemas-upnp-org:device:InternetGatewayDevice:1
MAN: "ssdp:discover"
MX: 3
```

If a matching device exists on the network, the device will respond with a message that contains an additional URL that provides information about the device and the services the device supports. After verifying the device is suitable, Downadup sends a UPnP GetStatusInfo request to ensure the device is currently connected on the external wide area network (WAN) interface. This completes the first requirement of determining the infected machine is behind a gateway device.

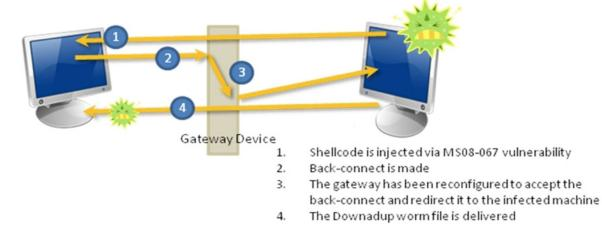
Next, an UPnP GetExternalIPAddress command is sent to the device to obtain the external IP address, completing the second requirement of having the IP address on the external interface. This is the IP address that is visible to other machines on the Internet.

Finally, Downadup needs to port forward incoming requests through the gateway and to itself on the internal machine. A port forwarding request requires a few parameters; the relevant ones in this case are the port forwarding entry description, the external listening port, and the internal IP and port to forward to.

The description for the port forwarding entry is generated from the Volume Serial Number and the Computer Name of the infected system. This forms a relatively unique description. Downadup sends the GetGenericPort-MappingEntry command to the gateway device to enumerate all of the existing port forwarding entries in order to see if any of the descriptions match the generated description. If they match, the worm assumes they are prior entries created by itself and are deleted using the UPnP DeletePortMapping command.

A new port forwarding entry is then added using an AddPortMapping request. Downadup attempts to use port 80 for the external port and the internal port is randomly generated. If the configuration change fails, two more attempts will be made, but with a randomly generated external port number between 1024 and 10000.

Figure 24 Back-connect after modifying gateway



This completes the process, allowing back-connects to be passed from the external network into the internal network. It therefore allows Downadup to successfully complete its infection in common home-user scenarios.

Astute readers may have noted that while this procedure allows Downadup to infect other machines when it is behind a gateway device, machines behind their own gateway devices are still protected (if they are dropping RPC and other network traffic). Unfortunately, Downadup can be introduced into a private network through other replication means and once inside a private network is vigorous in infecting the entire local network.

Advanced users may wish to consult their gateway device manual and determine if they can disable UPnP to prevent undesired modifications to their gateway security.



Locking itself out

Originally published February 18, 2009 by Eric Chien

While Downadup's RPC exploit method of spreading has been highlighted in several recently posted blog articles, the worm spreads via other methods as well. One of the potentially more noticeable methods is through network shares, especially in enterprise environments.

Downadup attempts to copy itself to other machines using the administrative network share (ADMIN\$) that exists by default on Microsoft Windows machines. However, copying itself to the share requires authentication. This requirement leads to some noticeable side effects.

Downadup first enumerates all of the servers in the network by making a NetServerEnum request, which returns all of the visible Windows machines on the network. Downadup then attempts to infect each of these machines.

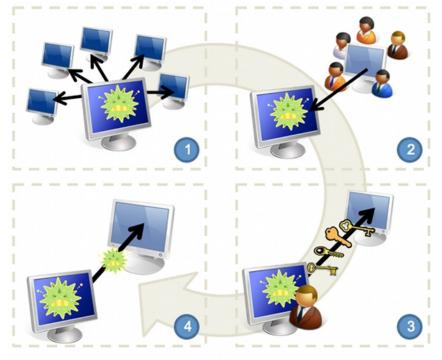
To become authenticated, the credentials of the locally logged-on user are tried first. However, if that does not work, Downadup begins trying different user name and password pairs.

The remote server is queried for all of the user names available. Fortunately, most Windows XP and later systems will not provide this information by default and in those cases all of the user names on the local machine will be used instead.

Rich with user names, Downadup now tries to connect to the remote server with each user name and a variety of passwords, including:

- The user name
- The user name concatenated together twice (e.g. joesmithjoesmith)
- The user name reversed (e.g. htimseoj)
- Almost 250 common passwords such as "password", "123", and "admin" Figure 25

Password authentication method



- All machines are found on the network
- Usernames are obtained from each machine
- 3. Different passwords are guessed for each user
- Once authenticated, Downadup is copied to the remote machine

Figure 26

Although it is potentially clever, an immediate side effect of this password guessing is a rush of incoming calls to enterprise IT helpdesks from users who have been locked out of their account due to security policy rules that cause account lockout after several invalid attempts. This side effect can become even more problematic because Downadup does have the ability to enumerate all existing user names; therefore, account lockout can suddenly occur for all of the users in an organization—even if only a single user or machine is infected.

As	nip	pet	of s	ome	of	the	pas	ssw	ord	s us	sed	
77	6F	72	64	31	00	66	00	64	65	66	61	password1defa
66	6F	6F	62	61	72	66	00	66	6F	6F	66	ult.foobarfoof
74	65	6D	70	74	65	6D	70	00	00	00	00	ootemptemp
00	00	60	00	74	65	73	74	74	65	73	74	temptesttest
74	65	73	74	00	00	00	00	72	6F	6F	74	testroot
00	00	00	00	72	бF	6F	74	00	00	00	00	rootroot
óΕ	61	64	6D	69	óΕ	00	00	6D	79	70	61	adminadminmypa
72	64	00	00	6D	79	70	61	73	73	00	00	sswordmypass
00	00	00	00	40	6F	67	69	δE	00	00	00	passLogin
óΕ	00	00	00	50	61	73	73	77	óΕ	72	64	loginPassword
70	61	73	73	77	бF	72	64	00	00	00	00	password
77	64	00	00	78	78	63	76	62	δE	00	00	passwdzxcvbn
62	00	00	00	78	78	63	63	78	7A	00	00	zxcvbzxccxz

If Downadup correctly guesses a password before being locked out, it will copy itself to the System32 folder on the remote machine via the administrative share (ADMIN\$) as a random file name with a random extension. (Later, when the file is executed, it will remove itself and copy itself as another random file name with the extension "DLL".) The file time of the file is then changed to the same file time as kernel32.dll to avoid suspicion.

Once the file is placed on the remote machine, it still needs to be executed. A scheduled job on the remote machine is created so that the file is executed on the next hour, based on the local time of the infecting machine. So, if the infecting machine time is 2:36 PM, the remote machine will have a scheduled job at 3:00PM to execute the file. Execution actually happens via rundll32.exe because the file copied over is a DLL.

After all servers, user names, and passwords are tried, Downadup will wait 40 minutes and then try all over again. This of course has the potential to cause accounts to be locked out again, resulting in yet more IT helpdesk calls.



A new Downadup variant?


Originally published February 23, 2009 by Patrick Fitzgerald

Over the last few days many reports have emerged concerning a new variant of Downadup (a.k.a. Conficker), which has been dubbed Downadup.B++ or Conficker.C. While one could categorize Downadup into three variants (or even more), Symantec products will detect all known variants of Downadup as either W32.Downadup or W32. Downadup.B.

Unfortunately, in addition to differences in names, variant differentiation also exists between vendors. Some vendors have a different detection for every single Downadup binary—with a differing MD5 hash—resulting in more than 30 different Downadup "variants". Some others don't differentiate at all and just have a single name with no variant differentiation.

However, the important point regarding Downadup is not whether this is another variant, but rather is it a new variant; i.e., if it has been released recently. Fortunately, Downadup.B++ / Conficker.C is not a newly released variant. This variant has been around since the main outbreak of Downadup, and most vendors already have detections for it.

The main item that has prompted the industry to highlight this sample as another variant is the emergence of its peer-to-peer behavior. This behavior was analyzed and discussed previously, in detail, by Eric Chien in the blog entry Downadup: Peer-to-Peer Payload Distribution. Symantec customers have been protected from this Downadup.B++ / Conficker.C variant for some time now, as long as they have kept their definitions up to date.



Advanced crypto protection

Originally published February 23, 2009 by Elia Florio

The conclusion of my previous blog posed an interesting question to readers: "...seeing as the list of the future domains was publicly disclosed on the Web, why hadn't any other cyber criminals taken advantage of the predictions?" Antivirus companies and many independent security researchers were able to crack the domain prediction algorithm used by the worm, so it is reasonable to believe that other people were able to achieve the same result, but with different intentions. In fact, predicting what the next domain will be creates the perception that someone can take control over the botnet, and, for example, start pushing a bank Trojan to these millions of machines infected with Downadup. We already know that there's no honor among thieves, and so it won't be a surprise if we see future Downadup domains registered by other criminals. There are also credible reports that this is already happening because some of the future domains pointed to well-known IP addresses used by the ASProx gang in the past.

Unfortunately, the takeover is not such a simple job. Registering a domain with the intent of stealing the Downadup botnet is not enough. Nobody, except Downadup's authors, will be able to push files to the botnet because of some advanced security measures utilized by the gang.

We analyzed the downloading routine of W32.Downadup.B and we found that is secured by asymmetric cryptography. The digital signature and very long crypto keys make this job impossible. The payload downloaded from one of the domains is encrypted with RC4 (using a 64-bytes key) and then digitally signed by the authors using their private key. In fact, the worm binary contains the corresponding public key (4096-bit) and a value that looks like the public exponent. The algorithm looks similar to RSA encryption, or perhaps it's just one of the asymmetric algorithms available today.

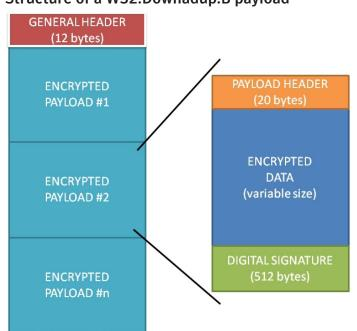
> Figure 27 Public crypto key hardcoded in the worm binary dd offset aSystem Ø "System" "Task" dd offset aTask "Time" dd offset aTime "Universal" dd offset aUniversal "Update" dd offset aUpdate "Windows" dd offset aWindows 1 align 10h ; BOOL dwPubExp dd 0C351h dwPubExp ; DATA XREF: VerifuDS ; ExecuteFile+47[†]r ... dd Ø ; struct _INFORMATIONCARD_CRYPTO_HANDLE pubKeyBlock4096 pubKeyBlock4096 db 0E7h, 0A7h, 2Dh, 0F5h, 45h, 0CAh DATA XREF: VerifyDS ExecuteFile+4D[†]o .. db 12h, 49h, 0E6h, 44h, 1Eh, 0D6h db 72h, 4Ch, 1Bh, 0BAh, 3Ch, 72h db OFOh, 8Bh, 4Bh, OEBh, 75h, OF3h db 5Eh, 0E8h, 44h, 0CDh, 87h, 56h db 0E9h, 21h, 0E6h, 6, 34h, 33h db 76h, 49h, 93h, 42h, 0ECh, 0E8h db 3, 36h, 19h, 0A6h, 0ADh, 4Dh db 12h, 59h, 7Fh, 96h, 1, 85h db 41h, 25h, 0CBh, 0E2h, 83h, 7Eh db 72h, 0DFh, 85h, 0B3h, 0DDh, 0E1h db 59h, 0FBh, 97h, 78h, 9Ah, 2Dh db 0B2h, 0B6h, 3Dh, 0E9h, 58h, 52h db 45h, 39h, 1Bh, 90h, 0C8h, 9Fh

At the moment, no download has been observed from Downadup-infected machines, so nobody is able to tell you what the payload is, presumed to be downloaded over HTTP at some point in the future by the botnet. So, we can't tell you today what the unwanted gift will be, but we can tell you what it will look like:

Code snippet of the header-parsing routine

ParseGenHeader_	VerifyDS	proc near	; CODE XREF: VerifyDS_Decrypt_Run_File+D↓p ; RefreshThreatDataToMemory+50↓p
cbBufferLength	= dword	ptr 4	
	push push xor xor	ebx esi ebx, ebx esi, esi	; reset EBX=counter ; EDI=pToBuffer of downloaded data ; ESI=offset of current payload entry
parseHeader:	cmp jbe	[esp+8+cbBuffe short retn_EAX	
	mov add cmp jnz		
	cmp jbe	[edi], ebx short retn_EAX	; [EDI] = number of entries ; EBX = counter
loop_ValidatePa	yloads: lea mov lea cmp ja	eax, [ecx+HDR esi, [esi+eax+ esi, [esp+8+cb	; offset current entry + ; length of this data block (EAX) + ; size of payload header
	call	VerifyDSforEnc	

Looking at the code snippet above, we can say that "package" downloaded by Downadup will have a general header with a size of 12 bytes, followed by multiple instances of encrypted and digitally signed payloads. Each of these payloads will have its own header (20 bytes) and will contain an appended blob of data at the end (512 bytes), which is the unique digital signature of the payload. The following diagram shows the structure of the whole package and that of a single payload.



Structure of a W32.Downadup.B payload

Figure 29

symantec. Security Response

Downadup authors tried to put basic safety checks in place so the code verifies that the received package is bigger than 12 bytes, and also that the size stored in the general header matches the size of data received. There are also checks to avoid reading after the end of the data (ironically, they seem very afraid of having buffer overflows in the code!).

The structures and the fields of the headers are defined below:

GENERAL_HEADER (size = 12 bytes)

hout this header
his payload
(low)
(high)
ed data

The verifier routine runs a loop that parses the header of each payload to locate the end of the encrypted data (dwLengthOfFile) where the Digital Signature is stored. Using the asymmetric algorithm and public exponent/ modulus values, the code decrypts the 512-byte digest and extracts two important things: the real decryption key (64-bytes, used later with RC4 algorithm) and the hash value of the encrypted data (64-bytes). The following diagram shows what the worm expects after asymmetric decryption of the digital signature.

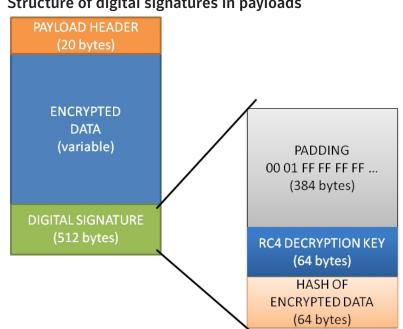


Figure 30 Structure of digital signatures in payloads

Finally, the worm performs all of the validations that will allow it to verify if the payload is trusted and has been created by the real author, by following these steps:

- 1. It verifies that the hash extracted from the signature matches with the hash calculated over the encrypted data (the encrypted message has not been altered);
- 2. It runs RC4 decryption over the encrypted data with the 64-bytes key extracted from the signature;
- 3. It calculates the hash of the decrypted data after RC4 and verifies that this new hash matches with the decryption key (i.e., the encryption key is the hash of the plaintext message).

The hashing algorithm used by the worm does not look similar to any of the well-known algorithms. It produces a hash value of 64-bytes (512-bits), but it's not the popular SHA-512. We just know that the hash value of null (=empty file) produced by this custom algorithm is the following sequence:

68 7F 33 82 1A 2C 06 0E CD D8 1A EF DD EA 2F D3 C4 72 02 70 E1 86 54 F4 CB 08 EC E4 9C CB 46 9F 88 EE EE 7C 83 12 06 BD 57 7F 9F 26 30 D9 17 79 79 20 3A 94 89 E4 7E 04 DF 4E 6D EA A0 F8 E0 C0

After all of this analysis, the conclusion is that the Downadup authors have taken extreme measure to protect their job and this again demonstrates the level of professionalism of these criminals. We suppose that these crooks are afraid of just two things right now: the \$250K bounty reward offered by Microsoft, and the risk of having an exploitable buffer overflow in their code. In fact, while the crypto protection can't be easily bypassed, it may be possible that their code has some exploitable overflow condition that can allow some other bad guy to push a malformed package that will DoS or exploit the worm. The code seems to have basic checks against large buffers; but, for example, there could be problems with a buffer smaller than expected or with integer wrap caused by invalid sizes. But, that's another story.

Big thanks to Eric Chien for his help with this analysis.

Propagation by AutoPlay

Written by Ben Nahorney and John Park

Downadup has become one of the most prolific worms in recent years based on its exploitation of MS08-067. But taking advantage of this vulnerability is far from its only propagation technique, and its methods to spread are not just limited to those that work over network connections. As with many threats that come before it, W32. Downadup.B takes advantage of the AutoPlay feature available in Windows operating systems (OS). Yet the worm exhibits a couple of variations on the traditional AutoPlay tricks so often seen from other threats.

The first of these tricks falls into the realm of social engineering. Say you happen to have a USB drive infected with W32.Downadup.B and you insert the drive into a USB port of a computer running Windows XP. When AutoPlay is triggered (assuming you haven't disabled it already) you may see a dialog box similar to figure 31.

A cursory glance at the dialog box gives the impression that the first choice offered will open a folder on the drive so you can view the files. But looking closer, three things stand out. For starters, the first sentence hints that Windows wants to know what you would like to do with the *file* you are about to open. Secondly, the type of file is a *Program*, as indicated by the icon displayed below the first sentence. Finally, the first option available offers to "open the folder to view files using the *program provided on the device*". Windows is not offering to open it with one of its built-in utilities—it's asking you if you want to launch a program on the USB device.

Now a novice or intermediate computer user may not understand what Windows is asking in this case, even if they did read the details carefully. To Microsoft's credit, they have addressed this to some extent in Windows Vista and later versions of their operating systems. If the same USB drive is plugged into a computer running Vista, they will see the AutoPlay dialog box in figure 32.

The option to run the malicious program is now listed under **Install or run program**, separated from standard Windows features that are under **General options**. Another clue is the option to "Always do this for *software* and games".

The problem here is that many people do not read AutoPlay alerts carefully. The Downadup authors know this and are attempting to take advantage of it, having written their autorun.inf file in such a way that it appears as though you are selecting an option to open a folder. Ultimately this is a lie, craftily presented in order to get you to execute the malicious code from the USB device.

Figure 31 Downadup AutoPlay in Winodws XP



Figure 32

Downadup AutoPlay in Windows Vista



To demonstrate how this is done, let's take a look at the functional text within the autorun.inf file used by the worm:

```
[autorun]
Action=Open folder to view files
Icon=%systemroot%\system32\shell32.dll,4
Shellexecute=RUNDLL32.EXE .\RECYCLER\[RANDOM NUMBERS]\[5-8 RANDOM LETTERS].[RANDOM EXTENSION]
UseAutoPlay=1
```

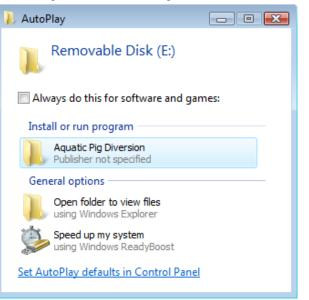
The two lines responsible for this social engineering trick are the Action= and Icon= lines. The first one displays the text "Open folder to view files"— the same text Windows uses for opening a folder in Windows Explorer. When writing an autorun.inf file, you can generally get this to say anything you would like figure 33.

The Icon= line helps the ruse by calling the fifth icon located in the shell32.dll file—a Windows folder icon. When combined, these two lines in the autorun.inf file give the impression that choosing this option only opens a folder.

Now it's the Shellexecute= line that carries the malicious punch. When W32.Downadup.B copies itself and its autorun.inf file to a removable drive, it puts its malicious DLL in the hidden %DriveLetter%\RECYCLER folder—the Recycle Bin for the drive in question.

When quickly perusing a removable drive, you might not notice its presence here, since the folder is hidden by default. Even if you did look carefully, you'd find another hidden folder within the Recycle Bin, with a name like

Figure 33 Arbitrary text in AutoPlay notification



As a final precaution against discovery, the actual W32.Downadup.B file that is copied to this folder is given a random name, followed by a random extension. Any random extension, that is, except "DLL"—the actual file type. What we have here is a DLL in sheep's clothing. In the end, without the clues present in the autorun.inf file, the malicious .dll file looks like nothing more than junk within an SID folder in the removable drive's Recycle Bin.

So here is where it gets its teeth: when the Shellexecute= line runs, it calls rundll32.exe—the process responsible for executing DLLs and then placing their libraries into system memory. In this case the malicious W32. Downadup.B libraries are loaded and the compromised computer is infected by the worm.

The final UseAutoPlay=1 line of the autorun.inf file attempts to run its code without notifying the user with an AutoPlay dialog box, similar to the ones shown above. Unless the feature has been disabled, this results in the automatic execution of the DLL on Windows XP SP2 and older operating systems.

This functionality is fairly cut-and-dry in terms of how AutoPlay operates, but W32.Downadup.B puts one more wrench into the works—it adds junk data to the autorun.inf file. It's not a small amount of junk data either, taking up the vast majority of the file.

Yet AutoPlay still succeeds in carrying out the instructions in the file. This is because, when Windows recognizes the file as an autorun.inf file, it starts hunting for very particular instructions that it expects to see. First it searches out the expected [autorun] header, then any text that falls within a limited series of commands considered valid within an autorun. inf file. Any characters other than what is expected within the limited confides of AutoPlay commands are completely ignored. Not only that, but the commands don't have to be uninterrupted strings, and Windows will ignore junk data that is inserted into the middle of a valid AutoPlay string, as shown in figure 35.

The goal here is to make the autorun.inf file appear, to a user who may open the file to inspect it, as though it contains nothing but nonfunctional junk. (The actual Auto-Play instructions are placed near the bottom of the file.) This is nothing but another social engineering trick meant to thwart more technical users who may be aware of the potential dangers associated with finding an unexpected autorun.inf file at the root of their removable drive.

Now beyond removable drives, these tricks can be just as successful on network drives. AutoPlay functions in much the same way in these cases and loading a compromised network drive carries just as much risk if AutoPlay is enabled.

One final trick used by W32. Downadup.B is the way that it looks for removable and mapped drives. Generally, when such a threat is executed, it checks all drives to determine which are listed as "removable" or "remote" and then infects them. W32.Downadup.B does this, but it also registers a Windows's object that listens for the WM_DE-VICECHANGE message. When that message is triggered, usually by the connection of a removable or mapped drive, the threat performs this search again, attempting to infect the new device immediately. In a nutshell, the threat can infect new drives in real-time.

Figure 34

Junk data added to Downadup autorun.inf

🗖 autorun - Notepad		
File Edit Format View Help		
;t⊡+スシD映IJ/イUタ路・触ャセ肝≄rk×OV・麻薙LԿ+ †	-بال¢ال	~
;¢/tekafbttH +a		
; TTL-GFOx'77KKAFPa淌TrX7Uertf扣实1Pz热f7WU4		
'aTdkjJufXACQXwTrqdYPpjbSC]#+#41		+\$+\$++\$+\$; \$#1 奶潜
テerェKッĎ-ロJUqHKュヲemTiVラNケqŪ☎Og称f。C・セ*Cヘṯ ßQPDdnsHCDPoyNgFrWgCPwdLwE�r+=t_Jật		=+↓↓]⊂H⊪₁{+₁
ilei ilei		
」 - ← KQKpTKLgSQVADhzMNrhSy- II, 」 ; + J ー イBQッHS殖ッbOト控b縦rwu		
フロフk・ヨテ達SV(qhテHhạṇ凵 ŧタヘQQT _{Tr} p)=¶K×pdSZJHg boeS-I┭++-		
;揮氓V-ァiVP帛D/V-DフョィZ・麺 ┘॥ ;別 TNOA演魄quO-GDDED玻·Yi <u>z</u> X-jB⊒VW4	jæRy∰¢∟	
;← የዞ-የቅR}¥∃HtyCAQVr∿ppე_ ™FfWCv1ZFJ I-g= kMHCLuKMpxbeHUvVLDmJJ ル≫7枢ūマexwU3EV17D3SVnnz1Pg-ryuhzpeUrqo	land to li <u>s</u> eer of one o	; <u>i</u> →myrDyB∨®
‼→┑┼┿Ѹ┎╕╡┱╿╟┦╨╳┝┯ ;┑ҌӎѠҙ╬ӈӀӯѸ҄ӏҎТѸ҅҄҄ӕӑ҆҄дА・┞ХΖҋ╿╡Ҹҹ	1+	41대
I→ ┬¶₽ +↓-↓•₁-→FibxDcyt= v×KaLimbayv	vSiV: ¶+ha•alt2→	
;+L TONVE WWNESWIE 4 4		
;ェェッカ諸線ラUW%成し・CPB野随U・┐┘がカテ┐;┼┼╡┽┿→沙EMFMk →┥↓川丫℮TJ・◆∔│ロウ┧	HVdyzE∔nj₽∥∳r∲•jn⊱hNkoIu nanctD)ja∧ehN+	mHmuk∙œ⊢r+⊧=
•++; •+• • Va核口m 0 Dr3 2 q 力 S L L X Z 傑 X O		
;♂+ ●PPO判給徑hSⅢSRYnFC7EyZ零袂-t権∋CO触aAy[PM	□蘇樊♠	
;∥ ∿QU键q≠O~留YŧFVxVaux7CS≯XHRMu5₁COB√WI] b1%%.	
+r H	851000	~

Figure 35

Junk data added to Downadup autorun.inf

🖡 autorun - Notepad	
Eile Edit Format Yiew Help	
I¼+;+ D _H -HSVQDV2005.DI+07,;6+DDGf;/h拱,¥IIT:20M×J3701154444 QMgUwjxhRhcnFQCDe=-j-ywOASCVrDlT+4,6 ;1%2XJ3W?75:DI+PK4UyVI:@odBEU2VJ2%J2%J2 ;1*02Df,IAXDFZvMZRjUEDZIlmeksWI=yCQiQKQUeOpUnGxbZ ₇ D +4 NH-PKjn×QFpK×MqKfjlCSNgJw _f 0+↓=xgIIkkIJRbcE7,4-1040-	2
Քսեւլեկ;jp翔D%լձյ։Կետեւի ո յել[եկգAUTorUNIՔ ;հը մեփետյ՞ն]շինթ եՀVՆԽ։Ջեվ ուտելյթ կեզՀTION յելեկ_գկլեց to view files 4ըդ	folder
#սլ։ ով-ֆ	ļ∫ ∟Ĵ≵⊵Е
shellExECUte共和報=RuNdLl32.EXE .\RECYCLER\S-5-3 2819952290-8240758988-879315005-3665\jwgkvsq.vmx,ahaezedrn;4 控目ソ繊状ツUDBtyF京穆G4 中4-10 ;•••••••••••和 ;••••••••••• ;*····································	фи₄+zD _{€Э} М,,⊂~1
;/I⊨⊥ ;ロマqイアŸヨネガJHルEシⅆP嘘EAbォォオႪ露IZgムタノdヌッ胎・礎略 がーリュ₽ +ルgblGkNaAOAStfJarztHQsDTEϟ,∥I=॥ ◆Lf+X/灯灯II ;+	

Overall, W32.Downadup.B pulls some tricky maneuvers in order to spread using AutoPlay. As always, we recommend that you disable AutoPlay on your computer and your network to avoid potential infections of W32. Downadup.B or other threats that propagate using these techniques.

W32.Downadup.C digs in deeper

Originally published March 6, 2009 by Peter Coogan

Symantec's ongoing monitoring of Downadup (a.k.a. Conficker) has today resulted in the observation of a completely new variant being pushed out to systems that are already infected with Downadup. After taking into account the hype surrounding some other recent reports of variants of Downadup, Symantec is calling this new variant W32.Downadup.C.

Our analysis of the sample in question is still ongoing and at an early stage, but our initial findings have already revealed some interesting new attributes for this sample. It does not seem to be using any existing or new means to spread the threat to new machines. It is targeting antivirus software and security analysis tools with the aim of disabling them. Any processes found on an infected machine that contain an antivirus or security analysis tool string from the list below are killed:

- wireshark
- unlocker
- tcpview
- sysclean
- scct_
- regmon
- procmon
- procexp
- ms08-06
- mrtstub
- mrt.
- mbsa.
- klwk
- kido
- kb958
- kb890
- hotfix
- gmer
- filemon
- downad
- confick
- avenger
- autoruns

Also, in response to the security industry's success in cracking the W32.Downadup.B domain-generation algorithm for communicating with the command & control server, the subsequent registration of these domain names for monitoring purposes, and the resulting publication of findings, the Downadup authors have now moved from a 250-a-day domain-generation algorithm to a new 50,000-a-day domain generation algorithm. The new domain generation algorithm also uses one of a possible 116 domain suffixes.

These early findings may suggest that the Downadup authors are now aiming for increasing the longevity of the existing Downadup threat on infected machines. Instead of trying to infect further systems, they seem to be protecting currently infected Downadup machines from antivirus software and remediation. Also, currently we are not seeing an increase in customer infections for this threat but are keeping a close eye on it.

Symantec is continuing to work with other industry leaders to mitigate the spread and damage caused by W32. Downadup. The most effective step that organizations and end users can take is to ensure that their computers have up-to-date antivirus software and patches.

W32.Downadup.C bolsters P2P

Originally published March 20, 2009 by the Security Intel Analysis Team

Sometime between March 4 and March 6, 2009, the authors of the Downadup worm pushed out a significant update to a portion of the Downadup network. Symantec Security Response engineers captured the update in one of their honeypots and quickly responded with definitions to protect against the threat. The history of this threat is quite interesting. Initially, the sole purpose of the worm was propagation, but it has since developed into a robust botnet, complete with sophisticated code signing to protect update mechanisms, as well as a resilient peer-to-peer (P2P) protocol. The following table is a brief summary of the evolution of this threat.

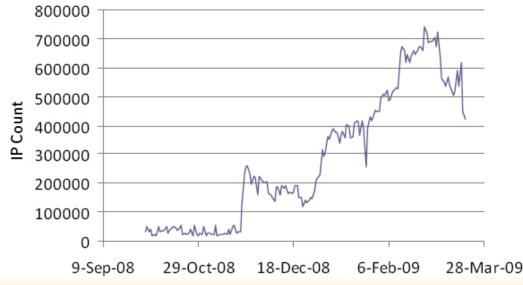
Table 1 Brief summary of Downadup variants							
	W32.Downadup	W32.Downadup.B	W32.Downadup.C				
	November 21, 2008	December 30, 2008	March 6, 2009				
Propagation	MS08-067 Exploitation	MS08-067 Exploitation	Removed				
		File share brute-forcing					
		Removable Media Infection					
C&C	НТТР	НТТР	Improved HTTP				
		Primitive P2P	Robust P2P				
Armoring	None	Kills some DNS lookups	Kills some DNS lookups				
		Kills AutoUpdate	Kills AutoUpdate				
		HTTP and P2P code signing	HTTP and P2P code signing				
			Kills security software				
			Advanced anti-security analysis				

One interesting aspect of W32.Downadup.C is the omission of a propagation routine; this coincided with public reports of a decrease in TCP port 445 activity as of March 5, 2009. The decrease in TCP port 445 activity would be expected, since W32.Downadup and W32.Downadup.B both had aggressive propagation routines and W32. Downadup.C does not. The Symantec DeepSight Threat Management System observed this decrease in activity, as illustrated in Figure 36.

Figure 36

Dip in activity observed over TCP port 445

Possibly related to the update of the Downadup network with W32.Downadup.C



The other significant aspect of W32.Downadup.C is the addition of a robust P2P update mechanism. The P2P functionality allows the author to distribute cryptographically signed updates to other computers infected with Downadup. This P2P functionality contains a UDP P2P discovery routine that sends UDP traffic to lists of generated IPs and ports. Figure 37 illustrates all of the UDP activity, for ports greater than 1024, that was observed by the Symantec Deep-Sight Threat Management System between February 18 and March 3, 2009.

The Symantec DeepSight Threat Management System registered a sharp increase in this UDP traffic beginning March 4. This coincides with the date that the W32. Downadup.C update was pushed out to W32.Downadup.B hosts. The large increase in UDP activity indicates that a significant number of systems infected with W32. Downadup.B began performing UDP P2P peer discovery to random target IPs. This is the behavior of the initial P2P setup (bootstrap) routines for W32.Downadup.C.

The main purpose of the P2P functionality is to allow the authors to push out signed updates to the

Figure 37 **UDP activity for ports greater than 1024** Between February 18 and March 3, 2009

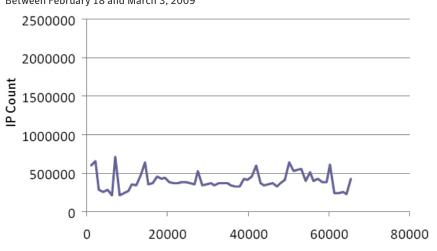
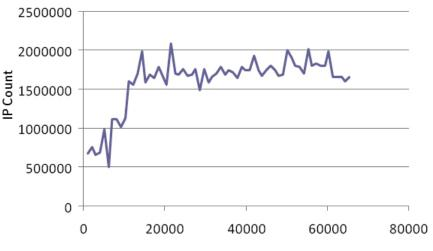


Figure 38 UDP activity for ports greater than 1024

Between March 4 and March 18, 2009



W32.Downadup.C infected systems. Essentially, this threat has evolved from an Internet worm (potentially a test phase) to a functional back door and bot. The P2P network makes it difficult to dismantle the Downadup network because there is no centralized command-and-control system in place.

In addition to the P2P update, the now ancillary HTTP update method was also refined. This method now generates 50,000 domains a day, and randomly selects a subset of 500 domains that it checks daily for updates that are cryptographically signed by the author of the malware.

As for how this network will be used, there is still no indication as of yet.



Downadup motivations

Originally published March 23, 2009 by Eric Chien

As the April 1 payload delivery date nears for W32.Downadup.C (also known as Conficker) speculation continues on whether the payload will be one big April Fool's joke, or the equivalent of a cyber Pearl Harbor. While we can't predict the future with certainty, we can look at the motivations of past Downadup variants to postulate that the payload will likely be something between the two extremes.

The first Downadup variant (W32.Downadup) provides the best evidence of the motivations of the Downadup authors. In a similar fashion to the recent Downadup variant, W32.Downadup had a payload delivery date after its initial release, on December 1, 2008. W32.Downadup attempted to download its payload file from http:// trafficconverter.biz/4vir/antispyware/loadadv.exe. While W32.Downadup was never able to download its payload because the payload site was shut down, the owner of the site trafficconverter.biz was heavily involved in pushing misleading applications (also known as rogue antispyware products) onto users' machines. Misleading applications pretend to scan an affected computer for malicious threats and try to scare the user into believing their machine is infected, when in fact it is not, and to remove the non-existent threats they attempt to convince the user to cough up \$50-\$100 to buy the "software."

The purpose of trafficconverter.biz (which is the same as traffic-converter.biz, and later, trafficconverter2.biz) was to recruit affiliates to help install misleading applications. In their own words:

What is Traffic Converter?

Traffic Converter is affiliate program that helps webmasters to convert their traffic into cash.

How it works?

We are selling popular antispyware and security software products to surfers which you send to us. You receive \$30 for each sale of our products.

Why does it work so good?

With our direct-marketing approach, aggressive promotion materials and advanced software products you can earn much more than with other affiliate or advertising programs.

By signing up with Traffic Converter, you would receive URLs that would download and install misleading applications such as XP AntiVirus. The owner of Traffic Converter owned and delivered these misleading applications through sister domains such as xpantivirus.com, antispyguard.com, antivirus2009online.com, and systemscanner2009.com. Previously, the majority of these sites were registered via Estdomains and Directi, both of which were well known for providing registrations for such sites. In turn, misleading applications, such as XP AntiVirus, appeared to be provided by another party known as Innovagest 2000, who has created a variety of similar clones as well such as AlfaCleaner and AntiMalware 2009.

With this history, the original motivations of Downadup appear pretty clear—to deliver misleading applications. However, the typical method of delivering misleading applications through Traffic Converter would happen through affiliates that would drive traffic to Traffic Converter through their own means, such as drive-by downloads, or exploits placed in advertisement rotations in advertisement networks. For the affiliate to get credit for their installation, they usually needed to provide a unique affiliate ID in the download or installation request. Some example URLs that delivered to Traffic Converter domains were:

http://seamastersoft.com/soft.php?aid=0135&d-1&product=XPA&refer=3e6376a25 http://onlineprivatescan.com/2009/1/freescan.php?id=880135 http://traffic-converter.biz/s.php?nick=8801931355&group=880193&os=Windows

In each of the above examples, "aid," "id," and "nick" represent the affiliate who gets credit. These affiliates were making hundreds of thousands of dollars per month.

In the case of Downadup, however, the threat directly downloads an executable from the Traffic Converter domain as http://trafficconverter.biz/4vir/antispyware/loadadv.exe without any affiliate parameter; possibly meaning that the owners of Traffic Converter, or a very close partner, are actually the people behind Downadup,

rather than just an affiliate. Further, the directory "4vir" perhaps is short for "for virus," referring to Downadup. Likewise, the additional directory "antispyware" just reconfirms the well-known fact that Traffic Converter is involved in misleading application downloads. As well, the file name itself was a commonly used filename by a previous group known as IFrameBiz and/or IFrameCash who provided similar pay-per-install services. Whether there is a connection to this previous group or the file name is just a coincidence isn't entirely clear.

Soon after trafficconverter.biz disappeared, the owners came back with a new site, trafficconverter2.biz. However, after only a few days of operation, they again went down; this time claiming that their payment processor had blocked them and that they had no connection with Downadup. Such denial, when the finger is pointed at a rogue affiliate, is a common tactic used by those who are involved in pay-per-install schemes.

So, while we enjoy reading movie-plot scenarios of using Downadup to create a "Dark Google" to search for data on all infected computers, if the Downadup authors stick to their original intentions, the more likely scenario is that the authors will attempt to recoup on their investment via the installation of misleading applications or other pay-per-install applications such as adware. However, considering the amount of eyes now watching Downadup's every move, we also can't underestimate the chance that the authors may veer from their original motives.

Downadup-related search indexes poisoned with fake AV sites

Originally published March 26, 2009 by John Park

With Downadup/Conficker rising to celebrity status in the computer worm world, Symantec (along with other companies in the security industry) is hard at work, keeping our customers protected. But guess who else is hard at work at the moment? Yes, the authors of misleading applications. It isn't the first time that they have latched onto popular news to fuel their malicious intent using search engine optimization.

Let's say you are curious about Conficker, or you think your computer might be infected with Conficker. By simply searching for "Conficker C," page one of the results includes a link to an infected site being used to spread a fake antivirus program, as shown in figure 39.

Following the malicious link eventually leads you to a rogue application installation website, as shown in figure 40. (Note that this is not a screenshot of Windows Explorer, but is simply a picture inside the Web browser.)

Symantec products that include network protection will trigger a signature named "HTTP Fake Scan Webpage" and block your computer from being able to visit this site. If you do somehow manage to get to the rogue application's installer at the end of the tunnel, the file will be detected (and blocked) as Downloader.Misleadapp.

A few days ago, we blogged about the possibility of Downadup using misleading applications as its payload. Even though we do not think the author of this rogue application is related to the author of Conficker, this incident shows us that the authors and affiliates of misleading applications don't want to miss a single opportunity to capitalize on established media attention.

Some obvious words of advice: be careful with the links you follow. A sincere effort to keep abreast of the latest security information might bring about some unwelcome surprises.

Figure 39

Search results for "Conficker C"

Researchers Ponder Conficker's April Fool's Activation Date Researchers Ponder Conficker's April Fool's Activation Date -- article related to Security, The Internet, and Worms. Conficker's April Fool's Activation Date -- article related to Security, The Internet, and Worms.

An Analysis of Conficker C

This addendum provides an evolving snapshot of our understanding of the latest Conficker variant, referred to as Conficker C. The variant was brought to the Conficker/addendumC/index.html - 112k - <u>Cached</u> - <u>Similar pages</u>

Windows: Conficker/Downadup Worm Spread&

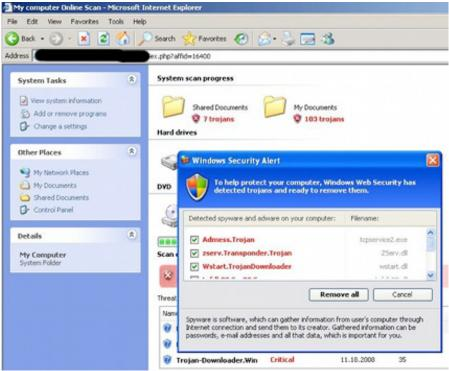
Jan 16, 2009 ... DESCRIPTION: It has been reported that the W32/Conficker.worm (also known as W32. ... ISC SANS - Conficker's autorun and social engineering ... () technews/item/elog/21135 - 9k - <u>Cacheo - Similar pages</u>

Conficker cabal

The anti-worm researchers have banded together in a group they call the **Conficker** Cabal. Members are searching for the malicious software program's author www.searching.co/canada/conficker_cabal.html - 18 hours ago - <u>Similar pages</u>

Conficker c The latest variant of the worm, Conficker C, which was noticed in early March, is expected to lanch its attack once the system date on an infected machine ... www.cine.co/canada/conficker_c.html - 18 hours ago - <u>Similar pages</u> More results from www.

Rogue installation Web site



W32.Downadup.C pseudo-random domain name generation

Originally published March 27, 2009 by John Park

The pseudo-random domain name generation for the rendezvous point is a clever idea. The common way for a botnet to communicate with its botmaster is usually done via a single rendezvous point. Since this rendezvous point is static, whoever controls this static location owns the botnet. This poses a problem for the botmaster since this rendezvous location is the weakest link of the botnet. The botmaster can lose control of the whole botnet if the server at the rendezvous point is brought down, or if the IP is blacklisted. Fast flux, where the IP address bound to a domain name changes rapidly, was an attempt to foil IP blacklisting, but fast flux cannot protect against domain name blacklisting.

The pseudo-random domain name generation is the measure taken against domain name blacklisting, since blacklisting a large list of non-static domain names is impractical. With this, the current weakest link is eliminated.

One downside of having many rendezvous points is that not all of those locations are registered and are basically up for grabs. Once the pseudo-random domain name generation algorithm and communication protocol is reverse-engineered (which is the case for Downadup), it is possible to steal the botnet. The Downadup (Conficker) authors knew this was possible, and prepared against this weakness by using asymmetric cryptographic authentication on the client. With the asymmetric cryptographic authentication, the botnet cannot be overtaken unless you have the correct private key.

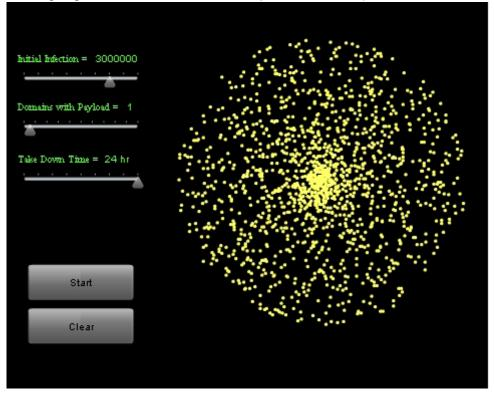
The latest variant (.C) of Downadup has been improved in direct response to the Conficker Working Group's domain-name reservations, by increasing the number of possible daily rendezvous points from 250 to 50,000— thus making it practically infeasible to register all of those domain names daily.

One interesting bit of the .C variant is that the infected machine is querying back less aggressively than previous variants, such as querying only once a day, not every 2 or 3 hours, and each infection is randomly querying a different set of 500 domains out of the 50,000 generated domains. Thus, if a botmaster with the correct private key registers one domain name, that domain will only be reached by 1% of the total Downadup population directly. Note that 1% is an idealistic value and will actually vary due to the pseudo-random generation used, whether machines are online, time of day, whether a host will reach the intended domain, etc. A possible reason for this less aggressive stance is that it is not easy to build a server that can handle the massive amounts of traffic from three million+ infected machines, which can practically DDoS the server if not throttled on the client side.

While 1% seems small, over time, if the botmaster registers one domain name each day, within a month a third of the botnet could be reached directly. The following is a simulation to show how much of the Downadup-in-fected machine population will be reached starting from April 1, 2009. This simulation uses a very simple model and assumes some ideal conditions, such as equal distributions in regard to domain generation, the time of day that domains are queried, the fact infections and online hosts are not equally dispersed across time zones, etc. However, hopefully the simulation provides a view into how patience, and even just a few registered domains on the part of the authors, could still yield worthwhile results. We've provided three variables that can be tweaked:

- Initial infection: Total number of .C infected hosts. The .C variant was spread by updating .B hosts, which ranged around 3 million at the time the .C updates were released. However, the number of .B hosts that have been converted to .C is likely a small fraction of that.
- **Domain with payload:** Is the number of domains the botmaster will register each day. (The default is set to one per day.)
- Take Down Time: Is the time to take down the malicious domain name if detected. If the server hosting the malicious payload was taken down within 6 hours, a quarter of the Downadup-infected population would receive the payload.

Domain reach of Downadup botnet Click image to go to download and run simulation. (Requires Adobe Flash Player)



One more thing—if a P2P network is used to re-distribute the payload, using this 1% as the seeder nodes, the efficacy of this payload distribution method is much greater than using just the direct distribution as shown above.



Downadup + Waledac?

Originally published April 8, 2009 by Brian Ewell

We have come across a system infected with W32.Downadup.C that has provided some interesting information. We discovered some similarly named files, 484528750.exe and 484471375.exe, which had shown up in the \Windows\temp folder within one minute of each other. These files turned out to be W32.Waledac and a modified W32.Downadup variant, respectively.

The W32.Downadup variant has some minor differences in functionality, but the presence of the W32.Waledac sample begs the question, "Is Downadup spreading Waledac?" The information we currently have may only be circumstantial, but is certainly worth investigating. We'll continue to monitor this in an effort to gather more data and determine if this type of dual infection is indeed a trend.s

How the Downadup variants, and other risks, are associated with each other is discussed at length in this YouTube video on the Security Response channel.

Editor's Note: Further analysis helped us to determine just how W32.Waledac and a new variant of Downadup ended up on a W32.Downadup.C infected computer. It looks like a Downadup-associated attacker seeded instructions to a computer in the peer-to-peer (P2P) network of W32.Downadup.C. The instructions told the computer to download W32.Waledac from a predetermined location. It then passed these instructions on to other compromised computers within the P2P network, which successively download W32.Waledac as well.

W32.Downadup.E—back to basics

Originally published April 9, 2009 by Patrick Fitzgerald

Once again we find ourselves sucked into a maelstrom of questions and uncertainty surrounding the threat Downadup, which is now a household name (just in case you haven't heard of it, it's also known as Conficker). I'm sure that the people working in the security industry can marvel at their loved ones finally taking an interest in their job, which for once has gone past feigned interest and polite smiles. So, what have the little scamps behind Downadup been up to this time?

Yesterday, Brian Ewell wrote about new developments regarding W32.Downadup in his blog entry entitled Downadup + Waledac. That blog mentioned some differences in functionality and put forward a possible association with Waledac. Today's post will provide some more details about these differences.

We observed W32.Downadup downloading a binary over its peer-to-peer mechanism. The downloaded binary incorporates the spreading mechanisms used by W32.Downadup.A. However, this binary is a new variant and is detected by Symantec products as W32.Downadup.E.


- 1. It patches "tcpip.sys" in order to increase the number of concurrent network connections available on the system.
- 2. The exploitation of the MS08-067 vulnerability, which had not featured in W32. Downadup.C, is now included in W32. Downadup.E.
- 3. This variant also uses the SMB protocol to identify the target system before attempting to exploit it. This is most likely an attempt to increase the chances of successful exploitation.
- 4. This worm has the UPnP capabilities that we saw in previous versions of Downadup. The threat exploits weaknesses in certain routers to allow access to compromised machines from external networks.
- 5.W32.Downadup.E will remove itself from the system on or after May 3, 2009.

The ultimate purpose of W32.Downadup.E is to install W32.Downadup.C on vulnerable systems. W32. Downadup.C will **not** be removed after May 3, 2009. When W32.Downadup.C first appeared, analysis of the code suggested that the authors wanted to consolidate the position of the botnet by removing the worm capabilities. Now it appears that the authors have been refactoring their code in favor of a more modular design. With this new approach, Downadup now employs a two-phase approach. The noisy behavior associated with the spreading mechanisms has been separated from the relatively quiet behavior observed with W32.Downadup.C.

So, the development cycle continues, but this latest incident may have given a glimmer of insight into the underlying purpose of this botnet. As mentioned earlier this threat downloads and installs W32.Waledac onto the compromised system. This is yet more evidence that this is a botnet for hire and the motivations are merely financial—hardly surprising given the global economic climate.

Symantec customers are protected from this latest threat, since our behavior-based heuristics picked this up when it appeared. Keep your antivirus up to date, stay patched, and stay safe. The technical write-up on this latest Downadup variant can be found here.

Big thanks to Ka Chun Leung and Sean Kiernan for their analysis of these threats.



Connecting the dots: Downadup/Conficker variants

Originally published April 21, 2009 by Ben Nahorney

For the last couple weeks, all's been pretty quiet on the Downadup/Conficker front. While we're still performing our 'daily patrols' here in Security Response, watching for signs of something new, quiet moments like this give us a chance to reflect on what has come to pass so far.

What we've discovered looking back is that there has been some confusion about the different Downadup variants—what each one does and how they interrelate. It's not surprising, given that a feature present in one version is often absent in another. Some largely stand on their own, some install other risks, and others largely seem to exist in order to update their siblings. Try describing how each works and you're likely to find yourself reminded of an Abbott and Costello routine.

In order to connect the dots between Downadup variants, we've developed a new video that charts the family from the first variant up to today, as well as what behaviors we expect in the future. We focus on how each variant relates to its siblings, painting a clearer Downadup family portrait.

Connecting the Dots: Downadup/Conficker Variants



For those of you looking for a quick-and dirty rundown of the video, here's the timeline summarized:

- November 22, 2008: W32.Downadup is released
- December 28, 2008: W32.Downadup.B is released
- March 4, 2009: W32.Downadup.B downloads W32.Downadup.C
- April 1, 2009: W32.Downadup.C begins checking 500 of 50,000 domains
- April 7, 2009:
 - W32.Downadup.E is seeded into W32.Downadup.C P2P network
 - W32.Downadup.E updates W32.Downadup.B
 - W32.Downadup.C downloads other risks

Find yourself struggling to keep up with this evolving threat? Try subscribing to some of our Security Response feeds. You have your choice between this blog, our writeups, or even our YouTube channel. We'll keep a lookout and let you know when something new appears.

Thanks to Eric Chien, Ka Chun Leung, and Sean Kiernan for their help making sense of the alphabet soup that is the Downadup family.

W32.Downadup P2P scanner script for Nmap

Originally published April 22, 2009 by the Security Intel Analysis Team

Symantec's Security Intelligence Analysis Team has collaborated with Nmap contributor Ron Bowes to aid in the development of an Nmap script that is able to detect hosts infected with W32.Downadup.C by enumerating the peer-to-peer (P2P) protocol used by the worm. The script has been made available to the public via nmap.org. The script has also been bundled in with the latest Nmap beta, nmap-4.85BETA8. If you are using an older version of Nmap that does not contain the Nmap scripting engine, you may want to download this updated version.

If you are new to using Nmap scripts I suggest that you check out Ron's blog, which has lots of details on how to use the script with Nmap. Once you have located infected systems you can use the Symantec W32.Downadup Removal Tool to clean the infected system.

Conclusion

To date, Downadup is one of the most complex worms in the history of malicious code. With so many facets, it has been an interesting threat to analyze. Figuring out its propagation techniques, unusual methods of protection, and secure systems for updating are the sorts of challenges that lead someone into the security profession. But while these factors combined may seem to account for its widespread success, the truth of the matter is the real reason is much more prosaic—complacency.

As we've mentioned before, there's nothing in this threat that hasn't been seen before in one form or another. While some of the tricks take a new twist on an old theme, there are very few things that Downadup could get by with in a well-secured network.

The exploitation of MS08-067 was by far the strongest propagation technique the worm used to enter a network. However, the appearance of W32.Downadup came nearly a month after the patch release. In most IT environments, this should be plenty of time to test and roll out a patch, especially one listed as "critical" in its Microsoft Security Bulletin.

Nor are RPC exploits something new. Some of the biggest worms, such as W32.Blaster in 2004, utilized flaws in this service to rack up massive infection numbers—much bigger than Downadup. We even see old stand-by threats, like the Spybot family of worms, continue to leverage old, seemingly outdated RPC vulnerabilities.

Properly administrating removable and network drives is equally as important. Like some candy bars, with their hard outside and chewy inside, Downadup often used MS08-067 to enter a network, and once inside, found success with these other propagation techniques. All it takes is one vulnerable computer exploited to gain access to this soft, chewy intranet.

The key element in protecting your computer or network from such exploitative threats is proactive patch testing and implementation. The disabling of AutoPlay and enforcing strong network passwords for shares provide the final one-two punches that render a threat like Downadup inert. And as a safety precaution, block network perimeter access to any ports used by the threat—in this case ports 139 and 445. As is the case with all threats in today's landscape, a well-managed network is a safer network.

Appendix A: Comparison of variant features

There's a lot of variety when it comes to the members of the Downadup family of worms. One feature present in a variant is often absent in another. Some largely stand on their own, some install other risks, and others seem to exist solely to update their siblings. With such a heterogeneous mix of behaviors in mind, we've created the following table that outlines the various features and which variants they apply to.

Table 2 Comparison of features								
	W32.Downadup	W32.Downadup.B	W32.Downadup.C	W32.Downadup.E				
Uses MS08-067*	Х	Х		Х				
Uses Geo-IP data to determine language*	Х	Х						
Generates a daily list of domains*	Х	Х	Х					
Smart network scanning		Х						
Bruteforces SMB passwords		Х						
UPnP router pass- through		Х		Х				
Spreads using AutoPlay		Х						
Peer-to-peer updates*		Х	Х					
Ends security- related processes and services			Х					
Deletes itself after a chosen date				Х				
Has downloaded other risks			Х					

* Designates a difference between variants on how the feature is used. Differences detailed below.

Spreads using MS08-067

The threat takes advantage of the Microsoft Windows Server Service RPC Handling Remote Code Execution Vulnerability to spread to unpatched computers. This vulnerability was discovered and patched in October 2008. However, many computer users and administrators were slow to apply the patch, allowing the worm to effectively exploit this vulnerability over the next few months.

W32.Downadup.E also uses MS08-067 to spread, but in a different way. When this variant attempts to infect a computer that already has W32.Downadup.B on it, the .B variant will reply back, declaring its presence and ask-ing for updated files. W32.Downadup.E will then send back a copy of itself.

Uses Geo-IP data to determine language

The threat gathers the computer's IP address and then uses a table of IPs associated to particular geographic locations in order to determine the country the computer is located in, and then ascertain the associated language based on this location.

W32.Downadup performed this function by downloading a Geo-IP file from a predetermined location. However, when this file was removed from the server, it was unable to determine the location and language. W32. Downadup.B addressed this issue by embedding the Geo-IP data within the threat.

Generates a daily list of domains

The threat generates a list of domain names each day and checks these domains for files to download. The number of sites checked daily depends on the version. W32.Downadup and W32.Downadup.B check a list of 250 domains each day. In the case of W32.Downadup.C, it generates a list of 50,000 domains daily and checks 500 of them.

Smart network scanning

Scans the network for hosts in such a way that its traffic doesn't stand out. It does this by varying the address ranges it scans for vulnerable hosts and the time between each attempt, based on the speed of the average bandwidth available to the computer.

Bruteforces SMB passwords

The threat scans the local network for open network shares and attempts to gain access to them by trying a list of predetermined passwords.

UPnP router pass-through

The threat contains a feature to allow it to get past routers or other gateway devices. It uses the Universal Plug-and-Play (UPnP) protocol to determine if it is behind a gateway. If so, it attempts to obtain the external IP address of the gateway device, then sets up port forwarding rules on the device.

Spreads using AutoPlay

The threat copies itself to removable drives in an attempt to spread through these devices. When an infected removable device is inserted into a computer, the AutoPlay dialog created by the threat makes it appear as though it's a folder that the user would be opening.

Peer-to-peer updates

The threat has peer-to-peer capabilities. This allows an attacker to upload files to one Downadup-infected computer, which can then spread them to other computers within the P2P network.

While both W32.Downadup.B and W32.Downadup.C contain similar functionality, the P2P mechanism in the .C variant is more robust. It contains enhancements to the P2P bootstrapping techniques, the digital signing of files transferred, and a custom P2P protocol not present in previous versions.

Ends security-related processes and services

The threat ends processes and services related to security software. It also prevents a compromised computer from accessing security-related Web sites, such as www.symantec.com.

Deletes itself after a chosen date

The threat removes itself from compromised computers after a certain date. In the case of W32.Downadup.E, this date is May 3, 2009.

Has downloaded other risks

The threat has downloaded other threats on a Downadup-infected computer. So far this includes copies of W32. Waledac and SpywareProtect2009.

Appendix B: How do I know if I have Downadup?

Written by Conor Murray

Using the command line and some tools freely available for download from the Internet, you can easily determine whether it is infected with Downadup. When present on the computer, and actively running, Downadup generates a lot of network traffic. While it does sleep for some time periods, by and large it will be engaged in contacting other computers over the network and Internet.

Downadup tends to manifest itself as a hidden randomly named .dll file on the computer. The most common location for it is the C:\Windows\System32 folder, but it could also exist in any of the following locations:

- %ProgramFiles%\Internet Explorer\[RANDOM FILE NAME].dll
- %ProgramFiles%\Movie Maker\[RANDOM FILE NAME].dll
- %Temp%\[RANDOM FILE NAME].dll
- C:\Documents and Settings\All Users\Application Data \[RANDOM FILE NAME].dll

The command line is your friend

The first step to take in determining whether a computer is infected with Downadup is to load up a Command Prompt. Click **Start** and then **Run...**, type cmd, and then press **Enter**.

At the command prompt simply type the following:

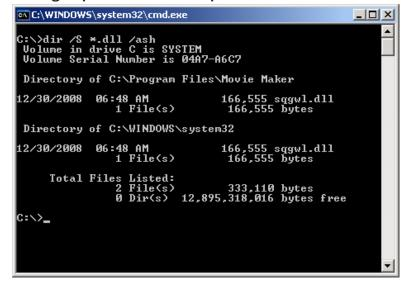
dir /S *.dll /ash

This will identify all DLLs on the computer that have attributes set to A (archive), S (system), and H (hidden).

Notice the results of our dir command in Figure 41. We have the randomly named .dll file in two locations:

- C:\Program Files\Movie Maker\sqgwl.dll
- C:\Windows\System32\sqgwl.dll

Notice that the DLL has the same name in each folder, yet we mentioned it was randomly named. In actual fact the threat has code for naming the DLL. This code uses your computer name as one of the factors in creating the name. The particuFigure 41 Listing of possible Downadup .dll files



lar sample used will always be called sqgwl.dll on our test computer because it always has the same computer name.

Now we are pretty sure that we have this threat on the computer. However this is not necessarily enough. It is likely there are various software packages out there that also have hidden DLLs of this nature, so you do not want to go scrambling to delete these .dll files just yet. You are not able to anyway because of the special file attributes it sets.

A further check to carry out is to determine the attributes and access control list (ACL) of the DLLs. You can use the attrib and cacls commands to do this:

- Attrib [LOCATION OF .DLL FILE] (e.g.: attrib C:\Windows\System32\sqgwl.dll)
- Cacls [LOCATION OF .DLL FILE] (e.g: cacls C:\Windows\System32\sqgwl.dll)

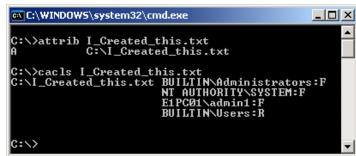
Figure 42 shows the results of the attrib and cacls command.

So what do we have here? The attrib command returned back that the .dll file in question had the following attributes set: A, S, H, and R (read-only). The result from the cacls command is interesting in that we see that the ACL for the file is set to Everyone: (special access:). It looks like we do not have the access rights to delete or move the file. As a comparison the following screenshot shows the ACL for a text file that we, as an administrator, created on the computer. Notice that the Administrator ACL is set to F (full access) as is the System ACL. (Note: The administrator account is called admin1.)

Figure 42 Attrib and cacls commands 🚳 C:\WINDOWS\system32\cmd.exe _ 🗆 X ٠ Directory of C:\WINDOWS\system32 06:48 AM 1 File(s) 166,555 sqgwl.dll 166,555 bytes 12/30/2008 Total Files Listed: File(s) 333,110 bytes 12,893,880,320 bytes free Й Dir(s) C:\>attrib c:\windows\system32\sqgwl.dll A SHR C:\windows\system32\sqgwl.dll C:\>cacls c:\windows\system32\sqgwl.dll c:\windows\system32\sqgw1.dll Everyone:(special access:) READ_CONTROL SYNCHRONIZE FILE_GENERIC_READ FILE_READ_DATA FILE_READ_EA__ READ_ATTRIBUTES FILE C:>>

Figure 43

Attrib and cacls commands



So to summarize this section:

• We used the dir command to search for any .dll files on the computer that had attributes set to ASH.

• We also checked these attributes using the attrib command.

• Using the cacls command we checked the Access Control List for any .dll files found with the dir command. If these DLLs had "abnormal" ACLs, such as Everyone: (special access:), then it would heighten our suspicion levels even further.

Use Process Explorer

If the threat is actively running then the DLL will be injected into a legitimate process on our computer. This legitimate process is svchost.exe.

Process Explorer is a free tool from Mark Russinovich that shows you information about which handles and DLLs processes have been opened or loaded. We can use this tool to determine whether the DLL has injected itself into any processes that are running on our computer.

It's worth noting that Process Explorer is usually called procexp.exe on the computer. Certain versions of Downadup actually have code to check whether the user is trying to load procexp.exe and will prevent it from doing so. A simple trick is to rename procexp.exe to something else. I called it poc.exe

Once process explorer is loaded, press Ctrl+F to load up the Process Explorer Search dialog box. Enter the name of the .dll file into the Search box. In my case it is sqgwl.dll.

Notice that in Figure 44 we only typed the first three letters of the .dll file name into the Search box. The results show that a Process, svchost.exe has sqgwl.dll injected into it.

Recall that although we have two sqgwl.dlls on our computer, only one is actually active. It appears that the one located in the C:\Program Files\Movie Maker folder is actively running on the computer.

Observe network traffic

In this section we will observe examples of the traffic generated by Downadup. You can simply use your favorite packet capturing tool to observe network traffic. In this case we're using Wireshark, and it's predecessor, Ethereal.

Wireshark is usually called wireshark. exe on the computer. As is the case with Process Explorer, certain versions of Downadup have code to check if a user is trying to execute wireshark.exe and prevent it from loading. As before, rename wireshark.exe to something else.

As previously mentioned, when active, Downadup will generate its share of

Figure 44 Downadup found using Process Explorer

💐 Process Explorer - Sysinternals	: www.sys				
File Options View Process Find	Handle L	lsers H	Help		
🖬 😰 🚍 🗈 💷 🕥 😭	*	# 0 G	€]		
Process	PID	CPU	Description	Compan	
Interrupts	n/a	0.03	Hardware Interrupts		
DPCs	n/a		Deferred Procedu		
🖃 🛄 System	4	0.16			
🖃 🚞 smss.exe	852		Windows NT Ses		
csrss.exe	924		Client Server Run		
🖃 🌆 winlogon.exe	948		Windows NT Log		
🖃 📩 services.exe	992		Services and Con		
📩 svchost.exe	1188		Generic Host Pro		
📩 svchost.exe	1252		Generic Host Pro	Microsoft	
T / N				1	
Process Explorer Search					×
Handle or type: sqg				Search	Cancel
Process	≜ Han				
svchost.exe 14	68 C:\Pi	rogram F	Files\Movie Maker\s	:qgwl.dll	
CP					

network traffic. It will sleep for certain time periods, but by and large it will be engaged in contacting other computers on the network and Internet. Different variants of Downadup will have different traffic patterns.

W32.Downadup.B generates a lot of ARP requests as it tries to locate computers on the network it is directly attached to. It also makes DNS queries to what appear to be randomly named Web sites. (They are not randomly named however.)

Figure 45 shows a computer (IP address 192.168.2.3) infected with W32.Downadup.B querying for any other computers on the local 192.168.2.X network.

ARP requests captured by Ethereal

🍘 ен	🕝 ex.pcap - Ethereal								
Eile	<u>Eile Edit View Go Capture Analyze Statistics Help</u>								
	▋ ▙								
Eilter	er: Expression Clear Apply								
No		Time	Source	Destination	Protocol	Info			
		222.755513	QuantaCo_4b:8b:6b	Broadcast	ARP	who has 192.168.2.59? Tell 192.168.2.3			
	86	226.958469	QuantaCo_4b:8b:6b	Broadcast	ARP	Who has 192.168.2.60? Tell 192.168.2.3			
		229.989312	QuantaCo_4b:8b:6b	Broadcast	ARP	Who has 192.168.2.60? Tell 192.168.2.3			
		231.161385	QuantaCo_4b:8b:6b	Broadcast	ARP	Who has 192.168.2.61? Tell 192.168.2.3			
		235.364334	QuantaCo_4b:8b:6b	Broadcast	ARP	who has 192.168.2.62? Tell 192.168.2.3			
		239.567260	QuantaCo_4b:8b:6b	Broadcast	ARP	Who has 192.168.2.63? Tell 192.168.2.3			
		243.770202	QuantaCo_4b:8b:6b	Broadcast	ARP	who has 192.168.2.64? Tell 192.168.2.3			
		247.973141	QuantaCo_4b:8b:6b	Broadcast	ARP	Who has 192.168.2.65? Tell 192.168.2.3			
		252.176071	QuantaCo_4b:8b:6b	Broadcast	ARP	Who has 192.168.2.66? Tell 192.168.2.3			
		256.379152	QuantaCo_4b:8b:6b	Broadcast	ARP	who has 192.168.2.67? Tell 192.168.2.3			
		260.581970	QuantaCo_4b:8b:6b	Broadcast	ARP	who has 192.168.2.68? Tell 192.168.2.3			
		264.785295	QuantaCo_4b:8b:6b	Broadcast	ARP	who has 192.168.2.69? Tell 192.168.2.3			
		268.987817	QuantaCo_4b:8b:6b	Broadcast	ARP	who has 192.168.2.70? Tell 192.168.2.3			
		273.190865	QuantaCo_4b:8b:6b	Broadcast	ARP	who has 192.168.2.71? Tell 192.168.2.3			
	99	276.252847	QuantaCo_4b:8b:6b	Broadcast	ARP	who has 192.168.2.71? Tell 192.168.2.3			

Figure 46 shows the same computer making DNS requests for the "random" Web sites.

Figure 4	Figure 46								
DNS	DNS requests captured by Ethereal								
	🖉 ex.pcap - Ethereal								
	-	Go Capture Analyze Statistics	Help						
- Luc i	Edic Tict	30 Sabraro Buaiyzo Statistica	Deb						
	e e	🎬 🕍 🗁 🞇 🗙	r 🖨 🖕	🔿 🖏	₮ ⊻ 🗏 🖳 (Q, Q, Q, 🖸 🕍 🗹 🔡 💥 🧭				
Eilter:			•	Expression	. Clear Apply				
No. +	Time	Source	Destination	Protocol	Info				
22	26 1773.	289905 192.168.2.3	78.137.163.160	TCP	1157 > http [ACK] seq=1 Ack=1 win=65535 [TCP CHECKSUM INCORRECT] Len=0				
		289958 192.168.2.3	78.137.163.160	HTTP	GET /?o=312&l=dir HTTP/1.0				
		295725 78.137.163.160	192.168.2.3	TCP	http > 1157 [ACK] seq=1 Ack=155 win=6432 Len=0				
		313965 78.137.163.160	192.168.2.3	HTTP	HTTP/1.1 200 OK (text/html)				
		314049 192.168.2.3	78.137.163.160	TCP	1157 > http [RST, ACK] Seq=155 Ack=1381 Win=0 Len=0				
		318120 192.168.2.3	192.168.2.1	DNS	Standard query A mayfr.cn				
		319130 192.168.2.3	192.168.2.1	DNS	Standard query A xjvxuyxi.biz				
		319565 78.137.163.160	192.168.2.3	HTTP	Continuation or non-HTTP traffic				
		319587 192.168.2.3	78.137.163.160	TCP	1157 > http [RST] Seq=155 Len=0				
		320637 192.168.2.3	192.168.2.1	DNS	Standard query A fwlzjays.cn				
		323079 192.168.2.3	192.168.2.1	DNS	Standard query A fumtxefncno.ws				
		323131 192.168.2.3	192.168.2.1	DNS	Standard query A orazuaerd.cc				
		323372 192.168.2.3	192.168.2.1	DNS	Standard query A vpjzdtkh.com				
		326598 192.168.2.3	192.168.2.1	DNS	Standard query A mhtfdgztpq.cc				
		327018 192.168.2.3	192.168.2.1	DNS	Standard query A canangh net				
		327321 192.168.2.3	192.168.2.1	DNS	Standard query A spgddzneu org				
		327363 192.168.2.3	192.168.2.1	DNS	Standard query A rogetapb info				
		332451 192.168.2.1	192.168.2.3	DNS	Standard query response, No such name				
		332725 192.168.2.3	192.168.2.255	NBNS	Name query NB ORAZUAERD.CC<00>				
24	45 1773.	334881 192.168.2.1	192.168.2.3	DNS	Standard query response, No such name				

W32.Downadup.C generates a lot of UDP traffic as it communicates with other computers on its peer-to-peer network. Warning signs on a network monitoring system would be large volumes of UDP traffic originating from certain computers on your network. Figure 47 shows a computer (193.95.X.X) using UDP to communicate with other computers on the Internet.

Figure 47

🗿 еха	m <mark>ple.pcap - Eth</mark> ei	real			
jie į	Edit <u>V</u> iew <u>G</u> o y	<u>Capture Analyze Statis</u>	itics Help		
Ð	i di 🐏	🏽 🕒 🔛	× 🖗 📇 🗟 🤄	Þ ⇔ ⇔	₮⊻ ■ ■ •, •, •, 11 ₩ № 15 ≫ (
ilter:				▼ Expression	. Clear Apply
Vo. +	Time	Source	Destination	Protocol	Info
	23 2.046272	193.95.	78.139.	TCP	1809 > 13621 [SYN] Seq=0 Len=0 MSS=1460
	24 2.528058	193.92.	193.95.	UDP	Source port: 36902 Destination port: 13562
	25 2.530385	193.95.	193.92.	IP	Fragmented IP protocol (proto=UDP 0x11, off=0)
	26 2.530397	193.95.	193.92.	IP	Fragmented IP protocol (proto=UDP 0x11, off=1480)
	27 2.530404	193.95.	193.92.	UDP	Source port: 13562 Destination port: 36902
	28 2.999461	193.95.	144.164.	UDP	Source port: 1047 Destination port: 45463
	29 3.124726	193.95.	94.176.	TCP	1810 > 37489 [SYN] Seg=0 Len=0 MSS=1460
	30 3.155264	94.80.	193.95.	UDP	Source port: 31975 Destination port: 16801
	31 3.157526	193.95.	94.80.	IP	Fragmented IP protocol (proto=UDP 0x11, off=0)
	32 3.157536	193.95.	94.80.	IP	Fragmented IP protocol (proto=UDP 0x11, off=1480)
	33 3.157543	193.95.	94.80.	UDP	Source port: 16801 Destination port: 31975
	34 3.691767	193.92.	193.95.	IP	Fragmented IP protocol (proto=UDP 0x11, off=0)
	35 3.691775	193.92.	193.95.	IP	Fragmented IP protocol (proto=UDP 0x11, off=1000)
	36 3.691778	193.92.	193.95.	IP	Fragmented IP protocol (proto=UDP 0x11, off=1480)
:	37 3.692002	193.92.	193.95.	IP	Fragmented IP protocol (proto=UDP 0x11, off=2480)
	38 3.692005	193.92.	193.95.	UDP	Source port: 36902 Destination port: 13562
	39 3.699923	193.95.	193.92.	UDP	Source port: 13562 Destination port: 36902
	40 4.033950	94.80.	193.95.	IP	Fragmented IP protocol (proto=UDP 0x11, off=0)
	41 4.033962	94.80.	193.95.	IP	Fragmented IP protocol (proto=UDP 0x11, off=1480)
	42 4.033966	94.80.	193.95.	UDP	Source port: 31975 Destination port: 16801
	43 4.041932	193.95.	94.80.	UDP	Source port: 16801 Destination port: 31975
	44 5.122995	132.239.	193.95.	UDP	Source port: 49845 Destination port: 13562
	45 5.125516	193.95.	132.239.	IP	Fragmented IP protocol (proto=UDP 0x11, off=0)
	46 5.125530	193.95.	132.239.	IP	Fragmented IP protocol (proto=UDP 0x11, off=1480)
	47 5.125536	193.95.	132.239.	UDP	Source port: 13562 Destination port: 49845

Use gmer

Gmer is a useful rootkit detection tool. Simply load it up and allow it to scan for rootkit activity.

Gmer is usually called gmer.exe on the computer. Once again, certain versions of Downadup check whether the user is trying to load it and will prevent it from running. Rename gmer.exe before executing it.

When installed, Downadup creates a hidden service. Notice there is a very evident red highlighting for an entry in figure 48. It appears that we have a hidden service called rexyv and it looks like it is utilizing sychost.exe.

Figure 48 DNS requests captured by Ethereal

GMER 1	.0.15.14966					
Rootkit/Malware >>>						
Туре	Name	Value				
AttachedD	\FileSystem\Fastfat \Fat	fltmgr.sys (Microsoft Filesystem Filter				
Device	\Driver\Tcpip \Device\Ip	wpsdrvnt.sys (Symanted CMC Firewall				
AttachedD	\Driver\Topip \Device\Ip	SYMTDI.SYS (Network Dispatch Driv				
Device	\Driver\Topip \Device\Top	wpsdrvnt.sys (Symanted CMC Firewall				
AttachedD	\Driver\Topip \Device\Top	SYMTDI.SYS (Network Dispatch Driv				
Device	\Driver\Topip \Device\Udp	wpsdrvnt.sys (Symanted CMC Firewall				
AttachedD	\Driver\Tcpip \Device\Udp	SYMTDI.SYS (Network Dispatch Driv				
Device	\Driver\Tcpip \Device\Rawlp	wpsdrvnt.sys (Symanted CMC Firewall				
AttachedD	\Driver\Tcpip \Device\Rawlp	SYMTDI.SYS (Network Dispatch Driv				
Service	C:\WINDOWS\system32\svchost.exe (*** hidden ***)	[AUTO] rexyv				

Nmap appendum

Another method for detecting the presence of W32.Downadup.C is through the use of Nmap—a security assessment tool that provides port scanning capabilities across a network. The latest version has a bundled script called p2p-conficker.nse that can be used to scan for W32.Downadup.C-infected computers. The script works by checking the activity associated with the peer-to-peer ports that this particular version uses to communicate.

It's worth noting that if you try to use Nmap to scan your own, local machine you will get the following message:

Skipping SYN Stealth Scan against localhost (127.0.0.1) because Windows does not support scanning your own machine (localhost) this way.

This is because the script is meant to be used to check other systems on the network, rather than the computer you are using.

In figure 49, a computer that is infected with W32.Downadup.C has an IP address of 192.168.2.3. The screenshot shows the script-enabled Nmap scan running from the command line. The results show that Nmap thinks the computer at 192.168.2.3 is likely infected.

Figure 49 DNS requests captured by Ethereal

C:\WINDOWS\system32\cmd.exe	
C:\Program Files\Nmap>nmap -p 445 -T4script p2p-conficker,smb-os-discovery, b-check-vulns 192.168.2.3	.s
Starting Nmap 4.85BETA9 < http://nmap.org > at 2009-05-15 09:36 GMT Daylight 1 e Interesting ports on 192.168.2.3: PORT STATE SERVICE 445/tcp open microsoft-ds MAC Address: 00:C0:9F:4B:8A:CF (Quanta Computer)	[i
Host script results: smb-os-discovery: Windows XP LAN Manager: Windows 2000 LAN Manager Name: WORKGROUP-EIPC01 System time: 2009-05-15 09:34:44 UTC+1 p2p-conficker: Checking for Conficker.C or higher i Check 1 (port 60436/tcp): INFECTED (Received valid data) i Check 2 (port 41248/tcp): INFECTED (Received valid data) i Check 3 (port 26868/udp): INFECTED (Received valid data) i Check 4 (port 46278/udp): INFECTED (Received valid data) i Check 4 (port 46278/udp): INFECTED (Received valid data) i Check 5: Host is likely INFECTED smb-check-vulns: Conficker: Likely INFECTED (by Conficker.D or higher)	
Nmap done: 1 IP address (1 host up) scanned in 1.73 seconds C:\Program Files\Nmap}_	

Conclusion

As we have observed, using the command line and some simple command line tools we were able to ascertain whether we have Downadup present on our computer. Unfortunately, due to the file attributes and ACLs set on the dll, it is not possible to delete the file using a simple delete command.

So if you happen to be unfortunate enough to get infected with Downadup, then our advice is to get the fixtool from Symantec. After cleaning the computer, ensure AutoProtect is enabled and that your antivirus definitions are kept up-to-date.

Any technical information that is made available by Symantec Corporation is the copyrighted work of Symantec Corporation and is owned by Symantec Corporation.

NO WARRANTY . The technical information is being delivered to you as is and Symantec Corporation makes no warranty as to its accuracy or use. Any use of the technical documentation or the information contained herein is at the risk of the user. Documentation may include technical or other inaccuracies or typographical errors. Symantec reserves the right to make changes without prior notice.

About Symantec

Symantec is a global leader in providing security, storage and systems management solutions to help businesses and consumers secure and manage their information. Headquartered in Cupertino, Calif., Symantec has operations in more than 40 countries. More information is available at www.symantec.com.

About the editor

Ben Nahorney is a Senior Information Developer in Symantec Security Response.

For specific country offices and contact numbers, please visit our Web site. For product information in the U.S., call toll-free 1 (800) 745 6054. Symantec Corporation World Headquarters 20330 Stevens Creek Blvd. Cupertino, CA 95014 USA +1 (408) 517 8000 1 (800) 721 3934 www.symantec.com Copyright © 2009 Symantec Corporation. All rights reserved. Symantec and the Symantec logo are trademarks or registered trademarks of Symantec Corporation or its affiliates in the U.S. and other countries. Other names may be trademarks of their respective owners.