Recent InPage Exploits Lead to Multiple Malware Families

unit42.paloaltonetworks.com/unit42-recent-inpage-exploits-lead-multiple-malware-families/

Jacob Soo, Josh Grunzweig

By Jacob Soo and Josh Grunzweig

November 2, 2017 at 1:00 PM

Category: Unit 42

Tags: BioData, Confucius, InPage, MY24

In recent weeks, Unit 42 has discovered three documents crafted to exploit the <u>InPage</u> program. InPage is a word processor program that supports languages such as Urdu, Persian, Pashto, and Arabic. The three InPage exploit files are linked through their use of very similar shellcode, which suggests that either the same actor is behind these attacks, or the attackers have access to a shared builder. The documents were found to drop the following malware families:

- The previously discussed CONFUCIUS B malware family
- A backdoor previously not discussed in the public domain, commonly detected by some antivirus solutions as "BioData"
- A previously unknown backdoor that we have named MY24

The use of InPage as an attack vector is not commonly seen, with the only previously noted attacks being documented by <u>Kaspersky</u> in late 2016.

The decoy documents used by the InPage exploits suggest that the targets are likely to be politically or militarily motivated. They contained subjects such as intelligence reports and political situations related to India, the Kashmir region, or terrorism being used as lure



November 2, 2017

documents.

In the blog below, we analyze and present our findings on three of these malicious InPage documents:

We also include analysis of the new backdoor we discovered: MY24.

Cyber Advisory No 91.inp

We discovered the first InPage exploit to have the following attributes:

SHA256 1d1e7a6175e6c514aaeca8a43dabefa017ddc5b166ccb636789b6a767181a022

Original Cyber Advisory No 91.inp Filename

The exploit for this document is the same one described by described by <u>Kaspersky late last</u> <u>year</u>. This exploit was unsuccessful in the latest version in InPage (Version 3.60), and as such the underlying vulnerability has likely been patched.

Overall, the entire execution flow of this malware from start to finish can be summarized as follows:

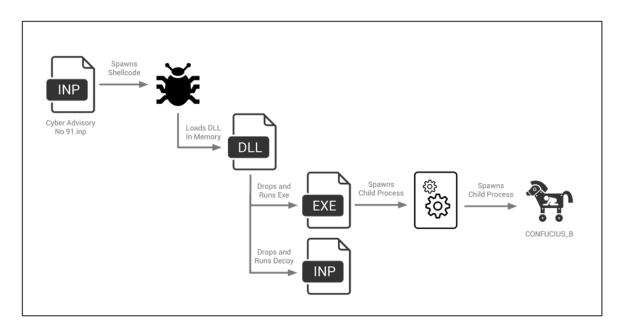


Figure 1 InPage exploit document execution flow

When the malicious .INP file is opened using a vulnerable version of InPage, it will execute the shellcode that is embedded within it.

This particular shellcode, along with the shellcode found within another InPage exploit document that will be discussed later on, began with a marker of 'LuNdLuNd', followed by a series of NOPs. It continues to identify an offset to an embedded executable file, which will

eventually be run on the victim machine.

This particular shellcode uses a unique hashing mechanism for identifying and loading Microsoft Windows libraries and functions. It uses this method to load a series of functions, as seen below:

push	ebp	
mov	ebp, esp	
push	347Ah	
push	1B7 08h	
call	loadFunction	; ntdll.dll / memcpy
add	esp, 8	
mov	ecx, [ebp+arg_0]	
mov	[ecx+0Ch], eax	
push	34C4h	
push	18708h	
call	loadFunction	; ntdll.dll / memset
add	esp, 8	
mov	edx, [ebp+arg 0]	
mov	[edx+10h], eax	
push	70472Ch	
push	187 08h	
call	loadFunction	; ntdll.dll / RtlAllocateHeap
add	esp, 8	· · · ·
mov	ecx, [ebp+arg 0]	
mov	[ecx+18h], eax	
push	1C3E72Ch	
push	18708h	
call	loadFunction	; ntdll.dll / RtlReAllocateHeap
add	esp, 8	
mov	edx, [ebp+arg_0]	
mov	[edx+14h], eax	
push	0D5786h	
push	0D4E88h	
call	loadFunction	; kernel32.dll / LoadLibraryA

Figure 2 Shellcode loading functions using custom hashing algorithm

The hashing algorithm in question can be represented in Python as follows:

- 1 def hashAlgo(string):
- 2 hsh = 0
- 3 for c in string:
- 4 v1 = ord(c) | 0x60
- 5 hsh = 2 * (hsh + v1)
- 6 return hsh
- 7 library = "ntdll.dll"
- 8 function = "memcpy"
- 9 print "[+] '{}' Library: 0x{:x}".format(library, hashAlgo(library))
- 10 print "[+] '{}' Function: 0x{:x}".format(function, hashAlgo(function))
- 11 Output:
- 12 [+] 'ntdll.dll' Library: 0x1b708
- 13 [+] 'memcpy' Function: 0x347a

This particular hashing algorithm does not appear to be widely used, however, in our searches using the YARA rule provided at the end of this blog, we were able to identify roughly 70 PE32 samples that have recently employed this same hashing technique.

The shellcode then proceeds to attempt to create a mutex with a value of "QPONMLKJIH" to ensure only one instance of the shellcode is running at a given time. Finally, the shellcode will copy the embedded payload into newly allocated memory before executing it.

This newly dropped payload is a DLL with the following attributes:

SHA256	7bbf14ced3ca490179d3727b7287eb581c3a730131331be042d0f0510bc804f9
Compile Timestamp	2015-05-08 12:51:54 UTC
PDB String	c:\users\mz\documents\visual studio 2013\Projects\Shellcode\Release\Shellcode.pdb

This particular DLL acts as a dropper, and has two embedded resource files—an executable payload that will be used to ultimately drop the final payload, as well as a decoy InPage file. It begins by spawning a new thread that loads the two files from embedded resources with names of 'BIN' and 'BIN2' respectively. The executable is dropped to the following path before it is executed:

%TEMP%\winopen.exe

The InPage decoy document is dropped to the following path before it is run:

%TEMP\SAMPLE.INP

The decoy document in question looks like the following. The rough translation to English has been provided in red:

بد بهتران کی مرد روان تا مجر سے الحاد (مین اور میں المی اور میں ایسی میں اور میں دو میں میں میں اور میں کی میں میں میں میں کی کی میں میں میں میں کی کی کی میں میں میں میں کی	Progent Pransition Description:

Figure 3 Decoy InPage file with rough translation

Based on the rough translation of this document, it appears to deal with current issues within the Kashmir region. This of course is not consistent with the original filename, and it is unclear why this is the case. Perhaps the attacker forgot to change the lure from a previous exploit, or simply didn't find it necessary. This lure, while inconsistent with the original filename, is in line with the other InPage exploit file that also looked to be of the same subject matter.

The executable file in the '%TEMP%\winopen.exe' path has the following attributes:

SHA256 692815d06b720669585a71bc8151b89ca6748f882b35e365e08cfaf6eda77049

Compile 2017-07-31 06:03:42 UTC **Timestamp**

This particular executable is made to resemble the legitimate application Putty. Unlike other files we witnessed up to this point, this sample has rudimentary anti-debugging and anti-analysis techniques in place prior to the main execution flow.

It proceeds to decrypt an embedded resource object using the RC4 algorithm. The following key is used for decryption:

VACqltywGR1v3qGxVZQPYXxMZV0o2fzp

After this data is decrypted, the following registry key is written to ensure persistence. Again, we see the malware mimic the appearance of the legitimate Putty application.

HKCU\SOFTWARE\Microsoft\Windows\CurrentVersion\RunOnce\Putty - %TEMP%\winopen.exe

Finally, the malware will spawn a new suspended instance of itself, where the decrypted data is written and subsequently executed.

This next stage of malware has the following properties:

SHA256	bb5540fe0bbc0cda08865aad891a585cd465b224bfe84762216cd04178087516
Compile Timestamp	2017-05-17 05:47:05 UTC

This malware operates almost identical to the previously witnessed sample. However, this time the embedded resource object is decrypted using the following RC4 key:

kRPAnN2DN6vfrxsJ55Lntnh7Mma8E68s

The next, and last stage of this malware execution has the following attributes:

SHA256 d1a14bc3160f5ed6232ceaf40de1959d7dba3eae614efd2882b04d538cda825b

This final payload is an instance of the CONFUCIUS_B malware family, which <u>we have</u> <u>previously discussed</u>. This particular sample attempts to connect to the following host for C2 operations:

151.80.14[.]194

Intelligence Report-561 (1).inp

We identified this malicious InPage document as having the following attributes:

SHA256	35c5f6030513f11fd1dcf9bd232de457ba7f3af3aedc0e2e976895b296a09df6
Original Filename	Intelligence Report-561 (1).inp

This particular exploit file uses the exact same shellcode witnessed previously, where an embedded DLL is loaded into memory. Again, this executable drops and executes two files—a Microsoft Windows executable payload and an InPage decoy document. The embedded payload within the shellcode has the following attributes:

SHA256	83e3b2938ee6a3e354c93c6ec756da96b03cc69118b5748b07aee4d900da1844
Compile Timestamp	2015-05-08 12:51:54 UTC
PDB String	c:\users\mz\documents\visual studio 2013\Projects\Shellcode\Release\Shellcode.pdb

Again, we see the executable payload and decoy document dropped to the following respective locations:

- %TEMP%\winopen.exe
- %TEMP%\SAMPLE.inp

The dropped executable is a previously undocumented backdoor written in Delphi that has been named BioData by multiple antivirus organizations.

This InPage exploit document follows a much simpler execution flow, as seen in the following diagram.

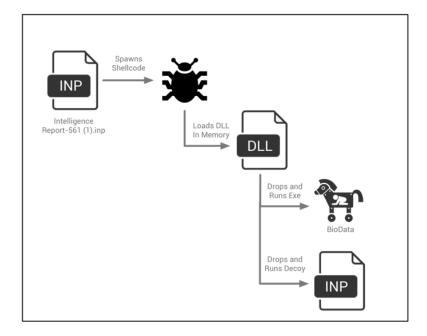


Figure 4 InPage exploit execution flow

The decoy InPage file dropped by this malware looks like the following. The language used within it appears to be a mix of Arabic and Urdu. A rough translation has been provided in red in the image below.

هندوستان به حملے	Attack on india
∠ ÿÿÿ	
عبدالرحمن مکی d	Abdul Rahman Makki d
السلام عليكم ورحمة تقويركاته !	I'm sorry. These are the names of the Prophet Muhammad (peace
ان الحمد لله تحمده و نستعينه و نستغفره و نعو ذيالله من شرور انفسناو من سيآت اعمالنا من يهده الله	and blessings of Allaah be upon him) and the Prophet
فلا مضل له و من يضلل فلا هادى له. و اشهد ان لا الله الله و حدهلا شريك له و اشهد ان محمداً عبده و	(peace and blessings of Allaah be upon him). And Ashid, the son of Allah, the Almighty, the Compassionate.
رسوله. امابعدافقال رسول تلفَّ e:	The Messenger of Allah said:
((جَصَابَقَانِ مِنَ أَنَّنِي أَحَرَرُهُمَا اللَّهُ مِنَ النَّارِ : جَصَابَة قَافَرُو الهِندَ، وَجَصَابَة تَكُونَ فَعَ جيسَى ابنِ مَربَعَ	((Two bands of my nation, God forbid from the fire: gang invade the Hind, and the Tsua Tkun Essis son of Mary peace)) [Sinan women: 3175]
عَلَيْهِ مَاالسَّلَامِ))[سنن النساني : ٣١٤٥]	Dear brother! Friends! The chain of transmission that has
عزيز بهائيدا ساقيدا جداما جوسلسا يتشفن بوكميا فضاغ كسيبل ساس ميں بيت ساري فيحق جنتي معروفيات أكمين أوالحو	been disconnected from the beginning of Hajj has a very precious precious engagement. Allah Almighty says that
لفة في تجريده وبارى بورباب، الله تعالى بيرهما كرت في كديمان شائل الله فردة بدربا سبق بور فيسلسل كرما ه	we will address these verses on the basis of the teaching
ادراس کی سار کی ایم ایم سمندن اور جدا سر کا حاط کرتے ہو سے اس کوئنا تکن گے۔ بہت سار کی با تی بہت جنتی ادراخر در دی جو	of Allah on the whole continent, covering the most important directions and directions of Him. Many things
مام طور پر اس موضوع میں اوگوں کی تحصول کے ساحظہ میں ایں ساحلاطی میں تیں اور برت ساری با تیں آپ بیما تیوں ک	are very precious and important that are not in front of people's eyes in this subject; they are not covered in
درمت شراعان کمین می مجتابون کدایک تجها دامد خلاب محطران شاق الله ب محاجدا کے ذہن شرا موجود وگا آگر	knowledge; they contain many things in your service to the brothers. I understand that a good specialty background will be recent in the minde every forthere if your protice
آپ نےاس کے نوٹس آوجہ سے لیے ہوں ۔	will be present in the minds of your brothers if you notice its notice.

Figure 5 Decoy InPage document dropped by malware

The Biodata payload has the following attributes:

SHA256	5716509e4cdbf8ffa5fbce02b8881320cb852d98e590215455986a5604a453f7
Compile Timestamp	1992-06-19 22:22:17 UTC

Note that the timestamp above is the result of this sample being compiled in Delphi, which uses the same hardcoded compilation timestamp for all samples that are generated.

Throughout the execution of this sample, numerous strings are decoded using a customized 94character substitution table. BioData will go through each character of the obfuscated string, and will replace each character based on the following table:



Figure 6 Substitution table used by BioData

The malware proceeds to generate and create a 'Document' folder within the %USERPROFILE% directory. This folder will contain all of the malware's files throughout its execution. In order to maintain persistence, the malware will generate the following file in the startup folder, which points to the current path of the BioData executable:

Adobe creative suit.Ink

BioData proceeds to generate a randomized 30-character string of uppercase and lowercase letters. This string is written to the following file:

%USERPROFILE%\Document\users.txt

This 30-character string is used by the malware to act as a unique identifier for the victim, and will be used for all network communication with a remote server.

The username and computer name are identified, and are written to a string of the following format:

User name and System Name :- [Username]_[Computer Name]

This data is obfuscated and written to the following file:

In order to obfuscate this data, the malware uses a unique algorithm. Represented in Python, the following script will decode this file:

1 import sys 2 from binascii import * 3 file = sys.argv[1]4 fh = open(file, 'rb') 5 fd = fh.read()6 fh.close() 7 def bit not(n, numbits=8): 8 return (1 << numbits) - 1 - n def decode(data): 9 10 c = 0output = "" 11 12 for d in data: 13 o = bit not((0x6121 >> c) & 0xFF)output $+= chr(ord(d) \land o)$ 14 15 c += 1 if c == 32: 16 c = 017 18 return output 19 print decode(fd)

BioData sends both GET and POST requests to the following URL:

http://errorfeedback[.]com/MarkQuality455/developerbuild.php

POST requests are made with a hardcoded User-Agent, shown below in Figure 7. Additionally, a 'b' GET parameter is included that contains the victim's previously generated unique identifier. The contents of the POST requests are the obfuscated SyLog.log file. The remote C2 server has been observed responding to these requests with 'Success'. These requests simply act as a beacon, including the basic victim information that was previously obtained.

POST /MarkQuality455/developerbuild.php?b=bzGwXILtkMRZaJxzciXAeCYviduBuy HTTP/1.0 Connection: keep-alive Content-Type: multipart/form-data; boundary=-----101917064710099 Content-Length: 245 Host: errorfeedback.com Accept: text/html, */* User-Agent: Mozilla/3.0 (compatible; Indy Library) -101917064710099 Content-Disposition: form-data; name="unit"; filename="C:\Users\ \Document\SyLog.log" Content-Type: application/octet-streamP......P..... -101917064710099--HTTP/1.1 200 OK Date: Thu, 19 Oct 2017 13:47:10 GMT Server: Apache X-Powered-By: PHP/5.5.33 Connection: close Content-Type: text/html Success

Figure 7 HTTP POST request by BioData

GET requests are made in a slightly different fashion. These requests contain an empty User-Agent, and are also found to be missing a number of HTTP headers that are commonly seen.

```
GET /MarkQuality455/developerbuild.php?b=bzGwXILtkMRZaJxzciXAeCYviduBuy HTTP/1.1
Host: errorfeedback.com
Accept: text/html, */*
User-Agent:
HTTP/1.1 200 OK
Date: Thu, 19 Oct 2017 13:47:11 GMT
Server: Apache
X-Powered-By: PHP/5.5.33
Content-Length: 0
Connection: close
Content-Type: text/html
```

Figure 8 HTTP GET request by BioData

Unlike the POST requests, the malware both looks for and makes use of the response given, if any, by the C2 server. The malware parses any response given by first hex-decoding it. It then base64-decodes the resulting string. The final string is used to form a subsequent GET request. If for instance, the malware responded with a decoded string of 'malware.exe', the subsequent GET request would look like the following:

http://errorfeedback[.]com/MarkQuality455/bzGwXILtkMRZaJxzciXAeCYviduBuy/malware.exe

The request above uses the same victim identifier that has been observed in the previous examples provided.

This hypothetical 'malware.exe' request contains the raw contents of the payload that BioData will drop to disk and execute. The contents are placed in the following file path for this hypothetical:

%USERPROFILE%\Document\malware.exe

Finally, after this dropped payload is successfully executed, the malware will send a GET request such as the following:

http://errorfeedback[.]com/MarkQuality455/developerbuild.php? f=62574673643246795a53356c654755&b=bzGwXILtkMRZaJxzciXAeCYviduBuy

In the above example, the 'b' parameter is the victim identifier, and the 'f' parameter is the string of 'malware.exe' after it has been base64-encoded and hex-encoded. This request alerts the attack that the hypothetical payload of 'malware.exe' has been run.

Tehreek-E-Kashmir Mujahaid List.inp

We identified this malicious InPage document as having the following attributes:

SHA256 3e410397955d5a127182d69e019dbc8bbffeee864cd9c96e577c9c13f05a232f

Original Tehreek-E-Kashmir Mujahaid List.inp Filename

Unfortunately, no decoy document was included with this exploit file. However, the filename provides clues as to the context that may have been present when this file was delivered to the intended recipient. The phrase 'Tehreek-E-Kashmir' is most likely related to the conflict in the Kashmir region of India. Additionally, the term 'Mujahaid' may be a misspelling of the word 'Mujahid', a term used to describe an individual engaged in Jihad.

This particular InPage shellcode looks to be near identical to the two others previously discussed, however, it appears as though the attackers simply partially overwrote the original shellcode that was present to substitute their own. This results in the shellcode acting as a downloader, instead of loading an embedded payload. We can see the modifications visually in the following image:

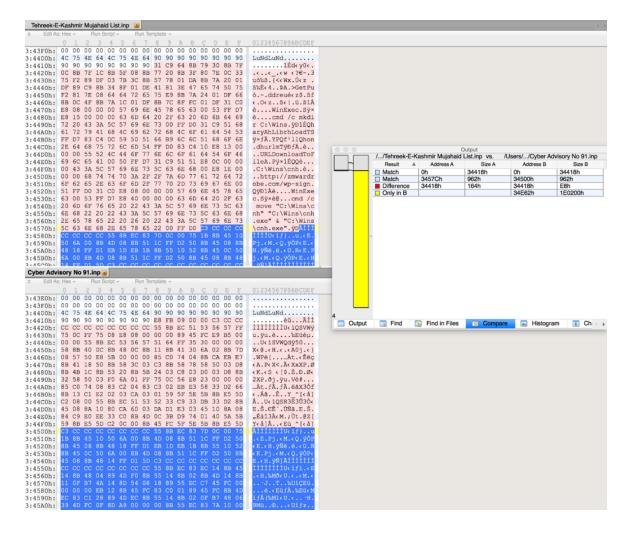


Figure 9 Differences between InPage exploit documents

In the image above, the 'Cyber Advisory No 91.inp' exploit file has the large additional size, as it included the payload. The 'Tehreek-E-Kashmir Mujahaid List.inp' exploit file instead has removed this. However, original artifacts from the original shellcode are still present, including the function that loads Microsoft Windows API calls using the unique hashing algorithm. The shellcode begins by iterating through the Process Environment Block (PEB), searching for a loaded module that has a '3' in the 7th position. In other words, the shellcode uses a simple trick to search for kernel32.dll. It proceeds to iterate through kernel32's functions, looking for the GetProcAddress function. In order to find this function it will compare the first four letters against 'GetP', and the third set of four letters against 'ddre'.

The shellcode then gets the address of the WinExec function, which in turn is used to execute the following command:

cmd /c mkdir C:\Wins

It then performs the following:

- 1. Gets the address of the LoadLibraryA function
- 2. Loads the urlmon.dll library

3. Gets the address of the URLDownloadToFileA function

The shellcode then proceeds to make a request to the following URL and download the response to 'C:\Wins\cnh'.

http://zmwardrobe[.]com/wp-sign

Finally, the shellcode will execute this downloaded file via a call to WinExec. The response from this webserver returned a payload, that we have named MY24, with the following attributes:

SHA256	71b7de2e3a60803df1c3fdc46af4fd8cfb7c803a53c9a85f7311348f6ff88cbe
Compile Timestamp	2017-05-18 05:26:54 UTC

It should also be noted that a malicious Microsoft Word document with the following properties was observed downloading and executing the same payload.

SHA256 3f1d3d02e7707b2bc686b5add875e1258c65a0facd5cf8910ba0f321e				
Original Las Vegas ISIS Claim Proof.doc Filename				
First Seen	2017-10-05 05:53:27			

MY24 Analysis

This backdoor begins by decoding a series of embedded strings by adding 33 to each character. The following example within the Python interpreter demonstrates this:



Figure 10 Example string decoding within Python interpreter

The malware proceeds to execute a function that is responsible for generating the following path:

%APPDATA%\Startup\wintasks.exe

However, this path is never used, leading us to believe that the malware author had the intention of copying the payload to this destination and likely setting persistence, but seemingly forgot to.

MY24 proceeds to spawn two timers where the functions are responsible for resolving the C2 domain of userveblog.ddns[.]net, as well as connecting to this domain.

Two new threads are then created—one for handling any data that is received from the connection to the C2 and one that is responsible for sending out data.

Finally, a function is called that is responsible for collecting information about the victim machine. The following information is collected:

- Version of Microsoft Windows
- Username
- Computer name

The MY24 instance expects to receive a command initially from the remote server of userveblog.ddns[.]net on port 9832. All communication is performed using raw sockets via a custom communication protocol. The packets received by the malware have the following format:

Byte Offset	0	1	2	3	4	5	6	7	8	9	1 0	1 1	1 2	1 3	1 4	1 5
Packet	Rar	ndor	n Id	enti	fier	Si	ze					Data	a			

Figure 11 Received packet format for MY24 malware

All data received and sent by MY24 is encrypted using a 13-byte XOR key of "t6%9k\$2Ri9ctv". The data portion of the received command will include one of the following commands:

Description
Return victim information
Get drive information
_ist files
Jnknown
Create file handle to append data
Nrite appended data to previously created file handle
Create file handle for reading data

2009	Read data from previously created file handle
2012	Spawn a shell of cmd.exe
2013	Interact with previously spawned shell
2015	Unknown
2016	Kill previously spawned shell
2019	List current process network communication on the victim machine
2021	Unknown
2022	Kill process
2023	Enumerate processes
2025	Unknown

Responses sometimes vary in size, but are primarily sent with a size of 9084 bytes. The author of this tool did not allocate proper buffer size when sending out the data, resulting in part of the stack being included in the response by the MY24 malware. Examples of commands being sent and received may be seen below. A custom server was written to interact with the MY24 malware, which is seen in the following image.



Figure 12 Interacting with MY24 backdoor

Conclusion

While documents designed to exploit the InPage software are rare, they are not new - however in recent weeks Unit42 has observed numerous InPage exploits leveraging similar shellcode, suggesting continued use of the exploit previously discussed by Kaspersky.

The decoy documents dropped suggest that the targets are likely to be politically or militarily

motivated, with subjects such as Intelligence reports and political situations being used as lure documents. The variety of malware payloads dropped suggests the attackers behind these attacks have a reasonable development resource behind them and Unit42 continues to observe new versions of these malware families being created.

Palo Alto Networks customers are protected against these threats in a number of ways:

- All domains observed in these malware families have been flagged as malicious.
- All payloads are appropriately categorized as malicious within the WildFire platform and blocked by Traps.
- The payloads witnessed have been tagged in AutoFocus as <u>Confucius_B</u>, <u>MY24</u>, and <u>BioData</u> for continued tracking and observation.

Appendix YARA Rules

- 1 rule InPageShellcodeHashing
- 2 {
- 3 strings:
- 4 \$hashingFunction = {55 8B EC 51 53 52 33 C9 33 DB 33 D2 8B 45 08 8A 10 80 CA 60 03
- 5 DA D1 E3 03 45 10 8A 08 84 C9 E0 EE 33 C0 8B 4D 0C 3B D9 74 01 40 5A 5B 59 8B E5
- 6 5D C2 0C 00}7 condition: \$hashingFunction
 - }

Get updates from Palo Alto Networks!

Sign up to receive the latest news, cyber threat intelligence and research from us

By submitting this form, you agree to our <u>Terms of Use</u> and acknowledge our <u>Privacy</u> <u>Statement</u>.