objective-see.com/blog/blog_0x3B.html

Middle East Cyber-Espionage

analyzing WindShift's implant: OSX.WindTail (part 1)

December 20, 2018

📝 🙀 Want to play along?

I've shared various OSX.WindTail samples (password: infect3d) ...don't infect yourself!

In this blog post, we'll analyze the WindShift APT group's 1st-stage macOS implant: OSX.WindTail (likely variant A)

Specifically we'll detail the malware's:

- initial infection vector
- method of persistence
- capabilities
- · detection and removal

Background

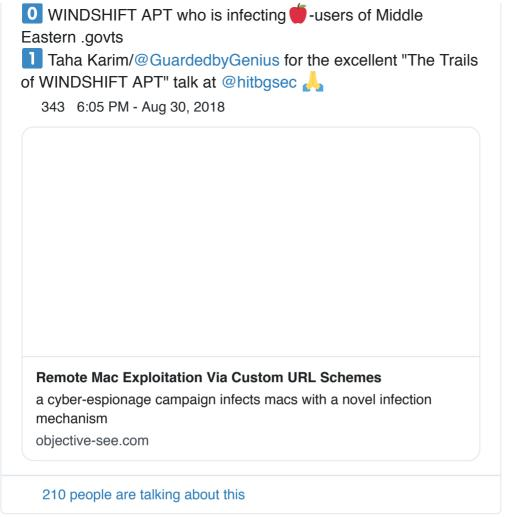
A few months ago, Taha Karim (head of malware research labs, at Dark Matter) presented some intriguing research at <u>Hack in the Box Singapore</u>.

"[the APT] targeted specific individuals working in government departments and critical infrastructure across the Middle East"

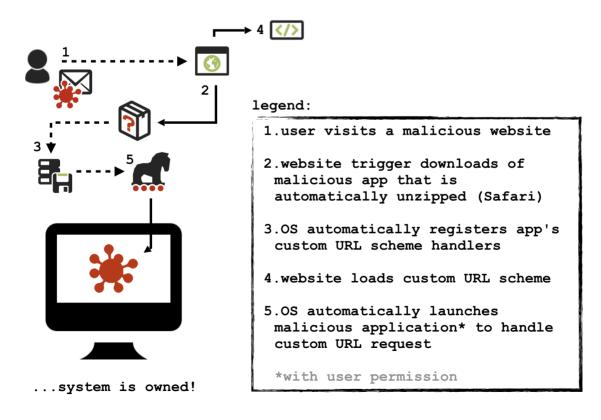
To me, besides WindShift's targets, the most intriguing aspect of this APT group was (is?) their use of macOS vulnerabilities and custom macOS implants (backdoors). In his talk, Karim provided a good overview of the technique utilized by WindShift to infect macOS computers, and the malware they then installed (OSX.WindTail.A , OSX.WindTail.B , and OSX.WindTape). However, my rather insatiable technical cravings weren't fully satisfied, so I decided to dig deeper!

From the details Karim's talk, I was able to replicate WindShift's macOS exploitation capabilities:

patrick wardle
 @patrickwardle
 If you want to remotely infect Macs, read this ()objective-see.com/blog/blog_0x38...
 credit:



My blog post, <u>"Remote Mac Exploitation Via Custom URL Schemes"</u>, describes the technical details of how WindShift (ab)used custom URL schemes to infect macOS systems. The image below provides a illustrative overview.



...however, as the malware samples discussed in Karim's talk were never publicly shared, a full-technical analysis was never available...until now!

Analyzing OSX.WindTail

Earlier today, <u>Phil Stokes</u>, uncovered an interesting application on VirusTotal. He noted that in Karim's talk, one of the slides contained a file name: <u>Meeting_Agenda.zip</u> ... which was identified as by Karim as malware:



>>>RKMATTER

GUARDED BY GENIUS

On VirusTotal, if we search for files with this name, we find what appears to be a match!

name:Meeting_Agenda.zip ×		
	FILES 3	
	0/272a2b8be6e85111df4882e9dcaae533523980d30/29de8114a1968c7abe49 c\$\users\mmcin383794\downloads\Sample-Monthly-Meeting-Agenda.zip	<mark>0</mark> / 61
	01bcff4490a476383046d2d88204a2b88b7d637b978a6d94fe04ee04611f2c9b Board-Meeting-Agenda.zip 2p 🔊	<mark>0</mark> / 61
	ad282e5ba2bc06a128eb20da753350278a2e47ab545fdab808e94a2ff7b4061e Meeting Agenda.zip zip contains-macho mac-app 🗞 🗣 🐡	<mark>2</mark> / 58

The <u>sample</u> (SHA-1: 4613f5b1e172cb08d6a2e7f2186e2fdd875b24e5) is currently only detected by two anti-virus engines:

2	2 engines detected this file					$C \approx$	
Community Score	ad282e5ba Meeting_Age contains-m		a753350278a2e4	7ab545fdab808e!	94a2ff7b4061e	246.37 KB Size	2018-11-23 09:56:15 UTC 26 days ago
DETECTION	DETAILS	RELATIONS	BEHAVIOR	CONTENT	SUBMISSIONS	COMMUNI	ΓY
2018-11-23T09:56:	15 👻						
Kaspersky		HEUR:Trojan.(OSX.Agent.c		ZoneAlarm		HEUR:Trojan.OSX.Agent.c
Ad-Aware	•	Undetected			AegisLab	S	Undetected
AhnLab-V3	•	Undetected			Alibaba	S	Undetected
ALYac		Undetected			Antiy-AVL	0	Undetected
Arcabit	•	Undetected			Avast	0	Undetected

Using the similar-to: search modifier, I uncovered three other samples, that are not flagged as malicious by any anti-virus engine!

FILES 4		
dde5d98f6ee472f3779ece1cc44e18243c0eb4d12f8abc4b56f559da50d896db NPC_Agenda_230617.zip zip contains-macho mac-app signed •	0 / 58	246.34 KB
ebba0fd56ad6f861e7103b9dcbbb21353a9d48fa40d23eb83efd78523b5b40d3 Scandal_Report_2017.zip Zip contains-macho mac-app 🔊 🛇	0 / 59	246.53 KB
ad282e5ba2bc06a128eb20da753350278a2e47ab545fdab808e94a2ff7b4061e Meeting_Agenda.zip Zip contains-macho mac-app 🔊 🛇	<mark>2</mark> / 58	246.37 KB
d3baa6af5bbb9318126dc62a7dcab19d1dd5592c30ea552c21361d0cc0ebe2f5 Final_Presentation.zip zip contains-macho mac-app signed 🔊 🗣	0 / 58	184.88 KB

- NPC_Agenda_230617.zip1
 SHA-1: df2a83dc0ae09c970e7318b93d95041395976da7
- Scandal_Report_2017.zip
 SHA-1: 6d1614617732f106d5ab01125cb8e57119f29d91
- Final_Presentation.zip
 SHA-1: da342c4ca1b2ab31483c6f2d43cdcc195dfe481b

If we download and extract these applications, the uses Microsoft Office icons, likely to avoid raising suspicion:

Objective-See's Blog



In his talk, Karim notes, "[the WindShift] attackers gave a backdoor a realistic look by mimicking an Excel sheet icon".

...the fact that our samples all similarly utilize Microsoft Office icons, is the first (of many) characteristics that lead us to confidently tie these samples to the WindShift APT group.

Via the <u>WhatsYourSign</u> utility, we can confirm that indeed they are applications (not documents):



Objective-See's Blog

Moreover the utility indicates that the application (i.e. Final_Presentation.app) is neither fully signed and that its signing certificate has been revoked. We can confirm this with the codesign and spctl utilities:

```
$ codesign -dvvv Final_Presentation.app
Executable=Final_Presentation.app/Contents/MacOS/usrnode
Identifier=com.alis.tre
Format=app bundle with Mach-0 thin (x86_64)
...
Authority=(unavailable)
Info.plist=not bound
TeamIdentifier=95RKE2AA8F
Sealed Resources version=2 rules=12 files=4
Internal requirements count=1 size=204
$ spctl --assess Final_Presentation.app
Final_Presentation.app: CSSMERR_TP_CERT_REVOKED
```

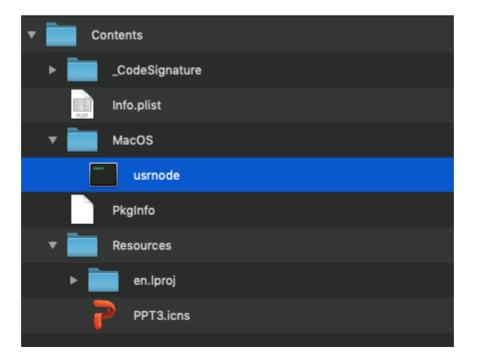
The fact that the signing certificate(s) of all the samples are revoked (CSSMERR_TP_CERT_REVOKED) means that Apple knows about about this certificate...and thus surely this malware as well. ...yet the majority of the samples (3, of 4) are detected by *zero* anti-virus engines on VirusTotal.

Does this mean Apple isn't sharing valuable malware/threat-intel with AV-community, preventing the creation of widespread AV signatures that can protect end-users?! 9

Narrator: yes*

^{*}of course sometimes they may not have permission (if the information was sourced from elsewhere).

Before diving into reversing/debugging these samples, let's take quick peak at their application bundles:



First, note the main executable is named <u>usrnode</u>. This is also specified in the application's <u>Info.plist</u> file (<u>CFBundleExecutable</u> is set to <u>usrnode</u>):

```
$ cat /Users/patrick/Downloads/WindShift/Final Presentation.app/Contents/Info.plist
<?xml version="1.0" encoding="UTF-8"?>
<plist version="1.0">
<dict>
  . . .
  <key>CFBundleExecutable</key>
  <string>usrnode</string>
  . . .
  <key>CFBundleIdentifier</key>
  <string>com.alis.tre</string>
  . . .
  <key>CFBundleURLTypes</key>
  <array>
    <dict>
      <key>CFBundleURLName</key>
      <string>Local File</string>
      <key>CFBundleURLSchemes</key>
      <array>
        <string>openurl2622007</string>
      </array>
    </dict>
  </array>
  . . .
  <key>LSMinimumSystemVersion</key>
  <string>10.7</string>
  . . .
  <key>NSUIElement</key>
  <string>1</string>
```

```
</dict>
</plist>
```

Other interesting keys include LSMinimumSystemVersion which indicates the (malicious) application is compatible with OSX 10.7 (Lion), and NSUIElement key which tells the OS to execute the application without a dock icon nor menu (i.e. hidden).

However the most interesting key is the CFBundleURLSchemes (within the CFBundleURLTypes). This key holds an array of custom URL schemes that the application implements (here: openurl2622007). In the aforementioned blog post "Remote Mac Exploitation Via Custom URL Schemes", we described how WindShift (ab)used custom URL schemes to infect macOS systems...in exactly this manner! Yet another data point tying our samples to WindShift.

The OSX.WindTail.A sample described by Karim used a similarly named custom URL scheme: openurl2622015

Ok, let's dive in to look at some disassembly!

Loading the main binary <u>usrnode</u> into a disassembler (I used <u>Hopper</u>), we start at the main() function:

```
3/5/2019
```

```
Objective-See's Blog
int main(int arg0, int arg1, int arg2, int arg3, int arg4, int arg5) {
    r12 = [NSURL fileURLWithPath:[[NSBundle mainBundle] bundlePath]];
    rbx = LSSharedFileListCreate(0x0, _kLSSharedFileListSessionLoginItems, 0x0);
    LSSharedFileListInsertItemURL(rbx, _kLSSharedFileListItemLast, 0x0, 0x0, r12,
    0x0, 0x0);
    ...
    rax = NSApplicationMain(r15, r14);
    return rax;
}
```

The LSSharedFileListInsertItemURL API is <u>documented</u> by Apple. Just kidding: "No overview available":

Function

LSSharedFileListInsertItemURL

No overview available.

Declaration

LSSharedFileListItemRef LSSharedFileListInsertItemURL(LSSharedFileListRef inList,

So what does the LSSharedFileListInsertItemURL API do? It adds a login item, which is mechanism to gain persistence and ensure that the (malicious) application will be automatically (re)started everytime the user logs in. This is visible via System Preferences application:

	Users & Groups	Q use	er 👘	8
Current User	Passwo These items will open autom			
Admin Other Users	Item	Kind	Hide	
Guest User	Final_Presentation	Application		
Off	🇊 iTunesHelper	Application		

...not the stealthiest persistence mechanism, but meh, gets the job done!

The main() function invokes the NSApplicationMain method, which in turn invokes the applicationDidFinishLaunching method:

```
-(void)applicationDidFinishLaunching:(void *)arg2 {
    r15 = self;
    r14 = [[NSDate alloc] init];
    rbx = [[NSDateFormatter alloc] init];
    [rbx setDateFormat:@"dd-MM-YYYYHH:mm:ss"];
    r14 = [[[[rbx stringFromDate:r14] componentsSeparatedByCharactersInSet:
      [NSCharacterSet characterSetWithCharactersInString:cfstring___]]
      componentsJoinedByString:@""] stringByReplacingOccurrencesOfString:@" "
withString:@""];
    rcx = [[NSBundle mainBundle] resourcePath];
    rbx = [NSString stringWithFormat:@"%@/date.txt", rcx];
    rax = [NSFileManager defaultManager];
    rdx = rbx:
    if ([rax fileExistsAtPath:rdx] == 0x0) {
            rax = arc4random();
            rax = [NSString stringWithFormat:@"%@%@", r14,
                  [[NSNumber numberWithInt:rax - (rax * 0x51eb851f >> 0x25) * 0x64,
                  (rax * 0x51eb851f >> 0x25) * 0x64] stringValue]];
            rcx = 0x1:
            r8 = 0x4;
            rdx = rbx;
            rax = [rax writeToFile:rdx atomically:rcx encoding:r8 error:&var_28];
            if (rax == 0x0) {
                    r8 = 0x4:
                    rax = [NSUserDefaults standardUserDefaults];
                    rcx = @"GenrateDeviceName";
                    rdx = 0x1;
                    [rax setBool:rdx forKey:rcx, r8];
                    [[NSUserDefaults standardUserDefaults] synchronize];
            }
    }
    [r15 read];
    [r15 tuffel];
    [NSThread detachNewThreadSelector:@selector(mydel) toTarget:r15
withObject:0x0];
    return;
```

```
}
```

Pulling apart the above code, we can see: 1. The (malicious) application generates the current date/time, and formats it. 2. Builds a path to date.txt in it's application bundle (Contents/Resources/date.txt) 3. If this file doesn't exist, write out the (formatted) date and a random number 4. If this fails, set the GenrateDeviceName (sic) user default key to true 5. Read in the data from the date.txt file 6. invoke the tuffel method 7. Spawn a thread to execute the mydel method Clearly steps 1-5 are executed to generate, then load, a unique identifier for the implant.

Let's observe this happening (via the fs_usage utility):

```
# fs_usage -w -filesystem | grep date.txt
00:38:09.784384 lstat64
/Users/user/Desktop/Final_Presentation.app/Contents/Resources/date.txt usrnode.8894
00:38:09.785711 open F=3 (R____)
/Users/user/Desktop/Final_Presentation.app/Contents/Resources/date.txt usrnode.8894
...
```

```
# cat ~/Desktop/Final_Presentation.app/Contents/Resources/date.txt
2012201800380925
```

The tuffel method is rather involved (and we'll expand upon in an update to this blog post). However, some of it's main actions include:

- 1. Moving the (malicious) application into the /Users/user/Library/ directory
- 2. Executing this persisted copy, via the open command
- 3. Decrypting embedded strings that relate to file extensions of (likely) interest

We can observe step #2 (execution of the persisted copy) via my open-source process monitor library, <u>ProcInfo</u>:

```
procInfo[915:9229] process start:
pid: 917
path: /usr/bin/open
user: 501
args: (
    open,
    "-a",
    "/Users/user/Library/Final_Presentation.app"
)
```

Step #3, (string decryption) is interesting as it both reveals the capabilities of the malware as well as (again) helps identify the (malicious) application as OSX.WindTail. The yoop method appears to be the string decryption routine:

```
-(void *)yoop:(void *)arg2 {
    rax = [[[NSString alloc] initWithData:[[yu decode:arg2]
AESDecryptWithPassphrase:cfstring_] encoding:0x1] stringByTrimmingCharactersInSet:
[NSCharacterSet whitespaceCharacterSet]];
    return rax;
}
```

Specifically it invokes a decode and AESDecryptWithPassphrase helper methods. Looking closer at the call to the AESDecryptWithPassphrase method, we can see it's invoked with a variable named cfstring_ (at address 0x100013480). This is the (hard-coded) AES decryption key:

```
cfstring___100013480:
0x000000010001c1a8, 0x00000000000000000,
0x00000000000c2a, 0x00000000000010 ; u"æ$&{ŁńŚŽ~Ę?|!~<@",
```

Interestingly this is the exact same key as Karin showed in his slides, for OSX.WindTail.A:

Final Remarks on the encryption keys used in WINDTAIL.A/B and WINDTAPE

The encryption keys are hardcoded in the sample in the UTF-16LE format:

42	//WINDTAIL.A AES key
43	NSString* key_a = @"a\$&łŁńŚŹ~Ę? !~<Œ";
44	
45	//WINDTAIL.B AES key
46	<pre>NSString* key_b = @"cBd¥dåµmåd®+";</pre>
47	
48	//WINDTAPE DES key
49	NSString* key_c = @"Ä#(&KłŽ";
50	

To see what the (malicious) application is decrypting, we can simply set a breakpoint within the yoop method, and then dump the (now) decrypted strings:

```
(lldb) b 0x000000010000229b
Breakpoint 8: where = usrnode`___lldb_unnamed_symbol6$$usrnode + 92, address =
0x000000010000229b
(lldb) po $rax
http://flux2key.com/liaR0elc0eVvfjN/fsfSQNrIyxeRvXH.php?very=%@&xnvk=%@
```

It's rather easy to break 'AES' when you have the key 🥩

Other strings that are decrypted (as noted) relate to file extensions of (likely) interest such as doc , pdf , db , etc. Makes sense that a cyber-espionage implant would be interested in such things, ya?

Moving on the myDel method appears to attempt to connect to the malware's C&C servers. Of course these are encrypted, but again, by dynamically debugging the malware, we can can simply wait until it invokes the AES decryption routine, then dump the (now) plaintext strings:

```
(lldb) x/s 0x000000100350a40
0x100350a40: "string2me.com/qgHUDRZiYhOqQiN/kESklNvxsNZQcPl.php
...
(lldb) x/s 0x0000000100352fe0
0x100352fe0: "http://flux2key.com/liaR0elc0eVvfjN/fsfSQNrIyxeRvXH.php?
very=%@&xnvk=%@
```

The C&C domains (string2me.com and flux2key.com) are both WindShift domains, as noted by Karim in an interview with itWire

"the domains string2me.com and flux2key.com identified as associated with these attacks"

These domains are currently offline:

```
$ ping flux2key.com
ping: cannot resolve flux2key.com: Unknown host
```

\$ nslookup flux2key.com
Server: 8.8.8.8
Address: 8.8.8.8#53

** server can't find flux2key.com: SERVFAIL

...thus the malware appears to remain rather inactive. That is to say, (in a debugger), it doesn't do much - as it's likely awaiting commands from the (offline) C&C servers.

However, a brief (static) triage of other methods found within the (malicious) application indicate it likely supports 'standard' backdoor capabilities such as file exfiltration and the (remote) execution of arbitrary commands. I'll keep digging and update this post with any new findings!

Conclusion

WindShift is an intriguing APT, selectively targeting individuals in the Middle East. Its macOS capabilities are rather unique and make for a rather interesting case study!

Today, for the first time, we publicly shared samples of a malicious application that I'm highly confident is OSX.WindTail.A (or is some variant thereof). This claim is based upon naming-schemes, unique infection mechanism, shared AES-decryption key, and

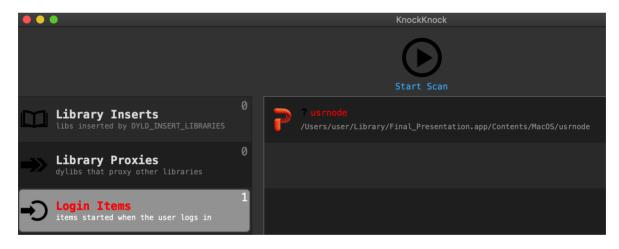
some off-the-record insight.

In this blog post, we analyzed the OSX.WindTail to reveal its:

- · initial infection vector
- method of persistence
- · capabilities
- · command & control servers

All that's left is to talk about detection an removal.

exec	n b	ackgroundtaskmanagementagent talled a login item	virus total ancestry
	<pre>backgroundta process id: process path:</pre>	askmanagementagent (Apple Code Signing Cert Auth) 271 /System/Library/CoreServices/backgroundtaskmanagementag	gent
	startup file:	nown (status/error: -2147409652)) /Users/user/Library/Application Support/…ndtaskmanageme y: /Users/user/Desktop/Final_Presentation.app	entagent/backgrounditems.btm
	time: 00:29:0	2 remember	Block Allow



...since current anti-virus engines (at least those found on VirusTotal) currently do not detect these threats, it's probably best to stick to tools (such as BlockBlock and KnockKnock) that can heuristically detect malware.

Though a tool such as <u>KnockKnock</u> is the suggested way to detect an infection, you can also manually check if you're infected. Check for a suspicious Login Item via the <u>System</u> <u>Preferences</u> application, and/or for the presence of suspicious application in your ~/Library/ folder (likely with a Microsoft Office icon, and perhaps an invalid code signature). Deleting any such applications and Login Item will remove the malware.

However if you were infected (which is very unlikely, unless you're a government official in a specific Middle Eastern country), it's best to fully wipe your system and re-install macOS!

Love these blog posts & tools? You can support them via my Patreon page!

https://objective-see.com/blog/blog_0x3B.html