## Virlock: First Self-Reproducing Ransomware is also a Shape Shifter

welivesecurity.com/2014/12/22/win32virlock-first-self-reproducing-ransomware-also-shape-shifter/

December 22, 2014



Win32/VirLock is ransomware that locks victims' screens but also acts as parasitic virus, infecting existing files on their computers. The virus is also polymorphic, which makes it an interesting piece of malware to analyze. This is the first time such combination of malware features has been observed.

22 Dec 2014 - 01:55PM

Win32/VirLock is ransomware that locks victims' screens but also acts as parasitic virus, infecting existing files on their computers. The virus is also polymorphic, which makes it an interesting piece of malware to analyze. This is the first time such combination of malware features has been observed.

Win32/VirLock is ransomware that locks victims' screens but also acts as parasitic virus, infecting existing files on their computers. The virus is also **polymorphic**, which makes it an interesting piece of malware to analyze. This is the **first time such combination of malware features has been observed**.

**NOTE:** Victims can restore their VirLock-infected files using our standalone cleaner, available for <u>download</u>.

Following the release of ESET's detailed <u>white-paper covering our research into the</u> <u>TorrentLocker ransomware</u>, we can now shed some light on a curious new member of the malware family extorting payments from infected users.

In most cases, <u>ransomware is either of the 'LockScreen' type or the 'Filecoder' type</u>. When a typical Filecoder encrypts files on the victim's hard drive it usually doesn't lock the screen, or otherwise prevent the victim to use their computer. The ransom notification can be displayed in several ways, such as displaying on the desktop wallpaper, by opening a text file, or – most commonly – inside a regular window (this was also the method used by <u>Cryptolocker</u>).

In some cases, ransomware takes a hybrid approach by both encrypting files and locking the screen by displaying a full screen message and blocking simple methods of closing it. An example of this behavior is <u>Android/Simplocker – the first filecoder for Android</u>.

In October we discovered a new, previously unseen approach – Win32/VirLock is ransomware that locks the screen and then not only encrypts existing files, but also infects them by prepending its body to executable files – thus acting as a parasitic virus. Sophos has also written about this interesting piece of malware on <u>their blog</u>.

We have observed a number of variants of the virus last month. This shows that the malware author has been keeping himself busy working on their creation. In fact, the virus looks somewhat like a malicious experiment and due to its polymorphic nature reminds us of viruses from the DOS era, such as the <u>Whale</u> virus. The way VirLock is implemented demonstrates a high level of programming skills, yet some of its functionality seems to be lacking logic, which is somewhat puzzling.

In this blog post we give a general overview of the virus behavior and explain what makes it polymorphic.

## Win32/VirLock overview

A file infected with VirLock will be embedded into a Win32 PE file and the .exe extension appended to its name, unless it was already an executable file. When it is executed, it decrypts the original file from within its body, drops it to the current directory and opens it. The decryption methods are described later in the article. This behavior clearly sets it apart from typical filecoders.

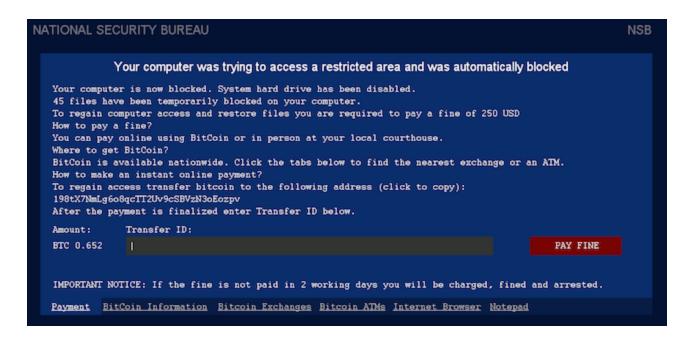
VirLock then installs itself by dropping two randomly named instances of itself (not *copies* – the virus is polymorphic, so every instance is unique) into the %userprofile% and %allusersprofile% directories and adds entries in the Run registry keys under HKCU and

HKLM so that they are launched when Windows boots up. These instances, which only contain the virus body without a host file to decrypt, are then launched. More recent variants of VirLock also drop a third instance that is registered as a service. This approach serves as a simple self-defense mechanism for the malware – processes and files get restored when they're terminated or deleted.

The dropped instances are responsible for executing the actual malicious payloads.

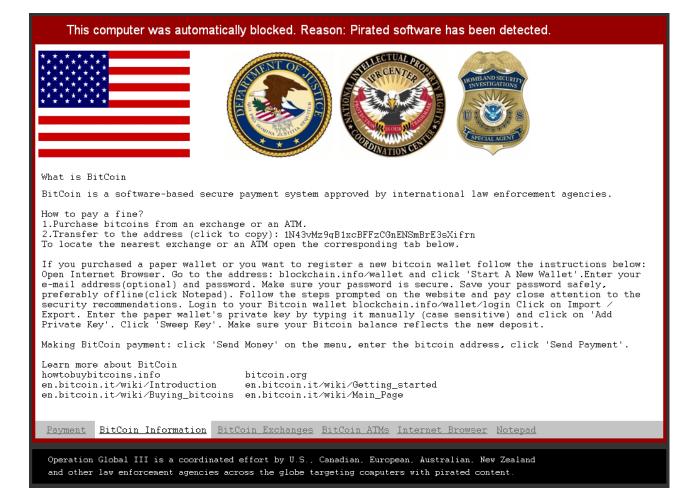
One thread takes care of the infection of files. Win32/VirLock looks for host files by crawling through local and removable drives, and even network shares, to maximize its spreading potential. The file extensions intended to be infected differ between VirLock versions. An extension list from a recent sample contains the following: \*.exe, \*.doc, \*.xls, \*.zip, \*.rar, \*.pdf, \*.ppt, \*.mdb, \*.mp3, \*.mpg, \*.png, \*.gif, \*.bmp, \*.p12, \*.cer, \*.psd, \*.crt, \*.pem, \*.pfx, \*.p12, \*.p7b, \*.wma, \*.jpg, \*.jpeg.

Another thread contains the lockscreen functionality – with typical protective measures like shutting down explorer.exe, the Task Manager, and so on – and displays the following ransom screen.



The ransom message is self-explanatory, so we will only cover the unique aspects. The screenshot above is from an earlier version, whereas the ones below are from a more recent one. The ransom is expected in Bitcoin and the malware author also gives clear instructions to victims who may not be familiar with the cryptocurrency. The lockscreen even allows victims to use an Internet browser and Notepad.

This computer was automatically blocked. Reason: Pirated software has been detected.
Willful copyright infringement is a federal crime that carries penalties of up to five years in federal prison, a \$250,000 fine, forfeiture and restitution (17 U.S.C s.506, 18 U.S.C s.2319)
As a first-time offender you are required by law to pay a fine of 250 USD Hard drive contents, network files have been encrypted and disabled. <u>View encrypted files</u> Hard drive contents will be permanently removed from this computer if the fine is not paid. There are two ways to pay a fine: 1.You can pay your fine online through BitCoin. BitCoin is available nationwide. Click the tabs below to find the nearest vendor. Your computer will be unlocked after you make your payment. 2.You can come to your local courthouse and pay your fine at the Cashiers window. Your computer will be unlocked within 4-5 working days. To regain access transfer bitcoins to the following address (click to copy): IN43vMz9qBlxcBFFzCGnENSmBrE3eXifrn After the payment is finalized enter Transfer ID below. Amount: Transfer ID: BTC 0.652
If the fine is not paid within three days, a warrant will be issued for your arrest, which will be forwarded to your local authorities. You will be charged, fined, convicted for up to 5 years.
Payment BitCoin Information BitCoin Exchanges BitCoin ATMs Internet Browser Notepad
Operation Global III is a coordinated effort by U.S., Canadian, European, Australian, New Zealand and other law enforcement agencies across the globe targeting computers with pirated content.





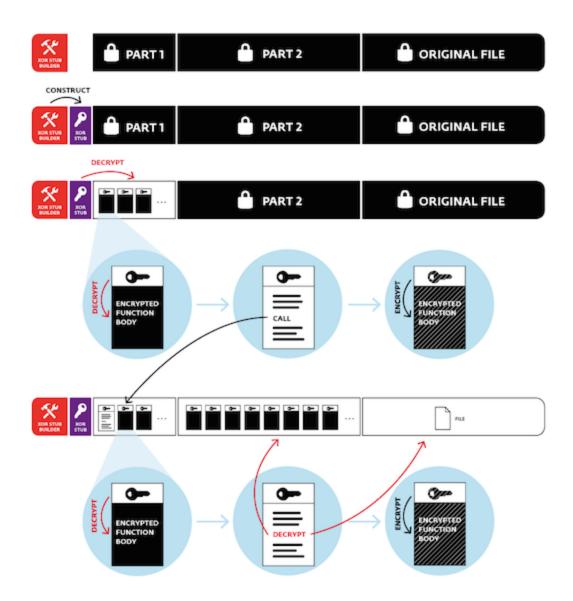
The screen locker is able to do some basic localization based on whether a connection attempt to google.com was redirected to either google.com.au, google.ca, google.co.uk, or google.co.nz and return value of the <u>GetUserGeoID</u> function. For those selected countries a different flag, Bitcoin exchanges and displayed currency will be shown. Even the ransom amount appears to be variable: **either 150 USD or 250 USD / GBP / EUR / NZD / CAD / AUD**.



## VirLock polymorphism

From a technical point of view, probably the most interesting part about this malware is that the virus is polymorphic, meaning its body will be different for each infected host and also each time it's executed. But before we explain how the code changes, we must take a look at the multiple layers of encryption it uses.

A simplified execution flow of earlier variants of Win32/VirLock is shown in the following infographic:



When a Win32/VirLock binary is loaded into memory, the only unencrypted code is something we'll call a *XOR stub builder*; all other code, data and the original file (if present – the same scheme applies to "stand-alone" VirLock instances) are encrypted.

The following description of the XOR stub builder applies to older variants of Win32/VirLock. Newer variants employ a slightly more complex mechanism. The builder contains eight similar blocks like the one in the example code snippet below.

00417964 0041796A 00417970 00417976 0041797C	. 81EB 0A730400 . 81C6 A9590800 . 81C3 B5783C00 . 81C6 11FBE512 . 8933	SUB ESI, 02360 SUB EBX, 4730A ADD ESI, 859A9 ADD EBX, 3C78B5 ADD ESI, 12E5FB11 MOV DWORD PTR DS: [EBX].ESI
0041797E 00417983 00417988 0041798E 00417994 0041799A 004179A0 004179A0 004179A0 004179AC 004179B2 004179B8 004179B8 004179C6 004179C6 004179D0 004179D0 004179D0	. B9 DF720500 . 81C7 B88C0A00 . 81E9 E2FE0E00 . 81C7 006C0B00 . 81E9 A28C0000 . 81E9 A28C0000 . 81E9 CC650600 . 81E9 CC650600 . 81E9 CC650600 . 81E9 D5BB0B00 . 81E9 D5BB0B00 . 81C7 CB352200 . 81E9 4F921A72 . 890F . BF 0B6D0100 . BE 43170800 . 81EF CC9C0E00 . 81C6 49360600	MOV EDI, 87833 MOV ECX, 572DF ADD EDI, 0A8CB8 SUB ECX, 0EFEE2 ADD EDI, 0B6C00 SUB ECX, 8CA2 ADD EDI, 0AD8B3 SUB ECX, 665CC SUB EDI, 0B6F65 SUB ECX, 0BBBD5 ADD EDI, 2235CB SUB ECX, 721A924F MOV EDI, 16D08 MOV EDI, 16D08 MOV ESI, 81743 SUB EDI, 0E9CCC ADD ESI, 63649 SUB EDI, 86D4C ADD ESI, 16618

Each block consists of a specific calculated DWORD being written to a specific memory offset. The registers, operations (additions and subtractions) and constants are generated at random but produce the same desired output. Each of these blocks generates 4-bytes of the *XOR stub* that is exactly 32-bytes of assembly code. This stub is the next stage in Win32/VirLock's execution.

The XOR stub, as its name implies, will decrypt a smaller part (Part 1) of the actual VirLock code that consists of several functions. In the example below, the XOR key used is 0x6B130E06 and the size of Part 1's is 0x45C.

00401000		MOV EAX,6B130E06
00401005		XOR ECX, ECX
00401007		LEA ESI, DWORD PTR DS: [401020]
0040100D		XOR DWORD PTR DS:[ESI], EAX
0040100F		ADD ESI,4
00401012		ADD ECX,4
00401015		CMP ECX,45C
0040101B		JL SHORT esoAMwIs.0040100D
0040101D		NOP
0040101E		NOP
0040101F		NOP

The rest of the code (Part 2), as well as the contained original file, remain encrypted at this point.

An interesting feature of Win32/VirLock is that the body of (nearly) every single one of its functions is also encrypted and contains a decryption stub at the beginning. This complicates analysis of the malware, as none of the functions' relevant code is visible in a disassembler. The function encryption is again simple – a checksum from the decryption stub is calculated used as the XOR key to the function's body.

To make things more fun, after the function's execution, its body will be encrypted again. The key will be different, however: as shown in the code snippet below, a few garbage instructions within the decryption stub are XORed with a random number (from RDTSC), thus effectively changing the checksum that's used as the key.

00401200	RDTSC
00401202	XOR DWORD PTR DS: [401109], EAX
00401208	XOR DWORD PTR DS: [40107C], EAX
0040120E	XOR DWORD PTR DS: [4010A2], EAX
00401214	CALL <esoamwis.checksum></esoamwis.checksum>
00401219	MOV DWORD PTR DS: [401051], EAX
0040121E	CALL <esoamwis.decrypt encrypt=""></esoamwis.decrypt>
00401223	NOP
00401224	NOP

This is the first part of VirLock's polymorphism – as it executes, its functions are effectively changing in memory as they decrypt and re-encrypt themselves. And the memory 'snapshot' modified this way contributes (more polymorphic levels to follow J) to the virus's uniqueness in each infected file.

The code that makes up Part 1 also contains another decryption function that's used to decrypt Part 2 and the embedded host file. This third type of decryption is only slightly more complex than the previous ones in that it uses ROR in addition to XOR. The decryption keys for the embedded file and for Part 2 are hard-coded.

To summarize, we have encryption at three levels:

- Part 1 of the code is decrypted by the XOR stub in the beginning
- Part 2 of the code is decrypted by a function within Part 1
- Nearly all functions within the virus code (both Part 1 and Part 2) have their bodies encrypted. They are decrypted as they execute and are re-encrypted afterwards

So how exactly is the code polymorphic? At one point in the malware's execution after Part 1 and Part 2 have been decrypted, it copies its whole body into a block of allocated memory. Remember: the functions that have executed before this in-memory copy was created have been re-encrypted with a different key. This copy will be used to infect the other files, with the following modifications for each one of them.

Working backwards through the individual layers, the copy is encrypted again. First, Part 2 and the host file being infected are encrypted using randomly generated keys. The encrypted host file is appended to the in-memory copy and the new encryption keys, memory addresses and offsets are written to the Part 1 code, so that it will be able to extract Part 2 and the original file when the new sample is run.

Then the modified Part 1 is encrypted with XOR with a randomly generated DWORD, which gets written to the XOR stub in the beginning.

Finally, the XOR stub builder is constructed randomly as described above and the XOR stub is overwritten with garbage bytes.

After all these steps, we end up with an encrypted copy of the virus in memory with the original file embedded. This is then written to the hard drive in place of the original file. If the original document was not an executable (.exe) Win32 PE file, the ".exe" extension will be appended to the filename after the original extension and the original file will be deleted. The newly created infected file will also have the icon of the original host.

## Conclusion

ESET's <u>LiveGrid</u>® telemetry shows that the number of victims of this new virus is relatively low and that for now the scale of this threat is nothing like that of <u>TorrentLocker</u> or other widespread ransomware. Nevertheless, looking at the transactions associated with the Bitcoin addresses used by the malware reveals that some victims of this fraud have already paid up. We will continue monitoring the evolution of this new ransomware strain.

What makes this ransomware stand out, however, is the fact that it is a functional polymorphic parasitic virus. Our analysis of the code has shown that the malware author has truly played around with this venerable means of writing computer virus code.

22 Dec 2014 - 01:55PM

Sign up to receive an email update whenever a new article is published in our <u>Ukraine Crisis – Digital Security Resource Center</u>

Newsletter

Discussion